

Delivering solutions that bring life-changing treatments to patients faster and create lasting value for all our stakeholders

2024 Annual Report

Fortrea.com

UNITED STATES SECURITIES AND EXCHANGE COMMISSION

Washington, D.C. 20549

		washington, D.C.	
		FORM 10-I	<u> </u>
Ma	rk One)		
X	ANNUAL REPORT PURSU ACT OF 1934	UANT TO SECTION 13 OR 15(d) OF THE SECURITIES EXCHANGE
		For the fiscal year ended Decem	ber 31, 2024
		OR	
	TRANSITION REPORT P EXCHANGE ACT OF 1934	URSUANT TO SECTION 13 OF	R 15(d) OF THE SECURITIES
	I	For the transition period from _	to
		Commission file number 00	1-04321
		Fortrea Holding (Exact name of registrant as specified	
	Delaware		92-2796441
	(State or other jurisc	liction of	(I.R.S. Employer
	incorporation or orga	anization)	Identification No.)
	8 Moore Drive, Durham,	North Carolina	27709
	(Address of Principal Exe	cutive Offices)	(Zip Code)
	R	(877) 495-0816 egistrant's telephone number, inclu	nding area code
Secu	rities registered pursuant to Se	ection 12(b) of the Act:	
	Title of each class	Trading Symbol(s)	Name of each exchange on which registered

Title of each class	Trading Symbol(s)	Name of each exchange on which registered
Common Stock, \$0.001 par value	FTRE	The Nasdaq Stock Market LLC

Securities registered pursuant to section 12(g) of the Act: None

Indicate by check mark if the registrant is a well-known seasoned issuer, as defined in Rule 405 of the Securities Act. Yes \square No \boxtimes

Indicate by check mark if the registrant is Act.Yes □ No ⊠	not required t	o file reports pursuant to Section 13 or S	Section 15(d) of the
Indicate by check mark whether the regist the Securities Exchange Act of 1934 durin was required to file such reports); and (2) No □	ng the preceding	ng 12 months (or for such shorter period	that the registrant
Indicate by check mark whether the regist submitted and posted pursuant to Rule 40: months (or for such shorter period that the	5 of Regulatio	n S-T (§232.405 of this chapter) during	the preceding 12
Indicate by check mark whether the regist a smaller reporting company, or an emerg "accelerated filer," "smaller reporting con Act. (Check one):	ing growth co	mpany. See the definitions of "large acco	elerated filer,"
Large accelerated filer	\boxtimes	Accelerated filer	
Non-accelerated filer		Smaller reporting company	
		Emerging growth company	
transition period for complying with any reconstruction 13(a) of the Exchange Act. □ Indicate by check mark whether the regist the effectiveness of its internal control over U.S.C. 7262(b)) by the registered public at If securities are registered pursuant to Securities.	rant has filed a er financial rep accounting firm	a report on and attestation to its manager porting under Section 404(b) of the Sarb in that prepared or issued its audit report.	ment's assessment of anes-Oxley Act (15
statements. Statements.	* *		
Indicate by check mark whether any of the incentive-based compensation received by period pursuant to §240.1D-1(b). □		1	•
Indicate by check mark whether the regist	rant is a shell	company (as defined in Rule 12b-2 of the	ne Act).Yes □ No ⊠
As of June 28, 2024, the last business day aggregate market value of common stock	_	* *	•
The number of shares of the registrant's c 2025 was 90.2 million.	ommon stock,	\$0.001 par value per share, outstanding	as of February 27,
DOCUME	ENTS INCOR	PORATED BY REFERENCE	
Portions of the registrant's definitive prox	y statement for	or its 2025 annual meeting of stockholde	rs, which is to be

filed within 120 days of the registrant's fiscal year ended December 31, 2024, are incorporated by reference into

Part III of this Annual Report on Form 10-K.

Table of Contents

			Page
		Cautionary Statement Concerning Forward-Looking Statements	4
Part I			6
	Item 1.	Business	6
	Item 1A.	Risk Factors	25
	Item 1B.	Unresolved Staff Comments	53
	Item 1C.	Cybersecurity	53
	Item 2.	Properties	55
	Item 3.	Legal Proceedings	55
	Item 4.	Mine Safety Disclosures	56
Part II			57
	Item 5.	Market for Registrant's Common Equity, Related Stockholder Matters and Issuer Purchases of Equity Securities	57
	Item 6.	[Reserved]	58
	Item 7.	Management's Discussion and Analysis of Financial Condition and Results of Operations	58
	Item 7A.	Quantitative and Qualitative Disclosures About Market Risk	72
	Item 8.	Financial Statements and Supplementary Data	74
	Item 9.	Changes in and Disagreements With Accountants on Accounting and Financial Disclosures	139
	Item 9A.	Controls and Procedures	139
	Item 9B.	Other Information	140
	Item 9C.	Disclosure Regarding Foreign Jurisdiction that Prevent Inspections	141
Part III			142
	Item 10.	Directors, Executive Officers and Corporate Governance	142
	Item 11.	Executive Compensation	142
	Item 12.	Security Ownership of Certain Beneficial Owner and Management and Related Stockholder Matters	142
	Item 13.	Certain Relationships and Related Transactions, and Director Independence	142
	Item 14.	Principal Accounting Fees and Services	142
Part IV			143
	Item 15.	Exhibits and Financial Statement Schedules	143
	Item 16.	Form 10-K Summary	147
Signatur	es		148

Cautionary Statement Concerning Forward-Looking Statements

This Form 10-K and other materials we have filed or will file with the Securities and Exchange Commission (the "SEC") include or will include forward-looking statements. Some of the forward-looking statements can be identified by the use of terms such as "believes," "expects," "may," "will," "should," "could," "seeks," "approximately," "intends," "plans," "estimates," "anticipates," or other comparable terms. These forward-looking statements include all matters that are not related to present facts or current conditions or that are not historical facts. They appear in a number of places throughout this Form 10-K and include statements regarding our intentions, beliefs, or current expectations concerning, among other things, our results of operations, financial condition, liquidity, prospects and growth strategies, and the industries in which we operate and include, without limitation, statements relating to our future performance.

Forward-looking statements are subject to known and unknown risks and uncertainties, many of which are beyond our control. We caution you that forward-looking statements are not guarantees of future performance and that our actual results of operations, financial condition and liquidity, and industry development may differ materially from those made in or suggested by the forward-looking statements contained in this Form 10-K. In addition, even if our results of operations, financial condition and liquidity, and industry development are consistent with the forward-looking statements contained in this Form 10-K, those results or developments may not be indicative of results or developments in subsequent periods. A number of important factors could cause actual results to differ materially from those contained in or implied by the forward-looking statements, including the risks and uncertainties discussed in Part I, Item 1A. "Risk Factors" of this document. Factors that could cause actual results to differ from those reflected in forward-looking statements relating to our operations and business include, among other things: the impacts of becoming and our limited operating history as an independent public company; our ability to maintain financial reporting and other financial and accounting information following the Spin due to the end of the relevant transition agreements, as well as IT, accounting, finance, legal, human resources, and other services critical to our businesses; our dependence on third parties generally to provide services critical to our businesses; the risk that establishment of our accounting, enterprise resource planning, and other management systems post the transition period could cost more or take longer than anticipated; the impact of building our brand and increasing our value; our ability to successfully implement our business strategies and execute our long-term value creation strategy; risks and expenses associated with our international operations and currency fluctuations; our customer or therapeutic area concentrations; any deterioration in the macroeconomic environment, which could lead to defaults or cancellations by our customers; the risk that our backlog and net new business may not grow to the extent we anticipate over the time period we anticipate, that such measures may not be indicative of our future revenues and that we might not realize all of the anticipated future revenue reflected in our backlog; our ability to generate sufficient net new business awards, or the risk that net new business awards are delayed, terminated, reduced in scope, or fail to go to contract; the risk that we may underprice our contracts, overrun our cost estimates, or fail to receive approval for, or experience delays in documentation of change orders; our ability to complete divestiture of Endpoint Clinical and Fortrea Patient access businesses on time or at all and our ability to realize the full purchase price and benefits of the transaction; and other factors described from time to time in documents that we file with the SEC.

All forward-looking statements are made only as of the date of this Form 10-K and we do not undertake any obligation, other than as may be required by law, to update or revise any forward-looking statements to reflect future events or developments. Comparisons of results for current and any prior periods are not intended to express any future trends, or indications of future performance, unless expressed as such, and should only be viewed as historical

data. For a further discussion of the risks relating to our business, see the Part I, Item 1A. "Risk Factors" of the	iis
document.	

PART I

ITEM 1. BUSINESS

Overview

Fortrea Holdings Inc. is a leading global contract research organization ("CRO"), providing biopharmaceutical product and medical device development solutions to pharmaceutical, biotechnology and medical device customers. We provide phase I through IV clinical trial management, clinical pharmacology, and consulting services for our customers. For more than 30 years, we have supported our global pharmaceutical, biotechnology, and medical device customers across more than 20 therapeutic areas, providing agile delivery models that include Full Service, Functional Service Provider ("FSP"), and Hybrid structures. We believe we are well positioned to leverage our global scale, scientific and therapeutic expertise, access to clinical data-driven insights, industry network, and decades of experience to bring customers distinctive, expert solutions.

Our team of approximately 15,500 employees provides services in approximately 100 countries. Our solutions streamline the biopharmaceutical product and medical device development process.

Fortrea combines decades of domain expertise with the nimbleness required to meet market demand for flexible engagements with large and small customers, delivering solutions that bring life-changing treatments to patients faster and creating value for all stakeholders. Our expertise in the biopharmaceutical product and medical device development process has enabled us to design service offerings to better meet the needs of customers. We manage our business in one reporting segment — Clinical Services.

Fortrea Holdings Inc. was formed through a spin-off of the CRO business, which we refer to as the "Spin" or the "Separation," from Labcorp Holdings Inc., which we refer to herein as "Labcorp" or "Former Parent". All references in this Form 10-K to "Fortrea", "the Company", "we", "our" or "us" refer to Fortrea Holdings Inc., a Delaware corporation, and its subsidiaries, unless otherwise indicated by the context. On June 29, 2023, which we refer to as the "Separation Date," Fortrea and Labcorp entered into a Separation and Distribution Agreement (the "Separation and Distribution Agreement"). Pursuant to the Separation and Distribution Agreement, Labcorp agreed to spin-off its CRO business into Fortrea, a standalone, publicly traded company. References in this Annual Report on Form 10-K to "our consolidated and combined financial statements," "our combined financial statements" and similar expressions refer to the combined financial statements of Fortrea and Labcorp due to the fact that as of certain dates and during certain periods presented in the financial statements, Fortrea was still a wholly-owned subsidiary of, and operated under those businesses of, Labcorp.

On March 9, 2024, the Company, together with its wholly-owned subsidiary, Fortrea Inc., entered into an Asset Purchase Agreement (the "Purchase Agreement") with Endeavor Buyer LLC, an affiliate of Arsenal Capital Partners, to sell the operations of Fortrea Patient Access Inc. and its subsidiaries and Endpoint Clinical, Inc. and its subsidiaries; which are all collectively referred to as the Enabling Services Segment. The transaction closed during the second quarter of 2024. Refer to Note 3, "Discontinued Operations" to the audited consolidated and combined financial statements in Part II, Item 8 of this Annual Report on Form 10-K for further discussion.

Our Business

- Clinical Pharmacology. We are a recognized leader in clinical pharmacology, known for first-in-human and exploratory clinical pharmacology studies as well as biopharma label support studies. We offer an integrated clinical pharmacology solution that delivers precision, quality and safety. Our solutions include our clinical pharmacology units and external partnerships, project management, study design and monitoring, bioanalytics and biomarkers, pharmacokinetics ("PK"), modeling and simulation, and biometrics. Fortrea's clinical research units ("CRUs") are located in Leeds, U.K. offering 100 bed capacity; Dallas, Texas with 100 bed capacity; Daytona, Florida with 88 bed capacity; and Madison, Wisconsin with 88 bed capacity. Our offerings include deep expertise in areas such as radiolabeled absorption, metabolism and excretion studies, as well as studies involving normal healthy volunteer and patient populations. All Fortrea CRUs have current good manufacturing practice ("cGMP") pharmacies within them, enabling onsite manufacture of sterile and non-sterile drug product. A global bedside data capture system has been implemented across all CRUs.
- Clinical Development. We are a leading full-service provider of phase I through IV clinical and real-world evidence ("RWE") studies with a flexible approach to serving our customers. Clinical Development is Fortrea's largest offering in terms of annual revenue contribution and has been for the last five years. Services include, but are not limited to, regulatory affairs, protocol design, operational planning, study and site start-up, patient recruitment, project management, comprehensive site and medical monitoring, data management and biostatistics, pharmacovigilance, medical writing, and mobile clinical services. Our service offerings are supported by technological innovations such as digital and decentralized clinical trial capabilities. We focus on rapidly expanding research areas such as oncology, central nervous system and neurodegenerative, metabolic disorders including MASH (metabolic dysfunction-associated steatohepatitis), immunology and inflammation (including autoimmune diseases and rheumatology), rare diseases, and cell and gene therapies. Additionally, we have deep scientific expertise in a broad spectrum of therapeutic areas and diseases, such as cardiovascular disease, nephrology (renal), infectious diseases, dermatology, ophthalmology, respiratory, and women's health, among others. Over the previous five years, we have conducted more than 5,925 phase I through IV clinical trial projects involving more than 1,000,000 subjects. Clinical Development is enhanced by our pharmacology learnings, which we apply to future clinical programs. We also have a medical device and diagnostics offering, which has conducted more than 500 studies in the previous five years. We believe Fortrea is poised to capture additional market share in the large and expanding development market.

We offer our customers a tailored approach to clinical trial solutions through the use of three delivery models: Full Service, Functional Service Provider, and Hybrid.

- <u>Full Service</u>. Integrates multiple disciplines from our service offerings to comprehensively support our customers in their development programs across key geographies. Our service offering integrates protocol design and operational planning, site start-up and patient recruitment, project and program management, comprehensive site and medical monitoring, centralized monitoring and medical data review, clinical and biometrics services, medical writing, and mobile clinical services. Our project-centric approach utilizes dynamic team resourcing with agile role-based structures. This approach allows for more adaptability to trial types with customer-tailored designs.
- <u>Functional Service Provider</u>. Offers customers experienced personnel to perform targeted activities throughout their development programs. This approach reduces our customers' need to recruit and train dedicated internal resources which saves on cost and time and enables flexibility. Our service

offering delivers comprehensive, strategic solutions designed to adapt to the level of customer control and infrastructure. Our FSP team can provide dedicated offerings in clinical operations, clinical data management, biostatistics, statistical programming, pharmacovigilance, mobile clinical services, and medical writing, among other customized solutions.

- <u>Hybrid</u>. Provides the project-centric approach of a Full Service model while integrating FSP models to varying degrees on large portfolios with therapeutic similarities, to drive efficiencies and enhance sponsor control for clinical development. Our ability to tailor our services to customer needs demonstrates the agility we can offer customers across the industry value chain. Fortrea offers this flexibility at a global scale, and we are positioned as a partner of choice for customers that require a tailored approach.
- Consulting Services. We provide comprehensive consulting services from product development and
 regulatory strategy to market access and health economics and outcomes research ("HEOR"), including
 RWE services. Our teams provide expertise, innovation and support for all product development stages
 (nonclinical and clinical phases I-IV), for small and large molecules, cell and gene therapies and
 biosimilars, across multiple therapeutic areas, including rare diseases to help customers define the most
 appropriate stakeholder strategy, evidence generation, and development pathway to optimize productivity,
 value and outcomes for life science innovation.

Market Opportunity

CROs provide services to customers to assist in phase I through phase IV clinical trials and commercialization to accelerate the development of and access to safe, effective medical therapies and devices. Developing new biopharmaceutical products and medical devices for the treatment of human disease is a complex, costly, and lengthy process. Prior to commercialization, a biopharmaceutical product or medical device must undergo extensive preclinical and clinical testing as well as regulatory review to demonstrate an acceptable benefit-risk profile by regulatory authorities. As a result, bringing a new biopharmaceutical product or medical device to market can take up to 12 years¹ and costs \$2.3 billion or more on average.²

The biopharmaceutical product development process consists of three stages: preclinical, clinical, and commercialization. The preclinical process is the stage of research that begins prior to clinical studies and collects data on the feasibility, efficacy, and safety of drugs through experiments outside of the human body. The clinical stage is the most time-consuming and expensive part of the drug development process. During this stage, the product candidate undergoes a series of tests in humans. In phase I, small groups of study volunteers are exposed to ascending doses of the experimental product in order to assess safety and to determine the distribution of the drug and maximally tolerated dose. Preliminary assessment of the relationships between dosage, safety, and effectiveness follow in phase II before expanding to larger trials, phase III, to formally test effectiveness and safety in the target population. Phase IV, or post-approval trials, involves monitoring or verifying the risks and benefits of a drug product that has been approved and on the market.

The clinical development market is a large, attractive and growing market. Clinical development spend by the pharmaceutical and biotechnology industry was estimated to be \$100 billion in 2024³. Of this, we estimate the current addressable market for Fortrea to be \$35 billion. Over the next several years, pharmaceutical and biotechnology companies are projected to increase R&D investment, grow their pipelines, and outsource more programs to CROs. We believe these underlying market trends represent a significant opportunity for us.

¹ McKinsey and Company, Fast to first-in-human | Getting new medicines to patients more quickly February 2023

 $^{^2\} Deloitte, Unleash\ AI's\ potential\ |\ Measuring\ the\ return\ from\ pharmaceutical\ innovation-14th\ edition,\ April\ 2024$

³ Industry Standard Research's May 2023 report on CRO Market Size and Growth Projections and 2024 Pharma R&D Spend. Evaluate Ltd.

In addition to the growth in R&D expenditures, an increase in outsourcing has also supported the growth of the CRO sector. Global pharmaceutical and biotechnology companies continue to outsource a significant amount of the biopharmaceutical product development process as they seek therapeutic diversity for their pipelines, target diverse global populations, and require deep scientific research. We believe there are three key trends affecting our end markets and believe that such trends will continue creating an increased demand for our services:

- Increasing Pharmaceutical and Biotechnology R&D Spend. Growing R&D investment will help propel the CRO market as new indications are discovered, resulting in a greater demand for clinical trials. Over the past decade, we have seen the biopharma industry leverage science, technology, and AI to advance the level of understanding of the pathogenesis of human disease, and to identify new therapeutic targets and treatments. R&D spend of large biopharmaceutical companies is forecast to grow at approximately 3% CAGR over the period 2024-2027. In 2024, biotechnology funding rebounded from the relative downturn in 2022-23 that followed historically high funding levels stemming from the COVID pandemic. Over the medium to longer term we expect the biotechnology funding environment to be strong.
- Expanding Scope of Capabilities. CROs have successfully expanded the scope of services they are able to offer pharmaceutical, biotechnology, and medical device companies, increasing the addressable market that they serve. Examples include the expansion of decentralized trial ("DCT") services, global logistics, and management of highly complex biologics and cell and gene therapy trials. The need for biopharmaceutical companies to expand the commercial potential of their products internationally has been a catalyst for the increasingly global nature of clinical trials. CROs that can capitalize on extensive datasets to inform decisions and increase efficiency in executing international clinical trials have benefited from these changing dynamics. As customers continue to reprioritize their R&D pipelines with biologics and advanced therapies, such as cell and gene therapies, additional complex clinical trial capabilities will also be required from CROs. We are built to handle the increased complexity and global demand that underpin these industry tailwinds.
- <u>Elevated Outsourcing Levels</u>. As large biopharmaceutical companies seek to reduce the cost and time to develop biopharmaceutical products, and periodically reprioritize their pipeline investments, they have increasingly relied on CROs for services to preserve flexibility and reduce costs associated with clinical trials and improve time to market. While some companies anticipate a reduction in Full Service in the nearterm, they expect increased use of Functional Service Provider models, which is sometimes referred to as insourcing. Both Full Service and Functional Service Provider delivery models create demand for CROs, and we believe Fortrea is well positioned as we offer flexible delivery models to the industry. According to multiple industry investment sources, the CRO market is expected to grow more slowly in the short term, and return to a higher growth rate in the longer term.

Despite the large, attractive and growing market that Fortrea operates in, our business is subject to a number of risks inherent to our industry, including our customers' ability to access sufficient funding to run clinical trials, our ability to generate net new business awards or our new business awards being delayed, terminated, reduced in scope, or failing to go to contract, and our ability to contract with suitable investigators and recruit and enroll patients for clinical trials, among others. Any number of these factors could impact our business, and there is no guarantee that our historical performance will be predictive of our future operational and financial performance. For a description of the challenges we face and the risks and limitations that could harm our prospects, see Part I, Item 1A. "Risk Factors" included elsewhere in this Annual Report on Form 10-K.

Competitive Strengths

We believe we are strategically positioned to serve the pharmaceutical, biotechnology, and medical device industries. Our credibility and reputation in the market is a direct result of our multi-decade track record of operational execution and effective flexible solutions. Our competitive strengths include:

Extensive History as a Market Leader Across Clinical Development

We have more than 30 years of experience providing clinical development services to the pharmaceutical, biotechnology, and medical device industries. We have an extensive history as a leading organization with a differentiated service offering. We believe that our commitment to continuous service and technology innovations combined with Fortrea's tailored approach to serve both biotechnology and large biopharmaceutical companies and experience across more than 20 therapeutic areas enables us to continue to differentiate ourselves from peers in the CRO industry.

Large and Diversified Customer Base

We have a balanced and diverse customer mix serving large, small and emerging pharmaceutical, biotechnology, and medical device organizations. As of the fiscal year ended 2024, two customers accounted for approximately 14.3% and 10.5% of our revenue. In 2024, 56% of our revenue came from leading pharmaceutical customers. We seek to be the partner of choice for leading pharmaceutical companies as well as innovative biotechnology companies. We believe our broad customer base positions us at the forefront of innovation in healthcare and allows us to help our customers efficiently bring the best therapeutic solutions to patients.

Global and Stable Customer Relationships

Our scale and expertise are key competitive advantages that make us a multi-dimensional partner for our customers. Our top 20 customers have consistently represented approximately 64% of total revenue for 2024, 61% for 2023, and 55% for 2022. Additionally, most of our customers use us for more than one service. On average, our customers leverage three or more of our services. We believe that our global capabilities and scientific expertise are considered a differentiator by our top customers. With a portfolio of projects that extend over multiple years, our longer-term contract durations give us confidence and visibility into our future revenues.

Access to Actionable Clinical Data and Insights

Access to data is foundational to any CRO and we believe our arrangements with strategic data partners provide a higher quality of insights to our customers. We continue to prioritize actionable data as we further scale our data repositories. We believe that we have the opportunity to optimize the clinical development process through identification of high performing investigator sites, accelerating recruitment and improving retention of patients in studies. Further, in 2024 we launched a leading integrated solution to increase participation in clinical trials from historically underrepresented populations.

Expertise Across Therapeutic Areas

We believe that our focus and expertise across rapidly growing scientific areas provide us with advantages over our competitors. Fortrea's expertise spans oncology, CNS and neurodegenerative disease, cardiovascular, renal, MASH, rare disease, cell and gene therapy, and many more. These scientific areas represent the majority of the life sciences industry's drug development pipelines.

Oncology makes up a large portion of our business and continues to grow. Over the previous five years, we have completed over 1,200 oncology clinical trials involving approximately 250,000 patients and more than 30,000

investigator sites. In 2024, 47% of our full service therapeutic-based revenue related to oncology studies. In addition to Fortrea's success in oncology, we plan to leverage our capabilities in science, innovation, and technology to successfully capture additional market share across high-growth therapeutic areas, such as CNS and neurodegenerative disease, cell and gene therapy, cardiovascular, renal, MASH, rare disease, and more.

Growth Strategy

Our growth strategy builds on Fortrea's strong foundation and aligns with our customers' priorities. Fortrea's strategy includes the following elements:

Lead with Scientific and Therapeutic Expertise, Expand in Existing and Novel Therapeutic Areas

We believe our therapeutic expertise across phase I through phase IV of drug development is critical to early engagement with customers and to optimizing the design and management of clinical trials. Our expertise helps us deliver enhanced value to customers through a reduction in the cost and time to bring drugs and devices to market. We have significant expertise in several rapidly growing scientific areas including oncology, CNS and neurodegenerative disease, cardiovascular, renal, MASH, rare disease, cell and gene therapy, and several emerging therapeutic areas. The oncology market remains an area of unmet medical need that receives significant investment in R&D. As part of our mission to drive value for customers, we will continue to try to capitalize on the expansion of opportunities in these important, growing therapeutic areas. While Fortrea has significant expertise and experience in these scientific areas, we believe that there is ample opportunity for future growth.

Support Sites to Solve the "Last Mile" Problems of Patient Recruitment and Trial Starts

Fortrea establishes high-value site relationships to support scientific engagement and reduce the time and cost for our customers to develop products. The third-party clinical sites we work with include healthcare systems, dedicated research networks, large group practices, consortiums, and governmental coordinating bodies that represent multiple research partners around the globe. Our Global Site Advisory Board now includes more than 440 unique sites and includes representatives from customers. In 2024, we established the China Chapter of the Board and created therapeutically focused site networks, starting with the Early Phase Oncology Network. We leverage data-driven approaches to target sites that align with our customers' protocols, with a focus on accelerating patient recruitment, efficiently executing trials with high quality, and enhancing the site experience. We work with key sites to plan, design and win new studies through therapeutic guidance and patient engagement strategies.

As noted below, Fortrea is leading a collaboration with top technology innovators in our industry to deliver integrated patient and site centric solutions that streamline the clinical trial experience.

Fortrea offers a range of site augmentation services to support sites with selecting trials, identifying and enrolling patients, conducting and closing out of studies. These services include administrative and clinical support, tools, data and analysis to enable sites to be more productive and help to overcome challenges with disparate technologies, complex protocols and their resource constraints.

We are committed to increasing the representation of patient populations within clinical trials, and we developed a holistic strategy focused on partnering with customers, sites, investigators, and communities to address this commitment. Through these collaborations and by utilizing innovative solutions to support the diversity plans expected by global regulatory authorities, we will further strengthen our reputation as a strategic partner of choice.

Pursue "Ideal Scale" to Support the Research Requirements of Our Customers

The landscape for clinical trials is evolving, both with changes to global business practices, and the commercialization strategies of our clients. While the number of novel therapies is increasing, the willingness of markets to approve, pay for and distribute therapies is changing. At the same time, geopolitical events and uncertainties have impacted the locations where clinical trials can be conducted. In certain countries the need for inclusion of underrepresented minorities and other related goals has become paramount.

Fortrea has the scale and expertise to advise, design and deliver our customers' programs, projects and programs globally. We are able to conduct trials in over 100 countries including all of the major pharmaceutical and biotechnology markets. Fortrea's approximately 15,500 employees are strategically balanced throughout the world, with employee breakdown by region of: 28% in the Americas, 28% in EMEA, and 44% in Asia-Pacific. Fortrea has invested in building centralized capability hubs for efficient processing of trial activities, supporting site and customer-facing teams. We will continue to strategically invest in markets to meet the needs of our customers and the demands of the global clinical trial landscape.

We believe our size also offers advantages in more efficient decision making and increased accessibility to key leaders.

Align with Innovators Through Selective Investment in Technology, Data and Application of Artificial Intelligence (AI) for Speed and Simplification

The last decade has seen an explosion in technology supporting clinical research, creating a crowded digital and technology landscape, as well as an increase in both access to and analysis of relevant data. For example, there is wider availability of electronic medical record data; the proliferation of digital health and trial solutions with remote consent, electronic Clinical Outcomes Assessments, electronic Patient Reported Outcomes, connected devices, and telemedicine; the use of natural language processing; use of artificial intelligence ("AI"), machine learning ("ML") and robotic process automation ("RPA"); and the integration of genetic, pathology and other data into key decision processes.

Fortrea leverages its in-house data, data from strategic data partners and a broad range of additional third-party data sets, using proprietary tools, intelligence and analytics expertise to develop insights that inform protocol design, study feasibility, identification of diverse sites and patients, and accelerate trials. We continue to explore new data sources that enrich our geographic, therapeutic and site data sets.

Fortrea has strategic relationships with a number of top technology vendors in the industry, including Advarra, Cognizant, Medidata and Veeva among others. Through partnerships with leading players, Fortrea aims to bring together best-in-class technologies and leverage Fortrea's process expertise to deliver integrated patient and site centric solutions that streamline the clinical trial experience, and to enable Fortrea's digital transformation to drive agility and efficiency.

Over the last five years, we have significantly invested in our platform to advance all facets of our clinical development services, key technologies, and data utilization to better serve our customers. These investments include AI, ML and RPA, data visualization, a full suite of biometric services and clinical data management globally across all phases and delivery models, and digital health and DCT capabilities, among others. In 2024, we continued to develop and deploy AI and ML technologies that drive speed, agility, quality and enhanced patient safety in clinical research. Our approach is compliant with "Ethical Artificial Intelligence," which refers to AI systems designed and deployed in alignment with principles such as fairness, transparency, accountability, privacy and respect for human rights. We strive to ensure our AI systems operate responsibly, balancing innovation with societal

values while minimizing harm and bias. We plan to continue to invest in our capabilities, our ability to generate insights through data and analytics, reduce cost, and increase the speed and efficiency of clinical trial execution to enhance the quality of our offerings for our customers.

Become the Partner of Choice for Pharmaceutical, Biotechnology and Medical Device Companies

Fortrea partners with pharmaceutical, biotechnology and medical device companies of all sizes, from small/emerging, mid-size, and large. Our customers are looking for flexible and agile solutions to support their strategies, competencies and geographic priorities. We tailor solutions for each customer, and aim to develop long-term, trusted relationships that create value for both parties. Early sharing of development and pipeline goals, protocols and issues by all parties combined with strong relationship and program management increase efficiency and promote the adoption of innovative delivery models.

Fortrea supports many small and mid-size customers through contributing scientific, therapeutic, regulatory and operational expertise and insights to help shape their clinical development strategy and protocol design to achieve their goals. We provide expert full-service teams, data-driven site selection and patient-centric recruitment approaches to deliver their studies with agility and flexibility, underpinned by quality. We support customers from early to late phase, both locally with country-level regulatory and operational capabilities, and regionally/globally as they seek to broaden their strategy to key global markets. We will continue to expand our small and mid-size customer base and to build long-tenured partnerships with these customers, enhancing our offerings to meet their needs.

Fortrea also supports leading large pharmaceutical customers as a preferred provider for services across our range of offerings, including Clinical Pharmacology, Phase I-IV Full Service, Consulting Services, Clinical/Biometrics/Safety FSP, and Hybrid models that combine Full Service and FSP. Customers are seeking to drive acceleration of their pipelines, deliver superior performance, and achieve significant cost reductions in R&D. They look to Fortrea for a partnership rooted in trust and transparency, cultural alignment, access to innovative approaches, highly flexible offerings to meet their evolving needs and those of the changing drug development landscape, and solutions that are adapted to their custom approach. We will continue to provide high levels of service and to expand existing partnerships, as well as to add new partnerships where there is a strong strategic alignment.

Create an Inclusive Culture for Careers with Meaning as a Competitive Advantage

Fortrea's employees are motivated by our purpose of delivering solutions that bring life-changing medicines to patients faster, and we are committed to making Fortrea an engaging place where talented professionals can grow and advance their careers.

Since our spin-off, Fortrea has collected input from employees and other stakeholders to develop and activate a culture to support our strategy. Our FOUR cultural beliefs underpinning how we care and deliver are:

- Forward Together I partner with my customers to understand their needs and achieve results together
- Own It I hold myself accountable and work across perceived boundaries to find solutions and deliver
- Uphold Integrity I do the right things in the right way, with the safety of patients and research volunteers always coming first
- Respect People I am inclusive, seek feedback and create positive experiences for all

In addition, we will continue our investments with global early talent development academies; career paths; a broad range of learning and development opportunities; our Responsible People Practices Advisory Committee to operationalize people initiatives throughout the organization; and Employee Resource Groups ("ERG"). These initiatives will be supported by investments in process and technology that benefit both our workforce and our customers.

Build on Strengths in Clinical Pharmacology

We are a market leader in clinical pharmacology studies, including highly specialized human absorption, metabolism, and excretion ("AME") studies. We have integrated technology and artificial intelligence successfully within our clinic scheduling process to optimize the utilization of bedspace and have implemented bedside data capture technology to improve the speed and accuracy of data collection. We are also focused on optimizing delivery in more complex hybrid study designs that include both healthy volunteers and patients through the utilization of our own clinics in combination with a global site network, to expand our service offerings into phase 1B studies in patients and serve as investigator sites for phase 2 studies and vaccine studies.

Competition

Our operations in the drug development services industry involve high levels of competition, consisting of hundreds of small, limited-scope service providers, and a smaller number of large full-service drug development companies. While the industry has seen an increasing level of consolidation over the past several years, primarily driven by the larger full-service providers, it remains highly fragmented.

Our main competition consists of these small and large CROs, as well as in-house departments of pharmaceutical, biotechnology, and medical device companies and, to a lesser extent, select universities and teaching hospitals and site management organizations.

We believe our success with customers has been rooted in transparent partnerships that offer agile solutions and support speed to market. We believe we are positioned to be more flexible and customer-focused than our larger competition while offering the global scale that our smaller competition lacks.

Customer Service and Marketing

Fortrea's global sales and operations teams provide dedicated customer support across pharmaceutical, biotechnology, and medical device customers, with active involvement from our senior leaders. We have a highly focused, experienced, and trained team of professional business development, account management, and support staff working on securing, servicing, and expanding business from both new and existing customers. This team leverages the relevant subject matter experts from across Fortrea to develop innovative solutions to our customers' needs.

We aspire to provide world class customer relationship management through the collaboration of scientific, operational, and technical staff with our business development, customer facing project personnel, and senior leadership teams. From the first touchpoint with a potential customer, we engage our therapeutic, scientific, and project personnel to build an understanding of the customer's unique needs and culture. They remain embedded through the development of the opportunity and throughout the life of the project, program or partnership. This strategy allows us to consult collaboratively with our customers throughout the lifecycle of our engagement.

As part of our ongoing commitment to customer service quality, Fortrea has instituted regular check-ins by senior leaders with customers in addition to our ongoing program of customer feedback surveys.

Our marketing efforts support the activities of our business development and customer facing staff. Our global marketing initiatives include integrated, digitally enabled, omni-channel campaigns and communication programs designed to help customers research our services, understand our differentiation, learn more about our capabilities and provide avenues to make it easier to engage with Fortrea. Beyond our customers, marketing initiatives engage a wide range of stakeholders including investigator sites, patients, healthy volunteers, and thought leaders. We provide our perspective on current industry challenges and developments to create an ongoing dialogue with our current and prospective customers and collaborators and to promote our scientific expertise, differentiated service offerings, quality, and technology.

Human Capital

Mission and Culture

We take pride in bringing together a diverse and experienced global workforce that enables advances in medicine that improve lives. Our team of approximately 15,500 employees conducts operations in about 100 countries and stands behind our vision of powering customers to achieve their aspirations with innovation that combines the best people, science and technology.

Workforce Demographics

Our success is rooted in our sustained ability to attract, develop, and retain a highly specialized and skilled global workforce. Employees are globally dispersed, with 28% in the Americas, 28% in EMEA, and 44% in Asia-Pacific. Of our global workforce, 96% of our employees are full time, and 4% are part time.

Responsible People Practices

Fortrea thrives on an inclusive culture of excellence and is a company dedicated to the idea that people at all levels of our organization should be supported to contribute at the highest levels each day. Respecting people and upholding integrity go beyond our cultural belief system; they are woven into our DNA. We believe in cultivating a workplace where all employees can thrive.

Our focus on responsible people practices is core and fundamental to our purpose and strategy. With our code of conduct forming the foundation of who we are and how we work together, our company ethos is to promote the voice of all our employees. All employees are responsible for upholding our Code of Conduct, which forms the foundation of our personnel and ethics policies and practices.

Building on our CEO's signing of the CEO Action Pledge, we continue to collaborate with the broader business community to drive meaningful change in advancing responsible people practices in the workplace. Over the past year, we have strengthened our commitment by implementing initiatives that foster open dialogue and promote opportunity across all levels of our organization. Our global ERGs are important levers in driving our culture of inclusion and belonging. Open to all employees, they represent our diverse population and are led by employee volunteers to foster connections, encourage belonging, support career development, and champion employee voices.

Workforce Diversity Profile:

Our diversity profile as of December 31, 2024:

In the United States, approximately 60% of our employees identify as white and approximately 40% identify as a minority, including 13% who identify as Black or African American. Approximately 69% of our employees globally identify as female and approximately 60% of employees worldwide at management levels identify as female.

Fortrea intentionally crafted a strategic framework that focuses on our people (internally) and the patients our customers serve and other partners (externally). Our broad global footprint enables us to leverage broad and deep experience and ideas, and this is reflected in our global representation across our management and leadership. Our people strategy is designed to grow and further evolve in alignment with the changing dynamics of the global workforce.

Employee Listening and Engagement

Since becoming an independent company, Fortrea has prioritized connecting with employees through initiatives like the Forward with Fortrea Interactive Employee Discussion Series. Following these discussions, we conducted our first annual global engagement survey, which set the foundation for our commitment to listening and acting on employee feedback. In 2024, we built on this commitment by fielding both a pulse survey and repeating our annual engagement survey, achieving a strong response rate in both instances. The results demonstrate sustained alignment with industry benchmarks and highlight our ongoing progress in fostering a collaborative and inclusive culture.

Learning and Development

Fortrea cultivates a culture of learning and development to empower employees' professional and personal growth throughout their career journey. Our learning strategy encompasses a focus on expanding employee knowledge, skills and capabilities to underpin the importance of supporting business growth. We work to optimize our offerings through implementing innovative solutions that leverage technology and industry best practices. This approach allows Fortrea to be responsive to our employees' learning needs by partnering with leaders across the business with the objective that all performance solutions have measurable benefits and value.

Fortrea provides dedicated development programs along the employee career journey. This includes onboarding programs for new hires, functional and therapeutic training, soft skills and leadership programs and rotations, talent management, cross cultural training and required regulatory and compliance training.

Fortrea provides a mix of learning options, including interactive online courses, workshops, mentoring programs, scenario based and on the job training. This allows us to cater to diverse learning styles and be more flexible in our delivery methods. We leverage the latest technology to find innovative ways to enhance the accessibility and effectiveness of our learning programs. We seek feedback from our employees to ensure our methods are creating a supportive environment focused on their development needs.

In 2023, we launched the following skills development programs: Level-Up Learning, Fundamentals for Fortrea Leaders, and Fortrea Mentoring Program.

Level-Up Learning is a dynamic and comprehensive program designed to equip individuals with knowledge, tools and expertise to successfully thrive in their professional lives. This program focuses on leadership and soft skills. Key features of this program include real world applications, expert guidance, interactive workshops, and flexible delivery. This program consists of approximately 20 different leadership and soft skill topics. Across those topics more than 4,000 trainings were completed. To create a powerful blend of customized and diverse learning opportunities, we partnered with LinkedIn Learning to include not only leadership and soft skill training but also technical and industry specific topics to fill skill gaps and support career goals.

Fundamentals for Fortrea Leaders is an internal program designed for both new, experienced and rising line managers to equip managers with the skills, knowledge, and tools needed to effectively lead teams, drive performance, and achieve organizational goals. This program focuses on enhancing leadership capabilities, fostering emotional intelligence, and cultivating a results-oriented mindset to empower managers to excel in their pivotal roles. In 2024, 118 employees completed this leadership program.

Fortrea Mentoring Program fosters meaningful, one-on-one relationships that promote learning, knowledge sharing, and skill enhancement in a structured and supportive environment. This program connects experienced professionals with individuals seeking guidance, support and inspiration for their professional growth.

The mentoring program supports our commitment to making the organization an exceptional place to build great careers. The goal of the program is to increase engagement, create a culture of mentorship throughout our organization, and deepen relationships.

We ensure our learning solutions and development programs are deployed and evaluated using technology, tools, and strategies that promote a user-friendly learning culture that is compliant with the expectations of regulatory authorities and our customers.

Talent Acquisition

Our success is anchored in our ability to attract, develop, and retain a highly specialized global workforce. We work to manage labor costs effectively while fostering an environment where employees thrive and add lasting value. We prioritize skills development, career transitions, and talent retention with a strong commitment to inclusion and learning opportunities. Recognizing the need for external talent, we market our people and brand across the globe and ensure that we are visible to top talent in every region.

Our Talent Acquisition team provides us with a competitive edge through its diverse and global presence, utilizing a blend of innovative and traditional recruitment strategies. Candidates are meticulously screened and evaluated based on job-specific criteria, and we continuously enhance our candidate experience. We are building strong relationships with universities and professional networks, ensuring that Fortrea is fueled with best-in-class experience and the next generation of talent.

By actively engaging with communities around the world, we ensure that we provide opportunities to the diverse populations we serve.

Global Benefits, Compensation, and Rewards

Our compensation philosophy is rooted in fairness and transparency and is tied to performance. Our mix of base and variable pay, long-term incentives and special recognition rewards is compelling and designed to not only attract the best but also engage and reward those who contribute significantly to our mission. Our objectives are clear: to incentivize high performance, foster long-term commitment to our vision, and align our employees' success with our corporate ambition.

As a life sciences organization, we recognize that interconnected factors can contribute to a healthy environment. Our comprehensive benefits package is designed to fuel our ambition and address all facets of employee well-being. We offer premium health coverage, retirement solutions, wellness initiatives, a progressive paid time off policy, flexible work arrangements, and continuous learning and development opportunities. At the start of our journey as Fortrea, we held virtual focus groups with numerous Fortrea employees. During that time of questioning and listening, we learned a lot about what matters to our employees, and we strive to offer benefit choices that reflect what is most important to them.

Health and Safety

The health and safety of our employees is of primary importance. As such, we have established numerous employee health and safety protocols, including engineering and administrative controls, policies, procedures, processes and training to minimize the potential for, and the severity of, work-related injuries and illnesses.

Intellectual Property

In the course of conducting our business, we have developed, and continue to develop and use, proprietary software, systems, processes, databases and other intellectual property. We seek to protect our proprietary and confidential information and trade secrets through confidentiality agreements with employees, customers, and other third parties, as well as through administrative and technical safeguards. We rely on patent, copyright, and trademark laws, as may be appropriate and applicable, to protect our other intellectual property rights. For example, we have applied for and/or obtained and maintain registration in the U.S. and other countries for numerous trademarks, including Fortrea. We also enter into agreements with third parties for the license and use of their intellectual property. We believe, however, that no single patent, technology, trademark, license, or other intellectual property asset is material to the business as a whole.

Indemnification and Insurance

Our business exposes us to potential liability including, but not limited to, potential liability for (i) breach of contract or negligence claims by our customers, (ii) non-compliance with applicable laws and regulations and (iii) third-party claims in connection with our performance of drug development services (for example, patient claims for personal injury). In certain circumstances, we may also be liable for the acts or omissions of others, such as suppliers of goods or services.

We attempt to manage our potential liability to third parties through contractual protection (such as indemnification and limitation of liability provisions) in our contracts with customers and others, and through insurance. The contractual indemnification provisions vary in scope and generally do not protect us against all potential liabilities, such as liability arising out of our gross negligence or willful misconduct. In addition, in the event that we seek to enforce such an indemnification provision, the indemnifying party may not have sufficient resources to fully satisfy its indemnification obligations or may otherwise not comply with its contractual obligations.

We generally require our customers and other counterparties to maintain adequate insurance, and we currently maintain errors, omissions and professional liability insurance coverage with limits we believe to be appropriate. This insurance generally provides coverage, subject to self-insured retentions, for vicarious liability due to the negligence of the providers who contract with us, as well as claims by our customers that a clinical trial was compromised due to an error or omission from us. The coverage provided by such insurance may not be adequate for all claims made and such claims may be contested by applicable insurance carriers.

Government Regulation

Regulation of Drugs and Biologics

The development, testing, manufacturing, labeling, storage, approval, promotion, marketing, distribution and post-approval monitoring and reporting of pharmaceutical, biological and medical device products are subject to rigorous regulation by numerous governmental authorities in the U.S. at the federal, state and local level, including the Food and Drug Administration ("FDA"), as well as those of other countries, such as the European Medicines Agency ("EMA") in the European Union, the Medicines and Healthcare products Regulatory Agency ("MHRA") in the U.K., the National Medical Products Administration ("NMPA") in China and the Pharmaceuticals and Medical Devices Agency ("PMDA") in Japan. These regulations apply to our customers and are generally applicable to us when we are providing services to our customers, either as a result of their direct applicability, through a transfer of regulatory obligations from our customers, or as a consequence of acting as local legal representative on behalf of our customers in a particular country or countries. Consequently, we must comply with all relevant laws and regulations in the conduct of our services.

Clinical trials are subject to the laws and regulations of the country where the trials are conducted. The industry standard for the conduct of clinical trials is embodied in the FDA's regulations for IRB/IECs, investigators and sponsors/monitors. These regulations collectively are termed GCP by industry, and the Good Clinical Practice ("GCP") guidelines issued by the International Council for Harmonisation of Technical Requirements for Pharmaceuticals for Human Use ("ICH") have been agreed upon by industry and regulatory representatives from the U.S., the European Union and Japan. GCP requirements address, among other things, IRBs, qualified investigators, informed consent, recordkeeping and reporting. These laws and regulations might not be similar to the laws and regulations administered by the FDA, and other laws and regulations regarding the protections of patient safety and privacy and the control of study pharmaceuticals, medical devices or other materials may apply. FDA laws and regulations may apply to clinical studies conducted outside the U.S. if, for example, such studies are conducted under an investigational new drug application ("IND") or offered as support for an NDA.

Prior to commencing human clinical trials in the U.S., a company developing a new drug must file an IND with the FDA. The IND must include information about preclinical tests, manufacturing and control data, and a study protocol for the proposed clinical trial of the drug in humans. If the FDA does not object in writing within 30 days after filing, the IND becomes effective and the clinical trial may begin. A separate submission to an existing IND must also be made for each successive clinical trial conducted during product development. Each clinical trial must be conducted in accordance with an effective IND. Similarly, the development of new medical devices in the U.S. requires an IDE (investigational device exemption) application, unless exempt, prior to conducting human clinical trials. For therapeutic and diagnostic products that combine drugs, devices, and/or biological products, these are considered combination products. The FDA will make a determination based on the prior mode of action as to which FDA center will take the lead on the review. Nonetheless, due to the nature of combination products, there can still be differences in regulatory pathways for each component. These differences can impact regulatory processes for all aspects of product development and management, including preclinical tests, clinical studies, manufacturing and control data as well as adverse event reporting.

The study protocol must also be reviewed and approved by an IRB/IEC for each principal investigator's site in which a study is proposed to be conducted, and each IRB/IEC may impose additional requirements on the conduct of the study in its institution. IRB/IECs have the authority to review, approve and monitor clinical trials, and clinical trials are subject to oversight by IRB/IECs. In addition, certain services, such as manufacturing of investigational medicinal products for use in phase I clinical trials, must conform to cGMP. cGMP requirements provide for systems with proper design, monitoring and control of manufacturing processes to maintain the identity, strength, quality and purity of medicinal products. Regulatory authorities enforce GCP and cGMP requirements through periodic inspections, and violations of GCP or cGMP requirements could result in enforcement actions including the issuance of warning letters, civil penalties, product recalls, criminal prosecutions or debarment from involvement in the submission of New Drug Applications/Biologics License Applications ("NDAs" and "BLAs", respectively). Our global standard operating procedures are written in accordance with all applicable global regulations, including ICH. This enables our work to be conducted locally, regionally and globally to standards that meet all currently applicable regulatory requirements. We must also maintain records and documentation in compliance with applicable regulatory requirements for each study for auditing by the customer and regulatory authorities.

In order to comply with GCP and other regulations, sponsors of clinical trials must, among other things:

- comply with specific requirements governing the selection of qualified investigators;
- obtain specific written commitments from the investigators;
- obtain IRB/IEC review and approval of the clinical trial;
- verify that appropriate patient informed consent is obtained before the patient participates in a clinical trial;
- ensure adverse drug reactions resulting from the administration of a drug or biologic during a clinical trial are medically evaluated and reported in a timely manner;
- monitor the validity and accuracy of data;
- maintain records regarding drug or biologic dispensing and disposition;
- instruct investigators and study staff to maintain records and reports; and
- permit appropriate governmental authorities access to data for review.

If a clinical trial is not conducted in accordance with regulatory requirements, the applicable regulatory agency may require that a clinical trial be modified, suspended or terminated, and we or our customers may be subject to a variety of sanctions. For example, violations could result, depending on the nature of the violation and the type of product involved, in the issuance of a warning or untitled letter, suspension or termination of a clinical study, refusal to approve clinical trial or marketing applications or withdrawal of such applications, injunction, seizure of investigational products, civil penalties, criminal prosecutions, or debarment from assisting in the submission of NDAs. IRBs may also suspend or terminate research not conducted in accordance with IRB requirements or that has been associated with unexpected serious harm to participants.

After receiving IRB/IEC approval, clinical trials usually start on a small scale to assess safety and then expand to larger trials to test both efficacy and safety in the target population. The trials are generally conducted in three phases (phases I, II and III), which may overlap or be combined. For applications to the FDA, the FDA may require, or sponsors may voluntarily conduct, a fourth phase of clinical trials (phase IV) as a condition of approval or to obtain additional data on the product under investigation, respectively. After the successful completion of the first three clinical phases, a company requests approval for marketing its product by submitting an NDA for a drug or a BLA for a biologic product. NDAs/BLAs are comprehensive filings that include, among other things, the results of all preclinical and clinical studies, information about how the product will be manufactured, additional stability data and proposed labeling. The FDA's review may last from several months to several years. If an NDA/BLA is

approved, the product may be marketed in the U.S., subject to any conditions imposed by the FDA as part of its approval. The FDA may require a Risk Evaluation and Mitigation Strategy ("REMS"). REMS may be required by the FDA for a product where serious safety concerns exist in order to help ensure the benefits of the product outweigh its risks. All marketed products require post-marketing safety surveillance.

Regulation of Personal Information

We hold personal and health information relating to individuals who sponsor, support and participate in clinical trials, the possession, retention, use and disclosure of which is highly regulated, both in the U.S. and in other jurisdictions to which we are subject.

In the U.S., we may obtain health information that is subject to the privacy and security requirements of the Health Insurance Portability and Accountability Act ("HIPAA") and other federal and state privacy and security laws, such as the California Consumer Privacy Act ("CCPA") and the California Privacy Rights Act. Although we are not directly subject to HIPAA, we are still prohibited from knowingly obtaining, using or disclosing individually identifiable health information maintained by a HIPAA covered entity in a manner that is not authorized or permitted by HIPAA.

We are also subject to privacy and security laws of other countries. For example, in the European Economic Area we are subject to the EU General Data Protection Regulation, and in the U.K., we are subject to the U.K. data protection regime consisting primarily of the U.K. General Data Protection Regulation and the U.K. Data Protection Act 2018 (together the EU and U.K. data protection regulations are referred to as "GDPR"). In addition, similar data protection regulations addressing access, use, disclosure and transfer of personal data have been enacted or updated in regions where we do business, including in Asia, Latin America, and Europe.

We have established processes and frameworks, including appropriate technical and organizational safeguards, to protect the personal and health information we collect, process and otherwise maintain. We are also subject to privacy and security obligations as part of our contractual commitments with our customers and affiliates. If we fail to perform our services in accordance with these processes, frameworks and contractual commitments, we could be subject to monetary fines, civil penalties or criminal sanctions as are described in Part I, Item 1A. "Risk Factors—Risks Relating to Regulatory and Compliance Matters—Failure to comply with privacy and security laws and regulations could result in fines, penalties and damage to our reputation with customers and have a material adverse effect upon our business."

Anti-Corruption Laws and Regulations

We are subject to various U.S. and non-U.S. anti-corruption laws, including the U.S. Foreign Corrupt Practices Act ("FCPA") and the U.K. Bribery Act (the "Bribery Act"). Various worldwide anti-corruption laws such as the FCPA and the Bribery Act prohibit us and our officers, directors, employees and third parties acting on our behalf, including agents, from corruptly offering, promising, authorizing or providing anything of value to a "foreign official" for the purposes of influencing official decisions or obtaining or retaining business or otherwise obtaining favorable treatment. The FCPA further requires us to make and keep books, records and accounts that accurately reflect transactions and dispositions of assets and to maintain a system of adequate internal accounting controls. The Bribery Act also prohibits "commercial" bribery and accepting bribes. We operate in some parts of the world where corruption may be common and where anti-corruption laws may conflict to some degree with local customs and practices. We maintain an anti-corruption program including policies, procedures, training and safeguards in the engagement and management of third parties acting on our behalf. Despite these safeguards, we cannot guarantee protection from corrupt acts committed by employees or third parties associated with our Company.

Our global business operations also must be conducted in compliance with applicable export controls and economic sanctions laws and regulations, including those administered by the U.S. Treasury's Office of Foreign Assets Control, the U.S. Department of State, the U.S. Department of Commerce, the United Nations Security Council, the European Union, His Majesty's Treasury and other relevant sanctions authorities.

Violations of these anti-corruption laws or export controls and economic sanctions laws and regulations, or even allegations of such violations, could disrupt our business and result in a material adverse effect on our reputation, business, results of operations, financial condition and/or cash flows. For example, violations may result in criminal or civil penalties, disgorgement of profits, related stockholder lawsuits and other remedial measures, and companies that violate these laws can be debarred by the U.S. government and lose U.S. export privileges. In addition, U.S. or other governments might seek to hold us liable for successor liability for FCPA violations or violations of other anti-corruption laws committed by companies that we acquire or in which we invest, or by or on behalf of persons working for or representing our Company. Future changes in anti-corruption, export control or economic sanctions laws, regulations or enforcement could also result in increased compliance requirements and related costs which could have a material adverse effect on our business, results of operations, financial condition and/or cash flows.

Environment, Health, and Safety

We are subject to licensing and requirements under laws and regulations relating to the protection of the environment, and employee health and safety. These laws and regulations include the safe handling, use, transportation and disposal of potentially infectious and hazardous materials; the assessment of potential work-related risks and establishment of work practice and engineering controls, and providing protective clothing and equipment, training, and medical surveillance; they are designed to minimize risk to employee health and safety and the environment.

We are committed to conducting research in a sustainable manner, in line with applicable regulatory standards and customer requirements.

We seek to comply with all relevant environmental and employee health and safety laws and regulations. Failure to comply could subject us to various administrative and/or other enforcement actions.

Controlled Substances

We handle controlled substances as part of the services we provide in clinical trials. The use of controlled substances in testing for drugs of abuse is regulated by the U.S. Drug Enforcement Administration and similar agencies in other countries. We seek to conduct our business in compliance with these regulations as applicable. Violations of these rules may result in criminal and civil fines and penalties.

Properties

As of December 31, 2024, we had 73 operating facilities located in 41 countries. Our corporate headquarters and principal executive offices are at 8 Moore Drive, Durham, NC 27709, and our telephone number is (877) 495-0816. Our website address is www.fortrea.com. The information contained in, or accessible through, our website does not constitute a part of this Annual Report on Form 10-K.

Available Information

Our website address is www.fortrea.com, and our investor relations website is located at http://ir.fortrea.com. Copies of our annual reports on Form 10-K, quarterly reports on Form 10-Q, current reports on Form 8-K and our proxy statement for our annual meetings of stockholders, and any amendments to those reports, as well as Section 16 reports filed by our insiders, are available free of charge on our website as soon as reasonably practicable after we file the reports with, or furnish the reports to, the Securities and Exchange Commission ("SEC"). In addition, the SEC maintains an Internet site (http://www.sec.gov) containing reports, proxy and information statements, and other information regarding issuers that file electronically with the SEC. Information on the SEC's website does not constitute part of this Annual Report on Form 10-K. Also posted on our website are our certificate of incorporation and by-laws, the charters for our Audit Committee, Management Development and Compensation Committee and Nominating, Corporate Governance and Compliance Committee, our Corporate Governance Guidelines, and our Code of Conduct governing our directors, officers and employees. Within the time period required by the SEC and Nasdaq, we will post on our website any amendment to the Code of Conduct or any waiver of such policy applicable to any of our senior financial officers, executive officers or directors.

ITEM 1A. RISK FACTORS

The following are certain risk factors that could affect our business, financial condition, results of operations, and cash flows. The risks that are highlighted below are not the only risks that we face. Investors should carefully consider each of the following risks and all of the other information contained in this Annual Report on Form 10-K. Some of these risks relate principally to our Spin from Labcorp, while others relate principally to our business and the industry in which we operate or to the securities markets generally and ownership of our common stock. If any of the following risks actually occur, our business, financial condition, results of operations, or cash flows could be negatively affected.

Risk Factor Summary

Below is a summary of the principal factors that make an investment in our common stock speculative or risky. This summary does not address all of the risks that we face. Additional discussion of the risks summarized in this risk factor summary, and other risks that we face, can be found below under the heading "Risk Factors" and should be carefully considered, together with other information in this Annual Report on Form 10-K and our other filings with the SEC, before making an investment decision regarding our common stock.

Risks Relating to Our Business

- Our business, financial condition, results of operations, or cash flows may be materially adversely affected if
 we do not generate a large number of net new business awards, or if net new business awards are delayed,
 terminated, reduced in scope, or fail to go to contract.
- If we are unable to contract with suitable investigators and recruit and enroll patients for clinical trials, our business might suffer.
- Our international operations could subject us to additional risks and expenses that could adversely impact our business or results of operations.
- Our customer or therapeutic area concentrations may have a material adverse effect on our business, financial condition, results of operations or cash flows.
- Our customers may experience insufficient funding to complete their clinical trials.
- Our backlog might not be indicative of our future revenues, and we might not realize all of the anticipated future revenue reflected in our backlog.
- We operate in a highly competitive industry.
- An inability to attract and retain experienced and qualified personnel, including key management personnel and increased personnel costs, could adversely affect our business.
- We depend on third parties to provide services critical to our business.
- Our business is dependent upon access to data and an inability to access the necessary data from our data partners on commercially reasonable terms or at all could adversely affect our business.
- If we are unable to achieve and maintain effective internal controls, our business, financial condition, results of operations, and cash flows could be materially adversely affected.
- Our effective income tax rate may fluctuate, which could adversely affect our operations.

Risks Relating to Regulatory and Compliance Matters

- Failure to comply with the regulations of pharmaceutical and medical device regulatory agencies could result in sanctions and/or remedies against us and have a material adverse effect on us.
- Changes in government regulation or in practices relating to the pharmaceutical, biotechnology, or medical device industries could decrease the need for certain services that we provide.

- Failure to comply with privacy and security laws and regulations could result in fines, penalties and damage to our reputation with customers and have a material adverse effect upon our business.
- Failure to comply with federal, state, and foreign laws and regulations could result in substantial penalties and our business, financial condition, results of operations, cash flows, and prospects could be adversely affected.

Risks Relating to Strategic Transactions

• A failure to identify and successfully close strategic transactions could have a material adverse effect on our business objectives and our revenues and profitability.

Risks Relating to Technology and Cybersecurity

- Failure to maintain the security of customer-related information or compliance with security requirements
 could damage our reputation with customers, cause us to incur substantial additional costs and become subject
 to litigation and enforcement actions.
- Failure in our IT systems, including hardware and software failures, delays in the operation of computer and communications systems, and the failure to implement new systems or system enhancements may harm us.
- Security breaches and unauthorized access to our data or our customers' data could harm our reputation and adversely affect our business.
- We use internally developed and licensed technology systems to manage various aspects of clinical trials, and failures of these systems, including errors in design, programming or validation, could adversely affect our business.
- Failure to keep pace with rapid technological changes, including in the development or use of artificial intelligence, could adversely affect our business.

Risks Relating to Legal Matters

- Failure to comply with the contractual requirements of our agreements with customers or third-party service
 providers could result in claims and/or remedies against us and have a material adverse effect on us and our
 reputation could be harmed.
- Contract research services create liability risk.
- We face risks arising from the restructuring of our operations.
- Failure to obtain, maintain and enforce intellectual property rights could adversely affect us.
- Changes in tax rates, laws or regulations or exposure to additional tax liabilities may adversely impact our financial results.
- We are subject to continuing contingent liabilities as a result of the Spin which could materially and adversely affect our business, financial condition, results of operations, and cash flows.
- Labcorp has indemnified us for certain liabilities, which may be insufficient to insure us against the full
 amount of such liabilities, or Labcorp's ability to satisfy its indemnification obligations could be impaired in
 the future.

Risks Relating to Financial Matters

- We bear financial risk for contracts that, including for reasons beyond our control, may be underprized, subject to cost overruns, delayed or terminated or reduced in scope.
- Our revenues depend on the pharmaceutical, biotechnology, and medical device industries.
- Foreign currency fluctuations could have an adverse effect on our business.
- Costs associated with our debt and debt covenants may limit cash flow available to invest in our business.
- We may not be able to access the capital and credit markets on terms that are favorable or at all.

Risks Relating to General Matters

- We are subject to a wide range of factors that impact global businesses like ours, including, among other things, macroeconomic trends, labor matters, adverse weather factors or other natural disasters, and damage or disruption to our facilities.
- Failure to establish and maintain effective internal control over financial reporting could materially and adversely affect us.

Risks Relating to Our Common Stock

• Anti-takeover provisions in our charter documents and Delaware law could discourage, delay or prevent a change in control or impact the trading price of our common stock.

Risks Relating to Our Business

If we do not generate a large number of net new business awards, or if net new business awards are delayed, terminated, reduced in scope, or fail to go to contract, our business, financial condition, results of operations, or cash flows may be materially adversely affected.

Our business is dependent on our ability to generate net new business from new and existing customers and maintain existing customer contracts. Our inability to generate net new business on a timely basis and subsequently enter into contracts for such awards could have a material adverse effect on our business, financial condition, results of operations or cash flows.

Our customer contracts may be delayed or terminated by our customers without significant notice periods. The time between when a project is awarded and when it goes to contract is typically several months, and prior to an award going to contract, our customer can cancel the award without notice. Once an award goes to contract, the majority of our customers can terminate the contract without cause with a notice period that generally ranges from 30 to 90 days. Our contracts may be delayed or terminated by our customers or reduced in scope for a variety of reasons beyond our control, including, but not limited to:

- decisions to forego or terminate a particular trial;
- budgetary limits, unanticipated trial costs or changing priorities;
- actions by regulatory authorities;
- production problems resulting in shortages of the candidate drug being tested;
- failure of products being tested to satisfy safety requirements or efficacy criteria;
- unexpected or undesired clinical results for products;
- insufficient patient enrollment in a trial, competition for patients and/or insufficient principal investigator recruitment:
- the customer's decision to terminate or scale back the development or commercialization of a product or to end a particular project;
- shift of business to a competitor or internal resources; or
- product withdrawal following market launch.

Furthermore, many of our FSP and consulting services are tied to a customer's annual budgets or ad hoc service requests, which can lead to seasonal variability in revenue and less predictability in future revenues. In addition, many of these service contracts provide our customers with the opportunity to internalize the resources provided under the contract and terminate all or a portion of the services we provide under the contract. Our customers may also decide to shift their business to a competitor. Each of these factors could lead to less visibility to future revenues and may result in high volatility in future revenues.

Contract terminations, delays and modifications are a regular part of our business. For example, our full-service projects have been, and may continue to be, negatively impacted by project delays, which impact near term revenue disproportionately. In addition, project delays, downsizings and cancellations, particularly with our FSP delivery models, have impacted our results in the past and might impact them in the future. The loss, reduction in scope or delay of a large project or of multiple projects could have a material adverse effect on our business, results of operations, and financial condition. In addition, we might not realize the full benefits of our backlog.

In the event of termination, our contracts often provide for fees for winding down projects, which include both fees incurred and actual and non-cancellable expenditures and may include a fee to cover a percentage of the remaining professional fees on the project. These fees might not be sufficient for us to maintain our margins, and termination may result in lower resource utilization rates and therefore lower operating margins. In addition, cancellation of a contract or project for the reasons noted above may result in the unwillingness or inability of our customer to satisfy its existing obligations to us, such as payments of accounts receivable, which may in turn result in a material impact to our results of operations and cash flow. Historically, cancellations and delays have negatively impacted our operating results, and they might impact them in the future. In addition, we might not realize the full benefits of our backlog if our customers cancel, delay, or reduce their commitments to us, which may occur if, among other things, a customer decides to shift its business to a competitor or revoke our status as a preferred provider. Thus, the loss or delay of a large business award or the loss or delay of multiple awards could adversely affect our revenues and profitability. Additionally, a change in the timing of a net new business award could affect the period over which we recognize revenue and reduce our revenue in any one quarter.

If we are unable to contract with suitable investigators and recruit and enroll patients for clinical trials, our business might suffer.

The recruitment of physicians, also referred to as investigators, and patients for clinical trials is essential to our business. Investigators are typically located at hospitals, clinics, or other sites and supervise the administration of the investigational drug or device to patients during the course of a clinical trial. Because the successful conduct of a clinical trial at a particular site is often dependent upon the integrity, experience, and capabilities of the investigators conducting the trial, recruiting qualified investigators is critical.

Patients generally include people from the communities in which the clinical trials are conducted. Several of our competitors have purchased site networks or site management organizations as a strategy for priority access to a specific site, which could put us at a competitive disadvantage. Our Clinical Development business could be adversely affected if we are unable to contract with suitable and willing investigators or recruit and enroll patients for clinical trials on a consistent basis. The expanding global nature of clinical trials increases the risk associated with attracting suitable investigators and patients, especially if these trials are conducted in regions where our resources or experience may be more limited. For example, if we are unable to engage investigators to conduct clinical trials as planned or enroll sufficient patients in clinical trials, we might need to expend additional funds to obtain access to more investigators and patients than planned or else be compelled to delay or modify the clinical trial plans, which may result in additional costs to us or cancellation of the clinical trial by our customer. If realized, these risks may also inhibit our ability to attract new business, particularly in certain regions.

Our international operations could subject us to additional risks and expenses that could adversely impact our business or results of operations.

Due to a strategic footprint of primary office locations in five countries with field operations worldwide, our international operations expose us to risks from potential failure to comply with foreign laws and regulations that differ from those under which we operate in the U.S. In addition, we may be adversely affected by other risks of expanded operations in foreign countries, including, but not limited to, compliance with export controls and trade

regulations; changes in tax policies or other foreign laws; compliance with foreign labor and employee relations laws and regulations; restrictions on currency repatriation; judicial systems that less strictly enforce contractual rights; countries that do not have clear or well-established laws and regulations concerning issues relating to drug development services; countries that provide less protection for intellectual property rights; procedures and actions affecting approval, production, pricing, reimbursement and marketing of products and services; changes in international taxes or tariffs; and geopolitical tensions and acts of war. Further, international operations could subject us to additional expenses that we may not fully anticipate, including those related to enhanced time and resources necessary to comply with foreign laws and regulations, difficulty in collecting accounts receivable and longer collection periods, and difficulties and costs of staffing and managing foreign operations. In some countries, our success will depend in part on our ability to form relationships with local partners. Our inability to identify appropriate partners or reach mutually satisfactory arrangements could adversely affect our business and operations.

Embedded and functional outsourcing services associated with our FSP delivery models could subject us to employment liability, which may cause adverse effects on our business.

With our embedded and functional outsourcing services, we sometimes place employees at the physical workplaces of our customers. The risks of this activity include claims of errors and omissions, misuse or misappropriation of client proprietary information, theft of client property, and torts or other claims under employment liability, co-employment liability, or joint employment liability, as well as claims of misclassification or noncompliance with various employment and staffing laws and regulations. We have policies and guidelines in place to reduce our exposure to such risks, but if we fail to follow these policies and guidelines we may suffer reputational damage, loss of customer relationships and business, monetary damages, fines, and other governmental actions.

Our customer or therapeutic area concentrations may have a material adverse effect on our business, financial condition, results of operations or cash flows.

We experience termination, cancellation and non-renewal of contracts by our customers in the ordinary course of business, and the number and dollar value of cancellations can vary significantly from year to year. If any large customer materially decreases or terminates its relationship with us and we fail to add new customers or expand services to other existing customers to replace lost revenue, our business, financial condition, results of operations or cash flows could be materially adversely affected. For the year ended December 31, 2024, our top ten customers based on revenue accounted for approximately 53% of our consolidated revenue and our top ten customers based on backlog accounted for approximately 51% of our total backlog. For the year ended December 31, 2024, two customers accounted for approximately 14.3% and 10.5% of revenue. It is possible that an even greater portion of our revenues will be attributable to a smaller number of customers in the future, including as a result of our entering into strategic provider relationships with customers. Also, consolidation in our potential customer base results in increased competition for important market segments and fewer available customer accounts.

Additionally, conducting multiple clinical trials and providing other development or post-approval services for different customers in a single therapeutic class involving drugs with the same or similar chemical action may adversely affect our business if some or all of the trials or services are canceled because of new scientific information or regulatory judgments that affect the drugs as a class. Further, concentration in a particular therapeutic class could cause trials we are conducting for our customers to compete with one another for limited resources (e.g., patients, academic interest, funding), which could impact the successful completion or timely execution of these studies, and therefore our business.

Our customers may experience insufficient funding to complete their clinical trials.

Clinical trials can cost hundreds of millions of dollars. A contraction in available funding sources for life science companies can make it harder for our customers to fund the costs of clinical trials. There is a risk that we may initiate clinical trials for our customers, and then customers become unwilling or unable to fund our services or the completion of the clinical trial as a whole. In such a situation, it may be necessary for us to complete or wind down the clinical trial at our own expense due to regulatory or ethical obligations. In these circumstances, we may incur substantial costs and expend resources without compensation from our customer due to their lack of funds, bankruptcy or other negative financial circumstances.

Our backlog might not be indicative of our future revenues, and we might not realize all of the anticipated future revenue reflected in our backlog.

Our backlog consists of anticipated revenue awarded from contract and pre-contract commitments that are supported by written communications. Once work begins on a project, revenue is recognized over the duration of the project, provided the award has gone to contract. Projects may be canceled or delayed by the customer or delayed by regulatory authorities for reasons beyond our control. To the extent projects are delayed, the timing of our revenue could be adversely affected. In addition, if a customer terminates a contract, we typically would be entitled to receive payment for all services performed up to the termination date and subsequent customer-authorized services related to terminating the canceled project. Typically, however, we have no contractual right to the full amount of the future revenue reflected in our backlog in the event of a contract termination or subsequent changes in scope that reduce the value of the contract. The duration of the projects included in our backlog, and the related revenue recognition, typically range from a few months to several years. Our backlog might not be indicative of our future revenues, and we might not realize all the anticipated future revenue reflected in that backlog. A number of factors may affect the backlog, including:

- the size, complexity, and duration of projects or strategic relationships;
- the cancellation or delay of projects;
- the failure of one or more business awards to go to contract; and
- changes in the scope of work during the course of projects.

The rate at which our backlog converts to revenue may vary over time. The revenue recognition on larger, more global projects could be slower than on smaller, more regional projects for a variety of reasons, including, but not limited to, an extended period of coordination from the time the project is awarded and the actual execution of the contract, as well as an increased timeframe for obtaining the necessary regulatory approvals.

Our backlog as of December 31, 2024 was \$7.7 billion. Although an increase in backlog will generally result in an increase in revenues over time, an increase in backlog at a particular point in time does not necessarily correspond directly to an increase in revenues during any particular period, or at all. The extent to which contracts in backlog will result in revenue depends on many factors, including, but not limited to, delivery against project schedules, scope changes, contract terminations and the nature, duration, and complexity of the contracts, and can vary significantly over time.

Increased competition, including price competition, could have a material adverse effect on our revenues and profitability.

We operate in a highly competitive industry. Competitors in the CRO industry range from hundreds of smaller CROs to a limited number of large CROs with global capabilities. Our main competition consists of these small and large CROs, as well as in-house departments of pharmaceutical, biotechnology and medical device companies and, to a lesser extent, select universities and teaching hospitals. Our services have from time to time experienced periods

of increased price competition that had an adverse effect on our revenues and profitability. There is competition among CROs for both customers and potential acquisition candidates. Additionally, few barriers to entering the CRO industry further increases possible new competition. These competitive pressures may affect the attractiveness or profitability of our services and could adversely affect our financial results.

An inability to attract and retain experienced and qualified personnel, including key management personnel, and increased personnel costs, could adversely affect our business.

The loss of key management personnel or the inability to attract and retain experienced and qualified employees and increased costs related to such personnel and employees could adversely affect the business. There is significant competition for qualified personnel in the CRO industry. In the future, if competition for the services of these professionals increases and, correspondingly, the cost of these professionals increases, we may not be able to continue to attract and retain individuals in our markets. Changes in key management, or the ability to attract and retain qualified personnel, as a result of increased competition for talent, wage growth, or other market factors (including costs) could lead to strategic and operational challenges and uncertainties, distractions of management from other key initiatives, and inefficiencies and increased costs, any of which could adversely affect our business, financial condition, results of operations, and cash flows.

We depend on third parties to provide services critical to our business and depend on them to comply with applicable laws and regulations.

We depend on third parties to provide services critical to our business, including, but not limited to, investigators and clinical trial sites, IT services, laboratory services, third-party transportation and travel providers, freight forwarders and customs brokers, drug depots and distribution centers, suppliers or contract manufacturers of drugs for patients participating in clinical trials, and providers of licensing agreements, maintenance contracts, or other services. In addition, we also rely on third-party CROs and other contract clinical personnel for clinical services either in regions where we have limited resources, or in cases where demand cannot be met by our internal staff. In some circumstances, our customers require that we oversee responsibility for the performance of these third parties as part of our overall service delivery. The failure of any of these third parties to adequately provide us timely critical support services in accordance with applicable laws and regulations and the terms of our agreements with them could have a material adverse effect on our business, results of operations and reputation.

If we are unable to effectively manage our growth, our business could be adversely affected.

To manage our growth, we must continue to attract and retain top personnel and invest in our operating systems. Failure to maintain and enhance both personnel and our systems at reasonable cost may negatively impact our ability to achieve growth and success. We may not be able to enhance our current technology or obtain new technology that will enable our systems to keep pace with industry developments and the sophisticated needs of our customers. The nature and pace of our growth introduces risks associated with quality control and customer dissatisfaction due to delays in performance or other problems. In addition, non-U.S. operations involve the additional risks of assimilating differences in non-U.S. business practices, hiring and retaining personnel and overcoming language barriers. Failure to manage our growth effectively could adversely affect our business.

Our relationships with existing or potential customers who are in competition with each other may adversely impact the extent to which those customers use our services.

The biopharmaceutical industry is highly competitive, and we regularly provide services to customers that are developing competing drugs. Given the adverse competitive interests, customers may discourage us from providing services to a competing customer or potential customer or limit the scope to which competitors can use our services.

The loss of, or reduction in, services that we can provide to existing or potential customers may have a material adverse effect on our business, operations, or financial condition.

Our business is dependent upon access to data and an inability to access the necessary data from our data partners on commercially reasonable terms or at all could adversely affect our business.

Access to data is foundational to any CRO, and through our unique relationship with Labcorp we have access to large datasets relevant to clinical trials under a patient and site data agreement (the "Patient and Site Data Agreement"). This Patient and Site Data Agreement is set to expire as of June 30, 2025, if not renewed. In addition, we source data from a number of third parties to support our services. An inability to purchase or access the necessary data (from Labcorp pursuant to the Patient and Site Data Agreement or from other third parties) now, or in the future, on commercially reasonable terms or at all, could have a material adverse effect on our business, financial condition and results of operations.

If we are unable to achieve and maintain effective internal controls, our business, financial condition, results of operations, and cash flows could be materially adversely affected.

As a public company, we are required to maintain internal controls over financial reporting and to report any material weaknesses in such internal controls. In addition, beginning with this Annual Report on Form 10-K, our independent registered public accounting firm is required to express an opinion as to the effectiveness of our internal controls over financial reporting. These reporting and other obligations place significant demands on our management and administrative and operational resources, including our accounting and IT resources. We were previously dependent on Labcorp's systems to provide financial reporting and other financial and accounting information for periods prior to the Spin and through the period ending December 31, 2024. To fully separate ourselves from our Former Parent, we have (i) replaced / upgraded our systems, including our IT and enterprise resource planning systems, (ii) implemented additional financial, IT, and management controls, (iii) implemented new reporting systems and procedures, and (iv) hired additional management, IT, accounting, finance, legal, human resources, and other administrative staff and third-party service providers. If we are unable to achieve and maintain effective internal controls, our business, financial condition, results of operations, and cash flows could be materially adversely affected.

As reported in our Form 10-Q for the quarter ended March 31, 2024, as filed with the SEC on May 24, 2024, management identified material weaknesses in our internal controls over financial reporting that existed because the company did not have sufficient resources which in turn led to an inability to effectively perform certain control activities and fulfill our internal control and accounting responsibilities. Management has devoted substantial resources to the implementation of remediation efforts, as described most recently in the Company's Quarterly Report on Form 10-Q for the quarter ended September 30, 2024. During the fourth quarter of 2024, the Company successfully completed the testing and evaluation necessary to conclude that, as of December 31, 2024, the previously identified material weaknesses have been remediated.

Our brand, products or solutions may not be favorably received by our customers.

Building awareness of our brand is an ongoing initiative as we continue to conduct our business under the name Fortrea and certain associated brands, with the potential for new names and systems. Maintaining and continually enhancing the value of our brands is critical to the success of our business. Brand value is based in large part on customer perceptions. Success in promoting and enhancing brand value depends in large part on our ability to provide high-quality products. We may not improve upon the brand recognition associated with Labcorp and its historical or associated brands with customers, sites, suppliers, employees and candidates. If we fail to maintain and/or enhance brand recognition associated with the "Fortrea" name, it may affect our relationships with investigator sites or customers, which may adversely affect our ability to generate revenues and could impede our business in a highly competitive industry. Damage to our brand, reputation or loss of customer confidence in our brand or products could result in decreased demand for our products and have a negative impact on our business, results of operations or financial condition.

We might not be able to engage in certain transactions and equity issuances until July 1, 2025.

Our ability to engage in certain transactions could be limited or restricted as a result of the Spin under the terms of the tax matters agreement entered into with Labcorp and in order to preserve, for U.S. federal income tax purposes, the qualification of the Spin and certain related transactions under Sections 355 and 368(a)(1)(D) of the Internal Revenue Code (the "Code"). Even if these transactions otherwise qualify for tax-free treatment to Labcorp's stockholders under Section 355 of the Code, they may result in corporate-level taxable gain to Labcorp if there is a 50% or greater change in ownership, by vote or value, of shares of our stock, Labcorp's stock or the stock of a successor of either occurring as part of a plan or series of related transactions that includes the Spin. Any acquisitions or issuances of our stock or Labcorp's stock within two years of the Spin are generally presumed to be part of such a plan, although it may be possible to rebut that presumption.

Under the tax matters agreement that we entered into with Labcorp, we are required to comply with the representations and undertakings made in the Internal Revenue Service ("IRS") ruling that Labcorp received in connection with the Spin and in materials submitted to the IRS in connection therewith and to the tax advisors in connection with the opinions Labcorp received regarding the intended tax treatment of the Spin and certain related transactions. The tax matters agreement also restricts our ability to take or fail to take any action if such action or failure to act could adversely affect the intended tax treatment. In particular, except in specific circumstances, until July 1, 2025, we are restricted from, among other things, (i) entering into any transaction pursuant to which all or a portion of our equity would be acquired, whether by merger or otherwise, and (ii) ceasing to actively conduct certain businesses or activities. These restrictions limit our ability to pursue certain transactions that we may believe to be in the best interests of our stockholders or that might increase the value of our businesses.

Epidemics, pandemics, or widespread public health crisis, such as COVID-19, and associated economic repercussions have adversely impacted our business and results of operations, and may do so in the future.

Pandemics, including the COVID-19 pandemic, and associated economic repercussions have significantly impacted our business and our operations. Other epidemics, pandemics, or widespread public health crises may impact our business and operations in the future. The possibility of epidemics or pandemics, including the spread of variants, could continue to adversely impact our business and results of operations in a number of ways, including, but not limited to:

delays or difficulties in commencing new and operating ongoing clinical trials, including intermittent
challenges accessing investigative sites, delays in enrolling patients, delays in obtaining approvals from
regulatory authorities, and difficulty obtaining necessary pharmaceutical and other products and supplies;

- restrictions on the ability of our field teams to visit healthcare providers and difficulty securing appropriate
 personal protective equipment and testing and other tools required for client-facing engagements and visits
 to sites/healthcare providers;
- diversion of healthcare resources away from the conduct of clinical trials, including the diversion of
 hospitals serving as our clinical trial sites and hospital staff supporting the conduct of our clinical trials, as
 well as the reduction of our customers' operating budgets;
- interruption of key clinical trial activities, such as clinical trial site data monitoring, due to social distancing requirements, quarantine and isolation protocols or interruption of clinical trial subject visits and study procedures, which may impact the collection and integrity of study data and ability to measure clinical trial endpoints;
- business disruptions at our customers;
- limitations on our employee resources, including because of quarantine and isolation protocols, sickness of employees or their families or the desire of employees to avoid contact with large groups of people;
- continued disruptions to our supply chain;
- diversion of management resources to focus on mitigating the impacts of pandemics;
- increased cybersecurity risks due to the number of employees that are working remotely in regions
 impacted by stay-at-home orders, increased levels of remote access creating additional opportunities for
 cybercriminals to exploit vulnerabilities and employees that may be more susceptible to phishing and social
 engineering attempts;
- increased cyber-attacks, such as phishing attacks by threat actors using the attention placed on a pandemic as a method for targeting our personnel; and
- strained technological resources due to the number of remote users.

These and other impacts of a pandemic could also have the effect of heightening many of the other factors described in these "Risk Factors" and other parts of this Annual Report on Form 10-K. The ultimate impact depends on the severity and duration of a pandemic, including the emergence and spread of variants, the continued availability and effectiveness of vaccines and treatments, and actions taken by governmental authorities and other third parties in response to the pandemic, each of which is uncertain, rapidly changing and difficult to predict. Any of these disruptions could adversely impact our business and results of operations.

Our effective income tax rate may fluctuate, which may adversely affect our operations, earnings and earnings per share.

Enactment of, or changes in the interpretation of, tax legislation or income tax rates globally could materially impact our financial statements. Our effective tax rate and deferred income taxes could be impacted by changes in tax legislation globally. The Inflation Reduction Act of 2022 (the "IRA"), enacted August 16, 2022, which, among other items, imposes a 15% alternative minimum tax on corporations with three-year average annual adjusted financial statement income exceeding \$1 billion and introduces or extends a number of tax credits to promote clean energy development. We continue to monitor the effects of the IRA and other regulatory developments on our financial condition, operating results, and income tax rate.

We have cumulatively accrued \$3.6 million for income taxes on a portion of the undistributed earnings of our non-U.S. subsidiaries that are not considered permanently reinvested. Certain tax legislation with those foreign jurisdictions could potentially have a material impact on our income tax expense.

Our future effective tax rates could be impacted by changes in the mix of earnings in countries with differing statutory tax rates, changes in the assessment regarding the realization of the valuation of deferred tax assets, or changes in tax laws and regulations or their interpretation.

In October 2021, the Organization for Economic Co-operation and Development (the "OECD") announced the OECD/G20 Inclusive Framework on Base Erosion and Profit Shifting (the "Framework"), which agreed to a two-pillar solution to address tax challenges arising from digitalization of the economy. In December 2021, the OECD released Pillar Two Model Rules defining the global minimum tax rules, which contemplate a minimum tax rate of 15%. An additional "top-up" tax would be incurred in instances where the 15% minimum tax rate is not achieved. To date, various jurisdictions have enacted, or are in the process of enacting, legislation on these rules, and the OECD continues to release additional guidance. While it is uncertain whether the U.S. will enact legislation to adopt the minimum tax directive, certain countries in which we operate have adopted legislation, and other countries are in the process of introducing legislation to implement the minimum tax directive. Further, the OECD issued administrative guidance providing transition and safe harbor rules that could delay the impact of the minimum tax directive. We will continue to monitor the implementation of the Framework by the countries in which we operate. We have calculated and accrued an additional top-up tax under the Pillar Two Framework in certain jurisdictions where the effective tax rate fell below the minimum threshold of 15%. This amount was not significant to the 2024 income tax provision for the Company.

Risks Relating to Regulatory and Compliance Matters

Failure to comply with the regulations of pharmaceutical and medical device regulatory agencies, such as the FDA, the MHRA in the U.K., the EMA in the European Union, the NMPA in China, and the PMDA in Japan, could result in sanctions and/or remedies against us and have a material adverse effect on us.

The operation of our clinical trials must conform to GCP, as applicable, as well as all other applicable standards and regulations. If we do not comply, we could potentially be subject to civil, criminal or administrative sanctions and/or remedies, including suspension of our ability to conduct clinical studies, and to import or export to or from certain countries, which could have a material adverse effect upon us.

Additionally, certain of our services and activities must conform to cGMP. Failure to maintain compliance with GCP or cGMP regulations and other applicable requirements of various regulatory agencies could result in warning or untitled letters, fines, unanticipated compliance expenditures, suspension of manufacturing, and civil, criminal or administrative sanctions and/or remedies against us, including suspension of our operations, which could have a material adverse effect upon us.

Failure to comply with national, state, local or international environmental, health and safety laws and regulations, could result in fines and penalties and loss of licensure, and have a material adverse effect upon our business.

We are subject to laws and regulations relating to the protection of the environment and human health and safety, including laws and regulations relating to the handling, transportation and disposal of medical specimens, infectious and hazardous waste and radioactive materials, as well as regulations relating to the safety and health of employees. Failure to comply with these laws and regulations could subject us to denial of the right to conduct business, fines, criminal penalties and/or other enforcement actions that could have a material adverse effect on our business. In addition, compliance with future legislation could impose additional requirements on us that may be costly.

Changes in government regulation or in practices relating to the pharmaceutical, biotechnology, or medical device industries could decrease the need for certain services that we provide.

We assist pharmaceutical, biotechnology and medical device companies in navigating the regulatory approval process. Changes in regulations such as a relaxation in regulatory requirements or the introduction of simplified approval procedures, or an increase in regulatory requirements that we have difficulty satisfying or that make our services less competitive, could eliminate or substantially reduce the demand for our services. Also, if government efforts to contain drug and medical product and device costs impact profits from such items, or if health insurers were to change their practices with respect to reimbursement for those items, some of our customers may spend less, or reduce their growth in spending on R&D. In the U.S., for example, the Inflation Reduction Act includes provisions authorizing government negotiated pricing for certain drugs and other price restrictions that may have the effect of reducing pharmaceutical and biotechnology manufacturer revenue and investments in the development of new drugs.

In addition, implementation of healthcare reform legislation that adds costs could limit the profits that can be made from the development of new drugs and medical products and devices. This could adversely affect R&D expenditures by such companies, which could in turn decrease the business opportunities available to us both in the U.S. and other countries. New laws or regulations may create a risk of liability, increase our costs or limit our service offerings. At this time, it is unclear exactly how the new U.S. presidential administration will impact the healthcare reform measures of the previous Biden Administration or whether the new Trump Administration could impose other reform efforts, including what, if any, impact such changes could have on our business. The Trump Administration has recently relied on executive orders in lieu of federal legislation to implement regulatory policy and objectives. We may be unable to anticipate changes in regulatory regimes of the U.S. federal government administration and, therefore, be unable to make timely operational or other changes, assuming we are in a position to effectively respond to any such change, which may not be the case, or to ensure compliance with federal regulations or orders. Executive orders or regulatory priorities issued or rescinded by the U.S. federal government administration may require additional capital expenditures or additional costs and may cause a delay or the abandonment of projects which could adversely affect our results of operations or financial condition.

Failure to comply with privacy and security laws and regulations could result in fines, penalties and damage to our reputation with customers and have a material adverse effect upon our business.

If we do not comply with existing or new laws and regulations related to protecting the privacy and security of personal or health information, we could be subject to monetary fines, civil penalties or criminal sanctions. In the U.S., we may obtain health information from third parties (e.g., healthcare providers who sponsor trials) that are subject to privacy and security requirements under the Health Insurance Portability and Accountability Act of 1996, the Health Information Technology for Economic and Clinical Health Act, and their implementing regulations, collectively referred to as "HIPAA". Although we are not directly subject to HIPAA, we could be subject to criminal penalties if we knowingly obtain, use, or disclose individually identifiable health information maintained by a HIPAA covered entity in a manner that is not authorized or permitted by HIPAA. HIPAA generally requires that healthcare providers and other covered entities obtain written authorizations from patients prior to disclosing protected health information of the patient (unless an exception to the authorization requirement applies). If authorization is required and the patient fails to execute an authorization or the authorization fails to contain all required provisions, then we may not be allowed access to and use of the patient's information and our research support efforts could be impaired or delayed. Furthermore, use and disclosure of protected health information that is provided to us pursuant to a valid patient authorization is subject to the limits set forth in the authorization. Moreover, patients about whom we or our partners obtain information, as well as third parties who share this information with us, may have contractual rights that limit our ability to use and disclose the information. In

addition, HIPAA does not replace federal, state, international or other laws to which we may be subject that may grant individuals even greater privacy protections. Federal and state laws that protect the privacy and security of patient information may be subject to enforcement and interpretations by various governmental authorities and courts, resulting in complex compliance issues. For example, we could incur damages under state laws, including pursuant to an action brought by a private party for the wrongful use or disclosure of health information or other personal information.

In the past few years, numerous U.S. states—including California, Virginia, Colorado, Connecticut, Delaware, Indiana, Iowa, Kentucky, Maryland, Minnesota, Montana, Nebraska, New Hampshire, New Jersey, Oregon, Rhode Island, Tennessee and Texas—have enacted or proposed comprehensive privacy laws, reflecting a trend toward more stringent privacy legislation in the U.S. For example, the California Consumer Privacy Act ("CCPA"), which became effective as of January 2020, creates individual privacy rights for California consumers and increases the privacy and security obligations of entities handling certain personal information. The CCPA provides for civil penalties for violations, as well as a private right of action for data breaches that is expected to increase data breach litigation. While the majority of provision went into effect on January 1, 2023, the enforcement of the California Privacy Rights Act (the "CPRA") began as of July 1, 2023, in California. The CPRA imposes additional data protection obligations on covered businesses, including additional consumer rights processes, limitations on data uses, new audit requirements for higher risk data, and opt outs for certain uses of sensitive data. It also creates a new California data protection agency authorized to issue substantive regulations and could result in increased privacy and information security enforcement. As such, additional compliance investment and potential business process changes may still be required. The enactment of such laws could have potentially conflicting requirements that would make compliance challenging. In the event that we are subject to or affected by the CCPA, the CPRA, or other domestic comprehensive privacy and data protection laws, any liability from failure to comply with the requirements of these laws could adversely affect our financial condition.

We may also be required to comply with the data privacy and security laws of other countries in which we operate or with which we transfer and receive data. For example, in the European Economic Area, we are subject to the EU General Data Protection Regulation, and in the U.K., we are subject to the U.K. data protection regime consisting primarily of the GDPR and the U.K. Data Protection Act 2018, respectively, which include a range of compliance obligations for subject companies and imposes penalties for noncompliance of up to the greater of €20 million or 4% of worldwide revenue. We have established processes and frameworks to manage compliance with the GDPR. Potential fines and penalties in the event of a violation of the GDPR could have a material adverse effect on our business and operations. In addition, similar data protection regulations addressing access, use, disclosure and transfer of personal data have been enacted or updated in regions where we do business, including in Asia, Latin America, and Europe. We expect to make changes to our business practices and to incur additional costs associated with compliance with these evolving and complex regulations.

In addition to data protection laws and regulations, government agencies are considering (or are adopting) other laws, regulations and guidelines that impact the processing of personal information. For example, the evolving landscape surrounding the use of AI and online advertising may lead to additional compliance costs and could increase our overall risk. Our employees and personnel may use generative AI technologies to perform their work, and the disclosure and use of personal data in generative AI technologies is subject to various privacy laws and other privacy obligations. Governments have passed and are likely to pass additional laws regulating generative AI. Our use of this technology could result in additional compliance costs, regulatory investigations and actions, and lawsuits. If we are unable to use generative AI, it could make our business less efficient and result in competitive disadvantages.

Failure to comply with federal, state, and foreign laws and regulations, including healthcare fraud and abuse laws, anti-corruption laws and regulations, trade sanction laws and regulations, and privacy and security laws and regulations, could result in substantial penalties and our business, financial condition, results of operations, cash flows, and prospects could be adversely affected.

Even though we do not and will not order healthcare services or bill directly to Medicare, Medicaid, or other third-party payers, certain federal, state, and foreign healthcare laws and regulations pertaining to healthcare fraud and abuse, including anti-kickback and anti-inducement laws related to the furnishing of healthcare items and services, are and will be applicable to our business. Such laws also include "Sunshine Act" legislation in various jurisdictions that require us to track and report on payments and other transfers of value to certain healthcare professionals, providers and institutions. Because of the breadth of these laws and the narrowness of available statutory and regulatory exceptions, it is possible that some of our business activities could be subject to challenge under one or more of such laws. If we or our operations are found to be in violation of any of the laws described above or any other governmental regulations that apply to us, we may be subject to penalties, including civil and criminal penalties, damages, fines, imprisonment of employees or others acting on our behalf, and the curtailment or restructuring of our operations, any of which could materially adversely affect our ability to operate our business, our financial results, and our reputation.

International operations may increase our exposure to liabilities under the anti-corruption laws.

Anti-corruption laws in the countries where we conduct business, including the U.S. Foreign Corrupt Practices Act (the "FCPA"), U.K. Bribery Act 2010 (the "Bribery Act"), and similar laws in other jurisdictions, prohibit companies and their intermediaries from engaging in bribery including improperly offering, promising, paying or authorizing the giving of anything of value to individuals or entities for the purpose of corruptly obtaining or retaining business. We operate in some parts of the world where corruption may be common and where anti-corruption laws may conflict to some degree with local customs and practices. We maintain an anti-corruption program including policies, procedures, training and safeguards in the engagement and management of third parties acting on our behalf. Moreover, we continue to evolve business processes, as regulations and business opportunities require, so that compliance risks are appropriately measured, mitigated, and effectively managed in alignment with appropriate risk tolerances. Despite these safeguards, we cannot guarantee protection from corrupt acts committed by employees or third parties associated with us. Violations or allegations of violations of anti-corruption laws could have a significant adverse effect on our business or results of operations.

Risks Relating to Strategic Transactions

A failure to identify and successfully close and integrate strategic acquisition targets or close other strategic transactions could have a material adverse effect on our business objectives and our revenues and profitability.

Part of our strategy involves deploying capital to investments that enhance our business, which includes pursuing strategic acquisitions to strengthen our scientific capabilities and enhance therapeutic expertise, enhance global drug development capabilities, and increase presence in key geographic areas, or to enter into and consummate other strategic transactions, such as joint ventures, collaborations or divestitures. However, we may not be able to identify acquisition targets or other strategic arrangements that are attractive to us or that will have a meaningful impact on our operating results or to conduct other strategic transactions on terms that are acceptable to Fortrea, or at all. Furthermore, the successful closing and integration of a strategic acquisition entails numerous risks, including, among others:

- failure to obtain regulatory clearance, including due to antitrust concerns;
- loss of key customers or employees;

- difficulty in consolidating redundant facilities and infrastructure and in standardizing information and other systems;
- unidentified regulatory problems;
- failure to maintain the quality of services that such companies have historically provided;
- unanticipated costs and other liabilities;
- potential liabilities related to litigation including the acquired companies;
- potential periodic impairment of goodwill and intangible assets acquired;
- · coordination of geographically separated facilities and workforces; and
- the potential disruption of the ongoing business and diversion of management's resources.

Current or future acquisitions or other strategic transactions, if any, or any related integration efforts may not be successful, and we cannot provide assurance that our business will not be adversely affected by any future strategic transactions, including with respect to revenues and profitability. Similarly, any potential gains from strategic transactions, such as cost savings or other operational efficiencies may also not be realized. Even if we are able to successfully integrate the operations of businesses that we may acquire in the future, we may not be able to realize the benefits that we expect from such acquisitions.

We are subject to a number of risks associated with the sale of certain assets relating to our Enabling Services segment, and these risks could adversely impact our operations, financial condition and business.

On March 9, 2024, we, together with our wholly-owned subsidiary, Fortrea Inc. ("Seller"), entered into an Asset Purchase Agreement (the "Purchase Agreement") with Endeavor Buyer, LLC ("Buyer"), an affiliate of Arsenal Capital Partners, with respect to the sale of certain assets relating to a segment of our business we referred to as our Enabling Services segment, including the sale of equity interests of Fortrea Patient Access Inc. and its subsidiaries and Endpoint Clinical, Inc. and its subsidiaries. The transaction closed during the second quarter of 2024. We are subject to a number of risks associated with this transaction, including risks associated with:

- the separation of the Enabling Service businesses from the businesses we retained and the operation of our retained business without the Enabling Service businesses and transitioned employees;
- issues, delays or complications in agreeing upon and completing required transition activities to allow the
 divested businesses to operate under Buyer after the closing, including incurring unanticipated costs or
 delays to complete such activities, which could delay or prevent payment of the transition payment called
 for under the Purchase Agreement;
- unfavorable reaction to the sale by customers, competitors, and employees;
- · potential disruption to and uncertainty in our business and our relationships with our customers;
- the need to provide transition services in connection with the transaction, which may result in the diversion
 of resources and focus from our retained businesses and exiting from the transition service agreements with
 Former Parent; and
- our failure to realize the full purchase price anticipated under the Purchase Agreement.

As a result of these risks, we may be unable to realize the anticipated benefits of the transaction, including the total amount of cash and operational objectives we expect to realize. Our failure to realize the anticipated benefits of the transaction could adversely impact our operations, financial condition and business.

Risks Relating to Technology and Cybersecurity

Failure to maintain the security of customer-related information or compliance with security requirements could damage our reputation with customers, cause us to incur substantial additional costs and become subject to litigation and enforcement actions.

We send, receive and store certain personal and financial information about our customers, suppliers, investigators and employees. Our processes for the protection of this information include the utilization of third-party service providers and vendors as well as secure data transmission and storage. A compromise in our processes or systems, or those processes and systems provided to us by third-party service providers and vendors, could adversely affect our reputation with our customers and others, as well as our results of operations, financial condition and liquidity. Such a compromise could also result in litigation against us and the imposition of fines and penalties.

Failure in our IT systems, including hardware and software failures, delays in the operation of computer and communications systems, and the failure to implement new systems or system enhancements may harm us.

Our operations and success depend on the efficient and uninterrupted operation of our IT systems. Despite measures we have taken to ensure the availability of our IT systems, the potential threat of physical or electronic break-ins, computer viruses or similar disruptions still exists. In addition, we have established and are continuing to deploy standalone financial, IT and other systems in connection with our exit from the Transition Services Agreement with our Former Parent, which is nearly complete, and may experience system failures or interruptions from part of this process, as well as in connection with transitioning systems and data in connection with the divestiture of the Enabling Services segment or in integrating any IT systems if we complete any future acquisitions. Sustained system failures or interruption of our systems in one or more of our operations could disrupt our ability to perform operations. A failure of the network or data-gathering procedures could impede the processing of data, delivery of services and day-to-day management of the business or could result in the corruption or loss of data. While certain operations have appropriate disaster recovery plans in place, there currently are not redundant facilities everywhere in the world to provide IT capacity in the event of a system failure. Despite any precautions we may take, damage from fire, floods, hurricanes, geopolitical events, governmental action, power loss, telecommunications failures, computer viruses, break-ins, cybersecurity breaches and similar events at our various computer facilities could result in interruptions in the flow of data to the servers and from the servers to customers. In addition, any failure by the computer environment to provide required data communications capacity could result in interruptions in service. In the event of a delay in the delivery of data, we could be required to transfer data collection operations to an alternative provider of server-hosting services. Such a transfer could result in delays in the ability to deliver products and services to customers. Additionally, significant delays in the planned delivery of system deployments, enhancements or improvements, and inadequate performance of the systems once they are completed could damage our reputation. Failure of our IT systems could adversely affect our business, profitability and financial condition.

Security breaches and unauthorized access to our or our customers' data could harm our reputation and adversely affect our business.

Our information systems are integral to the efficient operation of our business and handle sensitive customer and clinical data, as well as employee records and key financial and operational results and statistics. It is critical that the data processed by these systems remains secure. To that end, we have information security procedures and other safeguards in place which we update in response to threat information from public and private sector sources and public announcements of attempted or successful breaches at other companies. While, like most companies, we have experienced and expect to continue experiencing attempts by threat actors to attack our environment, and we have also been informed of and expect to continue to experience similar attempts to attack and penetrate the systems of third-party suppliers and vendors to whom we have provided data, these attempts have not yet resulted in any material losses of data or materially affected our business results. Nonetheless, such attempts, if successful, could result in the misappropriation or compromise of personal information or proprietary or confidential information stored within our systems or within the systems of third parties, create system disruptions or cause shutdowns. Outside parties may also attempt to fraudulently induce our staff to take actions, including the release of confidential or sensitive information or to make fraudulent payments through illegal electronic spamming, phishing, spear phishing, or other tactics. It is difficult to fully protect against the possibility of power loss, telecommunications failures, cyber-attacks, ransomware and other cyber incidents in every potential circumstance that may arise. Because the techniques used to obtain unauthorized access, disable or degrade service, or sabotage systems change frequently and often are not recognized until launched against a target, we may be unable to anticipate all of these techniques or to implement adequate preventive measures. In addition, as cyber threats continue to evolve, we may be required to expend additional resources to continue to enhance our information security measures or to investigate and remediate any information security vulnerabilities. Our remediation efforts may not be successful and could result in interruptions, delays or cessation of service. This could also impact the cost and availability of cyber insurance to us, or such cyber insurance may not sufficiently cover all types of losses or claims that may arise. Breaches of our or third parties' security measures and the unauthorized dissemination of personal, proprietary or confidential information about us or our customers or other third parties could expose customers' private information. Such breaches could expose customers to the risk of financial harm or identity theft or expose us or other third parties to a risk of loss or misuse of this information, result in litigation and potential liability for us, damage our brand and reputation or otherwise harm our business. Any of these disruptions or breaches of security could have a material adverse effect on our business, regulatory compliance, financial condition and results of operations.

We use internally developed and licensed technology systems to manage various aspects of clinical trials and failures of these systems, including errors in design, programming or validation, could adversely affect our business.

We develop, maintain and license software as a service and application solutions alongside licensed technology systems to implement and manage various aspects of clinical trials. These systems are used in clinical trial randomization, investigational product supply management, DCT execution and other clinical trial functions. These systems often involve integrations with third party systems. Incorrect design, programming or validation of these systems could lead to substantial data integrity or patient safety issues potentially resulting in the invalidation of the clinical trial and/or claims against us and could otherwise adversely affect our financial results.

Failure to keep pace with rapid technological changes could make our services less competitive or obsolete.

The biopharmaceutical industry generally, and the drug development services industry more specifically, is subject to increasingly rapid technological changes. Our customers, competitors and other businesses might acquire

or develop technologies or services that are more effective or commercially attractive than our current or future technologies or services or that render our technologies or services less competitive or potentially obsolete. If competitors acquire or introduce superior technologies or services and we cannot procure or develop these technologies or services or enhance ours in a timely manner to remain competitive, our competitive position, and in turn our business, results of operations, financial condition and/or cash flows may be materially adversely affected.

Issues in the development and/or use of AI may result in reputational harm, liability or adversely affect our business, financial condition or results of operations.

AI is an emerging technology that is fundamentally impacting and expected to further impact the clinical research industry. In 2024, we continued to develop and deploy AI and machine learning ("ML") technologies that are intended to drive speed, agility, quality and enhanced patient safety in clinical research, and we are exploring ways to incorporate AI into our offerings when appropriate and beneficial. This AI may be developed by us or others. We expect these elements of our business to increase over time. AI presents risks and challenges that could affect its adoption, and therefore our business. AI algorithms may be flawed. Datasets may be insufficient or contain biased information. Content generated by AI systems may be offensive, illegal, or otherwise harmful. Ineffective or inadequate AI development or deployment practices by us or others could result in incidents that impair the acceptance of AI solutions or cause harm to individuals or society. These deficiencies and other failures of AI systems could subject us to competitive harm, regulatory action, legal liability, and brand or reputational harm. Some AI scenarios present ethical issues or may have broad impacts on society. We have developed policies governing the use of AI to help protect against such harm, but such policies may not be adequate to address all of the foregoing risks. Additionally, new laws regulating AI may reduce the ability to use AI within our business or reduce the value of our investments in technology. If we enable or offer AI solutions that have unintended consequences or are controversial because of their impact on human rights, privacy, employment, or other social issues, we may experience brand or reputational harm that could adversely affect our business, financial condition or results or operations.

Risks Relating to Legal Matters

Failure to comply with the contractual requirements of our agreements with customers or third-party service providers could result in claims and/or remedies against us and have a material adverse effect on us and our reputation could be harmed.

Our contracts with our pharmaceutical and medical device customers span a wide range of clinical trial services and solutions. These services are complex and often involve the integration of third parties. Our customer contracts contain numerous requirements and obligate us to perform our services in accordance with applicable laws and regulations, standard operating procedures, and key performance indicators in certain situations. Our agreements with third party service providers establish responsibilities for performance as their customer, including payment, confidentiality, and intellectual property provisions. If we or our third-party service providers fail to perform according to these requirements, as applicable, it could harm our reputation, cause the termination of existing contracts, and impair our ability to win or secure future contracts. Customers or third-party service providers may also bring claims for damages or seek other remedies as a result of our noncompliance. Due to the overall cost of clinical trials, our noncompliance with contractual obligations could result in substantial monetary claims. In addition, our failure to perform, or failure of our third party-service providers to perform, could raise concerns among customers about the quality of services provided and our ability to deliver services, which could harm our reputation and impact our ability to acquire new business or result in termination of existing contracts. Any of these actions could have a material adverse effect on our business, regulatory compliance, financial condition and results of operations, and future prospects.

Contract research services in the drug development industry create liability risks.

In contracting to work on drug development trials and studies, we face a range of potential liabilities, including:

- Errors or omissions that create harm to clinical trial participants during a trial or to consumers of a drug after the trial is completed and regulatory approval of the drug has been granted;
- General risks associated with clinical pharmacology facilities and mobile clinical services, including
 negative consequences from specimen collection and processing, the administration of drugs to clinical trial
 participants, or the professional malpractice of clinical pharmacology physicians, clinical pharmacology
 staff or mobile clinical services staff; and
- Errors and omissions during a trial or study that may undermine the usefulness of a trial or study, or data from the trial or study or that may delay the entry of a drug to the market.

We contract with investigators to conduct, and in our clinical research units we directly conduct, the clinical trials to test new drugs on clinical trial participants. These tests can create a risk of liability for personal injury or death to clinical trial participants resulting from negative reactions to the drugs administered or from professional malpractice by third party investigators or our staff conducting the clinical trials. We also contract with third parties to perform certain other services related to clinical trials and their inability to adequately perform the services in compliance with applicable laws and regulations or the terms of our agreements with them may create additional risk of liability.

We assume representative roles, including, but not limited to, European Union Legal Representative for Clinical Trials, U.K. Legal Representative for Clinical Trials, local clinical trial sponsor, and Qualified Person for Pharmacovigilance, in connection with the clinical trials we manage and these roles may create direct risks relating to patient claims, customer claims, or regulatory authority action.

While we endeavor to include in our contracts provisions entitling us to be indemnified and entitling us to a limitation of liability, these provisions are not always successfully obtained and, even if obtained, do not uniformly protect us against liability arising from certain of our own actions. We may be sued in the future by individuals alleging personal injury due to their participation in clinical trials and seeking damages from us under a variety of legal theories. Although we maintain the types and amounts of insurance we view as customary in the industries and countries in which we operate, if we are required to pay damages or incur defense costs in connection with any personal injury claim that is outside the scope of indemnification agreements we have with our clients or if our liability exceeds the amount of any applicable indemnification limits or available insurance coverage, our financial condition, results of operations and reputation could be materially and adversely affected. We maintain professional liability insurance. In the future, we may not be able to get adequate insurance for these types of risks at reasonable rates, and the coverage provided by such insurance may not be adequate for all claims made and such claims may be contested by applicable insurance carriers. We could be materially and adversely affected if we were required to pay damages or bear the costs of defending any claim that is not covered by a contractual indemnification provision, or in the event that a party which must indemnify us does not fulfill its indemnification obligations, or in the event that we are not successful in limiting our liability or in the event that the damages and costs exceed our insurance coverage or are excluded from coverage. We may also be required to agree to contract provisions with clinical trial sites or its customers related to the conduct of clinical trials, and we could be materially and adversely affected if we were required to indemnify a site or customer against claims pursuant to such contract terms. There can be no assurance that we will be able to maintain sufficient insurance coverage on acceptable terms.

Adverse results in material litigation matters could have a material adverse effect upon our business.

We may become subject in the ordinary course of business to material legal actions related to, among other things, commercial and contract disputes, data and privacy issues, professional liability, employee-related matters, and intellectual property disputes. Legal actions could result in substantial monetary damages as well as damage to our reputation with customers, which could have a material adverse effect upon our business.

We face risks arising from the restructuring of our operations.

From time to time, we have adopted restructuring plans to improve our operating efficiency through various means such as reduction of overcapacity, elimination of non-billable support roles or other realignment of resources. Restructuring presents significant potential risks of events occurring that could adversely affect us, including:

- actual or perceived disruption of service or reduction in service standards to clients;
- the failure to preserve important relationships and to resolve conflicts that may arise;
- · loss of sales as we reduce or eliminate staffing on non-core services;
- diversion of management attention from ongoing business activities; and
- the failure to maintain employee morale and retain key employees.

Further, any such restructuring would result in charges that, if material, could have a material adverse effect on our financial condition and our results of operations. In addition, we may incur certain unforeseen costs once any restructuring activities are implemented. Further, if we determine to effect any other restructuring, we can give no assurance that any projected cost reductions resulting from such restructuring activities will be achieved within the expected timeframe, or at all. Because of these and other factors, we cannot predict whether we will realize the purpose and anticipated benefits of these measures and, if we do not, our business and results of operations may be adversely affected.

Additionally, there may be delays in implementing the restructuring activities or a failure to achieve the anticipated levels of cost savings and efficiencies as a result of the restructuring activities, each of which could materially and adversely impact our business and results of operations. Further restructuring or reorganization activities may also be required in the future beyond what has been implemented, which could further enhance the risks associated with these activities.

The failure to successfully obtain, maintain and enforce intellectual property rights and defend against challenges to our intellectual property rights could adversely affect us.

Many of our services, products and processes rely on intellectual property, including patents, copyrights, trademarks and trade secrets. In some cases, that intellectual property is owned by another party and licensed to us, sometimes exclusively. The value of our intellectual property relies in part on our ability to maintain our proprietary rights to such intellectual property. If we are unable to obtain or maintain the proprietary rights to our intellectual property, if we are unable to prevent attempted infringement against our intellectual property, or if we are unable to defend against claims that we are infringing on another party's intellectual property, we could be adversely affected. These adverse effects could include us having to abandon, alter and/or delay the deployment of products, services or processes that rely on such intellectual property; having to procure and pay for licenses from the holders of intellectual property rights that we seek to use; and having to pay damages, fines, court costs, and attorney's fees in connection with intellectual property litigation.

Changes in our tax rates, the adoption of new U.S. or international tax legislation, or exposure to additional tax liabilities may adversely impact our financial results.

We are subject to taxes in the U.S. and foreign jurisdictions. Our provision for income taxes is based on a jurisdictional mix of earnings, statutory tax rates and enacted tax rules, including transfer pricing. Due to economic and political conditions, tax rates in various jurisdictions may be subject to significant change. As a result, our future effective tax rates could be affected by changes in the mix of earnings in countries with differing statutory tax rates, changes in the valuation of deferred tax assets and liabilities, or changes in tax laws or their interpretation. These changes may adversely impact our effective tax rate and harm our financial position and results of operations.

We are subject to examination by the IRS and other domestic and foreign tax authorities and government bodies. We regularly assess the likelihood of adverse outcomes resulting from these examinations to determine the adequacy of our income tax and other tax reserves. If our reserves are not sufficient to cover these contingencies, such inadequacy could materially adversely affect our business, prospects, financial condition, operating results, and cash flows.

Additionally, the Organization for Economic Cooperation and Development has issued certain guidelines regarding base erosion and profit shifting. As these guidelines continue to be formally adopted by separate taxing jurisdictions, they may have an impact on our tax rate and the way in which we operate.

We are subject to continuing contingent liabilities as a result of the Spin, including potential indemnification liabilities to Labcorp, and these liabilities could materially and adversely affect our business, financial condition, results of operations, and cash flows.

As a result of the Spin, there are several significant areas where the liabilities of Labcorp became our obligations. Our separation and distribution agreement with Labcorp provides for indemnification obligations designed to make us financially responsible for substantially all liabilities that may exist relating to our business, whether incurred prior to or after the Spin, and whether known or unknown at the time of the Spin, as well as those obligations of Labcorp assumed by us pursuant to the separation and distribution agreement. As we are required to indemnify Labcorp under the circumstances set forth in the separation and distribution agreement, or meaningful unknown liabilities surface, we may be subject to substantial liabilities.

In addition, provisions of law may impose certain of Labcorp's liabilities on us. For example, under the Code and the related rules and regulations, each corporation that was a member of the Labcorp consolidated U.S. federal income tax group during a taxable period or portion of a taxable period ending on or before the effective date of the Spin is severally liable for the U.S. federal income tax liability of the Labcorp consolidated U.S. federal income tax group for that taxable period. Consequently, if Labcorp is unable to pay the consolidated U.S. federal income tax liability for a pre-Spin period, we could be required to pay the amount of such tax, which could be substantial and in excess of the amount allocated to us under the tax matters agreement. Similar rules may apply for state, local, and non-U.S. tax purposes. Other provisions of law establish similar liability for other matters, including U.S. federal laws governing tax-qualified pension plans, as well as other contingent liabilities.

Labcorp has indemnified us for certain liabilities. However, there can be no assurance that the indemnity will be sufficient to insure us against the full amount of such liabilities, or that Labcorp's ability to satisfy its indemnification obligations will not be impaired in the future.

Pursuant to the separation and distribution agreement, Labcorp agreed to indemnify us for certain liabilities. However, third parties could seek to hold us responsible for any of the liabilities that Labcorp has agreed to retain, and there can be no assurance that the indemnity from Labcorp will be sufficient to protect us against the full

amount of such liabilities, or that Labcorp will be able to fully satisfy its indemnification obligations. Moreover, even if we ultimately succeed in recovering from Labcorp any amounts for which we are held liable, we may be temporarily required to bear these losses ourselves. If Labcorp is unable to satisfy its indemnification obligations, the underlying liabilities could have a material adverse effect on our business, financial condition, results of operations, and cash flows.

In addition, Labcorp's insurers may deny coverage to us for liabilities associated with occurrences prior to the Spin. Even if we ultimately succeed in recovering from such insurance providers, we may be required to temporarily bear such loss of coverage.

Risks Relating to Financial Matters

We bear financial risk for contracts that, including for reasons beyond our control, may be underprized, subject to cost overruns, delayed, or terminated or reduced in scope.

We have many contracts that provide for services on a fixed-price or fee-for-service with a cap basis and they may be terminated or reduced in scope either immediately or upon notice. Cancellations may occur for a variety of reasons, including:

- failure of products to satisfy safety requirements;
- unexpected or undesired results of the products;
- insufficient clinical trial subject enrollment;
- insufficient investigator recruitment;
- a customer's decision to terminate the development of a product or to end a particular study; and
- our failure to perform our duties properly under the contract.

We bear the financial risk if these contracts are underpriced or if contract costs exceed estimates. Such underpricing or significant cost overruns could have an adverse effect on our business, results of operations, financial condition and cash flows. Although our contracts often entitle us to receive the costs of winding down the terminated projects, as well as all fees earned up to the time of termination, the loss, reduction in scope or delay of a large contract or the loss, delay or conclusion of multiple contracts could materially adversely affect us.

Our revenues depend on the pharmaceutical, biotechnology and medical device industries.

Our revenues depend greatly on the expenditures made by the pharmaceutical, biotechnology and medical device industries in R&D. In some instances, these companies are reliant on their ability to raise capital in order to fund their R&D projects. These companies are also reliant on reimbursement for their products from government programs and commercial payers. Accordingly, economic factors and industry trends affecting our customers in these industries may also affect us. If these companies were to reduce the number of R&D projects they conduct or outsource, whether through the inability to raise capital, reductions in reimbursement from governmental programs or commercial payers, industry trends, economic conditions or otherwise, we could be materially adversely affected.

Foreign currency fluctuations could have an adverse effect on our business and our planned use of financial instruments to limit our exposure to currency fluctuations could expose us to risks and financial losses that may adversely affect our financial condition, liquidity and results of operations.

We have business and operations outside the U.S. and derive a significant portion of our revenues from international operations. Since our consolidated and combined financial statements are denominated in U.S. dollars, fluctuations in exchange rates from period to period will have an impact on reported results. In addition, we may

incur costs in one currency related to our services or products for which we are paid in a different currency. To reduce our exposure to currency exchange fluctuations, we may from time to time enter into, for these or other purposes, financial swaps, or hedging arrangements, with various financial counterparties. In addition to any risks related to the counterparties, there can be no assurances that our hedging activity will be effective in insulating us from the risks associated with the underlying transactions, that we would not have been better off without entering into these hedges, or that we will not have to pay additional amounts upon settlement. As a result, factors associated with international operations, including changes in foreign currency exchange rates and our hedging activities, could significantly affect our results of operations, financial condition and cash flows.

Our debt and debt covenant requirements may limit cash flow available to invest in the ongoing needs of our business.

We have an aggregate principal amount of indebtedness of approximately \$1,142.0 million, which consists of borrowings under senior secured term loan facilities and senior secured notes. We also have borrowing capacity in the form of a \$450.0 million senior secured revolving credit facility, from which we have borrowed and repaid \$826.5 million during the year ended December 31, 2024, and an accounts receivable securitization program from which \$300.0 million of receivables were sold for net proceeds of \$297.9 million during the year ended December 31, 2024. Under this program, Fortrea Inc. conveys receivable balances to a wholly-owned, bankruptcy-remote special purpose entity ("SPE"), who in turn may sell receivables to a third-party financial institution in exchange for cash. The Company entered into this three-year, \$300.0 million program on May 6, 2024.

Our level of debt could have important consequences. For example, it could:

- require us to dedicate a substantial portion of our cash flow from operations to the payment of debt service, reducing the availability of our cash flow to fund working capital, capital expenditures, acquisitions, and other general corporate purposes;
- increase our vulnerability to adverse economic or industry conditions;
- limit our ability to access debt markets and obtain additional financing in the future to enable us to react to changes in our business; or
- place us at a competitive disadvantage compared to businesses in our industry that have less debt.

As a result of the debt we have incurred, it may be difficult for the Company to incur additional debt should the business require it. This will increase the riskiness of our business and of an investment in our common stock.

Any failure to meet required payments on our debt, or failure to comply with any covenants in the instruments governing our debt, could result in an event of default under the terms of those instruments and a downgrade to our credit ratings. A downgrade in our credit ratings could increase our borrowing costs for incremental debt. In the event of a default, the holders of our debt could elect to declare all the amounts outstanding under such instruments to be due and payable. Any default under the agreements governing our debt and the remedies sought by the holders of such debt could render us unable to pay principal and interest on our debt.

We may not be able to access the capital and credit markets on terms that are favorable to us, or at all.

The capital and credit markets may experience extreme volatility or disruptions that may lead to uncertainty and liquidity issues for both borrowers and investors. As noted above, we have incurred indebtedness as of December 31, 2024, in an aggregate principal amount of approximately \$1,142.0 million, which consists of borrowings under senior secured term loan facilities and senior secured notes. We also have available \$450.0 million under a senior secured revolving credit facility as of the year ended December 31, 2024. In the event of adverse capital and credit market conditions, we may be unable to obtain capital market financing on favorable terms, or at all, and changes in credit ratings issued by nationally recognized credit-rating agencies could adversely affect our

ability to obtain capital market financing and the cost of such financing. Any of these risks could have a material adverse effect on our business, results of operations, financial condition and cash flows.

As a result of our failure to timely file a periodic report with the SEC in 2024, we are not eligible to use a Form S-3 registration statement. Our eligibility to use a Form S-3 registration statement may not be restored until June 1, 2025, and then only if we have not had any other filing delinquency that would preclude Form S-3 eligibility and satisfy all other requirements for Form S-3 eligibility. During any period when we are not eligible to use Form S-3, our capital raising ability may be impaired. Under these circumstances, we will be required to use a registration statement on Form S-1 to register securities with the SEC, which could hinder our ability to act quickly in raising capital to take advantage of market conditions and may increase our cost of raising capital. Further, the expenses associated with raising capital using Form S-1 are generally greater than those associated with using Form S-3.

We depend on a variety of U.S. and international financial institutions to provide us with banking services. The default or failure of one or more of the financial institutions that we rely on may adversely affect our business and financial condition.

We maintain the majority of our cash and cash equivalents in accounts with major U.S. and international financial institutions, and our deposits at certain of these institutions exceed insured limits. Market conditions can impact the viability of these institutions. In the event of failure of any of the financial institutions where we maintain our cash and cash equivalents, there can be no assurance that we would be able to access uninsured funds in a timely manner or at all. Additionally, bank payment processes could become unavailable which could temporarily impact our ability to conduct business with suppliers and pay our employees on a timely basis. Any inability to access or delay in accessing these funds could adversely affect our business and financial condition.

Our historical combined financial information is not necessarily indicative of our future financial condition, results of operations, or cash flows nor does it reflect what our financial condition, results of operations, or cash flows would have been as an independent public company during the periods presented.

The historical combined financial information we have included in this annual report does not necessarily reflect what our financial condition, results of operations, or cash flows would have been as an independent public company during the periods presented and is not necessarily indicative of our future financial condition, future results of operations, or future cash flows. This is primarily a result of the following factors:

- our historical combined financial results reflect allocations of expenses for services historically provided by Labcorp, and may not fully reflect the increased costs associated with being an independent public company, including significant changes to our cost structure, management, financing arrangements, and business operations as a result of our Spin from Labcorp;
- our working capital and capital expenditure requirements historically have been satisfied as part of Labcorp's corporate-wide capital access, capital allocation, and cash management programs; our debt structure and cost of debt and other capital may be significantly different from that reflected in our historical combined financial statements; and
- the historical combined financial information may not fully reflect the effects of certain liabilities that have been incurred or assumed by us and may not fully reflect the effects of the assets that have been transferred to, and liabilities that have been assumed by, Labcorp.

Risks Relating to General Matters

General or macro-economic factors in the U.S. and globally may have a material adverse effect upon us, and a significant deterioration in the economy could negatively impact our services, cash collections, profitability and the availability and cost of credit.

Our operations are dependent upon ongoing demand for our services by pharmaceutical, biotechnology and medical device companies and others. A significant downturn in the economy could negatively impact the demand for our services, as well as the ability of customers to pay for services rendered. In addition, uncertainty in the credit markets could reduce the availability of credit and impact our ability to meet our financing needs in the future.

Any deterioration in the macro-economic economy or financial services industry could lead to losses or defaults by our partners or vendors, which in turn, could have a material adverse effect on our current and/or projected business operations and results of operations and financial condition. For example, a partner may fail to make payments when due, default under their agreements with us, become insolvent or declare bankruptcy, or a vendor may determine that it will no longer deal with us as a customer. In addition, a partner or vendor could be adversely affected by any of the liquidity or other risks that are described above as factors that could result in material adverse impacts on us, including but not limited to delayed access or loss of access to uninsured deposits or loss of the ability to draw on existing credit facilities involving a troubled or failed financial institution. Any partner or vendor bankruptcy or insolvency, or the failure of any partner to make payments when due, or any breach or default by a partner or vendor, or the loss of any significant vendor relationships, could result in material losses to us and may have a material adverse impact on our business.

Unfavorable labor environments, work stoppages, works council negotiations, or failure to comply with labor or employment laws could adversely affect our operations and have a material adverse effect on our business.

We are subject to employment and labor laws and unionization activity in the U.S. Similar employment and labor obligations exist across other countries in which we conduct business, including appropriate engagement with unions, works councils, and other employee representative bodies. Disputes with regard to the terms of labor agreements or obligations for consultation, potential inability to negotiate acceptable contracts with these unions, unionization activity, or a failure to comply with labor or employment laws could result in, among other things, labor unrest, strikes, work stoppages, slowdowns by the affected workers, fines and penalties. If any of these events were to occur, or other employees were to become unionized, we could experience a significant disruption of our operations or higher ongoing labor costs, either of which could have a material adverse effect on our business. Additionally, future labor agreements, or renegotiation of labor agreements or provisions of labor agreements, or changes in labor or employment laws, could compromise our service reliability and significantly increase our costs, which could have a material adverse effect on our business. Also, we may incur substantial additional costs and become subject to litigation and enforcement actions if we fail to comply with legal requirements affecting our workforce and labor practices, including laws and regulations related to wage and hour practices, Office of Federal Contract Compliance Programs compliance, and unlawful workplace harassment and discrimination.

Failure to establish and maintain effective internal control over financial reporting in accordance with Section 404 of the Sarbanes-Oxley Act could materially and adversely affect us.

As a public company, we are subject to the reporting requirements of the Exchange Act, the Sarbanes-Oxley Act, and the Dodd-Frank Wall Street Reform and Consumer Protection Act of 2010 and are required to prepare our financial statements according to the rules and regulations required by the SEC. In addition, the Exchange Act requires that we file annual, quarterly, and current reports. Our failure to prepare and disclose this information in a timely manner or to otherwise comply with applicable law could subject us to penalties under federal securities laws, expose us to lawsuits, and restrict our ability to access financing. In addition, the Sarbanes-Oxley Act requires that, among other things, we establish and maintain effective internal controls and procedures for financial reporting and disclosure purposes. Beginning with this Annual Report on Form 10-K, the applicable sections of Section 404 of the Sarbanes-Oxley Act require annual management assessments of the effectiveness of our internal control over financial reporting and a report by our independent registered public accounting firm on the effectiveness of internal control over financial reporting. Internal control over financial reporting is complex and may be revised over time to adapt to changes in our business, or changes in applicable accounting rules. We cannot provide assurance that our internal control over financial reporting will be effective in the future or that a material weakness will not be discovered with respect to a prior period for which we had previously believed that internal controls were effective, and in the past (as discussed in Item 9A to this Annual Report on Form 10-K), we have identified material weaknesses in our internal controls, which have since been remediated. We cannot assure you that the measures we have taken to date, or any measures we may take in the future, will be sufficient to avoid potential future material weaknesses and the existence of future material weaknesses in our internal control over financial reporting could have a material adverse effect on our business or our reputation.

Operations may be disrupted and adversely impacted by the effects of adverse weather, other natural disasters, geopolitical events, public health crises, and other events outside of our control.

Natural disasters, such as adverse weather, fires, floods and earthquakes; power shortages and outages; geopolitical events, such as terrorism, war, political instability, political unrest, including the current conflicts in Ukraine and the Middle East or other conflicts; criminal activities; public health crises; and other disruptions or events outside of our control or the escalation or expansion of any of the same, could delay or disrupt our ability to conduct clinical trials or other business, endanger our personnel, damage our facilities or cause other project delays or loss of clinical trial materials or results. Long-term disruptions in the infrastructure and operations caused by such events (particularly involving locations in which we have operations, which would be difficult to replace in a short period of time), could have a material adverse effect on our financial condition, results of operations, and cash flows.

Our increasing focus on environmental, social, governance, and other sustainability matters could increase our costs, and inaction could harm our reputation and adversely impact our financial results.

There has been increasing public focus by investors, customers, environmental and social activists, the media and governmental and nongovernmental organizations on a variety of environmental, social, governance, and other sustainability matters. As an organization, we understand the importance of our role in lessening our environmental footprint and supporting positive societal impact. In light of the importance of this to our culture, as well as internal and external stakeholders, if we are not effective in addressing environmental, social, governance, and other sustainability matters affecting our business, or setting and meeting relevant sustainability goals, our reputation and financial results may suffer. We may experience increased costs in order to execute upon our sustainability goals and measure achievement of those goals, which could have an adverse impact on our business and financial condition.

In addition, this emphasis on environmental, social, governance, and other sustainability matters has resulted and may result in the adoption of new laws and regulations, including new reporting requirements. Compliance with future legislation could impose additional requirements on us that may be costly. If we fail to comply with new and existing laws, regulations, or reporting requirements, our reputation and business could be adversely impacted.

Risks Relating to Ownership of Our Common Stock

The market price and trading volume of our common stock may be volatile and investors may lose all or part of their investments in Fortrea common stock.

We cannot predict the prices at which shares of our common stock may trade. The market price of Fortrea common stock could fluctuate significantly due to a number of factors, many of which are beyond our control, including:

- fluctuations in our quarterly or annual earnings results or those of other companies in our industry;
- the financial projections we may provide to the public, any changes in those projections, or our failure to meet those projections;
- failures of our results of operations to meet the estimates of securities analysts or the expectations of our stockholders, or changes by securities analysts in their estimates of our future earnings;
- announcements by us or our customers, suppliers, or competitors;
- changes in laws or regulations which adversely affect our industry or us;
- general economic, industry, and stock market conditions;
- future sales of our common stock by our stockholders;
- future issuances of our common stock by us;
- · our ability or willingness to pay dividends in the future; and
- the other factors described in these "Risk Factors" and other parts of this Annual Report on Form 10-K.

Anti-takeover provisions in our charter documents and Delaware law could discourage, delay, or prevent a change in control over us and may affect the trading price of our common stock.

Our Amended and Restated Certificate of Incorporation and Amended and Restated Bylaws include a number of provisions that may discourage, delay, or prevent a change in our management or control over us that stockholders may consider favorable. For example, our Amended and Restated Certificate of Incorporation and Amended and Restated Bylaws:

- authorize the issuance of "blank check" preferred stock that could be issued by our board of directors to thwart a takeover attempt;
- until the annual meeting of stockholders to be held in 2028, provide for the division of our board of
 directors into three classes serving staggered three-year terms, with one class being elected each year,
 which may tend to discourage a third party from making a tender offer or otherwise attempting to obtain
 control of us because it generally makes it more difficult for stockholders to replace a majority of our board
 of directors:
- not permit cumulative voting in the election of directors, which limits the ability of minority stockholders to elect director candidates;
- provide that vacancies on our board of directors, including newly-created directorships, may be filled only
 by a majority vote of directors then in office;
- prohibit stockholders from nominating director candidates for inclusion in proxy material;
- prohibit stockholders from calling special meetings of stockholders;

- prohibit stockholder action by written consent, thereby requiring all actions to be taken at a meeting of the stockholders;
- establish advance notice requirements for nominations for election to our board of directors or for proposing matters that can be acted upon by stockholders at stockholder meetings; and
- until the annual meeting of stockholders to be held in 2028, require the approval of holders of at least seventy-five percent (75%) of the outstanding shares of our common stock, voting together as a single class, to amend certain provisions of our Amended and Restated Bylaws and certain provisions of our Amended and Restated Certificate of Incorporation.

These provisions may prevent our stockholders from receiving the benefit from any premium to the market price of our common stock offered by a bidder in a takeover context. Even in the absence of a takeover attempt, the existence of these provisions may adversely affect the prevailing market price of our common stock if the provisions are viewed as discouraging takeover attempts in the future.

Our Amended and Restated Certificate of Incorporation and Amended and Restated Bylaws may also make it difficult for stockholders to replace or remove our management. These provisions may facilitate management entrenchment that may delay, deter, render more difficult, or prevent a change in our control, which may not be in the best interests of our stockholders.

Investors' percentage of ownership of us may be diluted in the future.

An investor's percentage ownership of Fortrea common stock may be diluted because of future equity issuances for acquisitions, capital market transactions or otherwise, including any equity awards that we will grant to our directors, officers and employees. Our employees have stock-based awards that correspond to shares of Fortrea common stock. Such awards will have a dilutive effect on our earnings per share, which could adversely affect the market price of Fortrea common stock. From time to time, we will issue additional stock-based awards to our employees under our employee benefits plans.

We have not paid any dividends on our common stock and we do not have any current plans to pay dividends, consequently, investors' ability to achieve a return on an investment in Fortrea common stock will depend on appreciation in the price of our common stock.

We do not currently pay dividends on our common stock and we do not plan to pay any dividends in the foreseeable future. In the absence of a dividend, the success of an investment in shares of our common stock depends upon any future appreciation in their value. There is no guarantee that shares of our common stock will appreciate in value.

Securities or industry analysts may not publish favorable research about our business and our stock price and trading volume could decline.

The trading market for our common stock depends in part on the research and reports that securities or industry analysts publish about us or our business. If one or more of these securities analysts downgrades our stock or publishes unfavorable research about our business, our stock price would likely decline. If one or more of these analysts ceases coverage of us or fails to publish reports on us regularly, demand for our common stock could decrease, which could cause our common stock price or trading volume to decline.

Actions of activist stockholders could impact the pursuit of our business strategies, cause us to incur substantial costs, divert our management's attention and resources, and adversely affect our business, results of operations, liquidity, financial condition, and the trading price of our common stock.

While we value constructive input from investors and regularly engage in dialogue with our stockholders, and we welcome their views and opinions regarding strategy and performance, we may be subject to actions or proposals from activist stockholders that may not align with our business strategies or the interests of our other stockholders, and our board and our management are committed to acting in the best interests of all of our stockholders. Accordingly, there is no assurance that the actions taken by our Board of Directors and our management in seeking to maintain constructive engagement with certain stockholders will be successful in preventing the occurrence of stockholder activist campaigns. We have been subject to stockholder activism and may be subject to such activism in the future, which could result in substantial costs and divert management's and our board's attention and resources from our business. For example, we entered into a Cooperation Agreement, dated February 21, 2025 (the "Cooperation Agreement"), with Starboard Value LP ("Starboard"), an activist investor, and certain of its affiliates, regarding certain changes to the composition of our board, including the appointment of an independent director, Erin Russell, and an option for Starboard to appoint an additional Starboard employee to our board, subject to the terms and conditions set out in the Cooperation Agreement. Responding to actions by activist stockholders, such as potential nominations of candidates for election to our board of directors or other special requests may disrupt our business and divert the attention of management and employees. In addition, any perceived uncertainties as to our future direction resulting from such a situation could result in the loss of potential business opportunities, be exploited by our competitors, cause concern to our current or potential customers and make it more difficult to attract and retain qualified personnel and business partners, any of which could negatively impact our business. Stockholder activism could result in substantial costs. In addition, actions of activist stockholders may cause significant fluctuations in our stock price based on temporary or speculative market perceptions or other factors that do not necessarily reflect the underlying fundamentals of our business.

ITEM 1B. UNRESOLVED STAFF COMMENTS

None.

ITEM 1C. CYBERSECURITY

Cybersecurity

Cybersecurity Risk Management Program and Strategy

Our cybersecurity risk management program (the "Cybersecurity Risk Management Program") was designed to identify, manage, mitigate, and respond to ongoing cybersecurity threats and associated risks and is responsible for their escalation to the Board of Directors when determined to be material. The underlying controls utilized by these programs are based on industry recognized best practices and standards for cybersecurity and information technology which include the National Institute of Standards and Technology (NIST) Cybersecurity Framework

(CSF) and the International Organization for Standardization (ISO) 27001:2022 Information Security Management Systems Requirements.

The Cybersecurity Risk Management Program is administered through two primary channels: (i) Fortrea led cybersecurity services and capabilities, and (ii) trusted third-party partners delivering cybersecurity services overseen by our Cybersecurity leadership team. Both channels combined deliver the entire Cybersecurity Program, which includes key items such as:

Cybersecurity risk management program, including, but not limited to, the following:

- Risk assessment activities/analyses
- Risk Committee oversight, documentation, escalation
- Reporting of risk issues deemed material to our Audit Committee of the Board of Directors

Global Cybersecurity services, including, but not limited to, the following:

- 24x7 Security Operations and Incident Response
- Identity Access Management support and governance
- Security Architecture oversight and guidance
- Governance, Risk and Compliance ("GRC") functions such as third-party risk management, cybersecurity policies, training, and awareness
- Annual and independent penetration testing and vulnerability scanning activities conducted by trusted third parties

Third party risk management, including, but not limited to, the following:

Periodic third-party reviews and assessments measuring cybersecurity services capability and maturity.

Cybersecurity risks are identified and documented by our cybersecurity team leadership, presented, and reviewed with the Fortrea Cybersecurity Risk Management Committee (the "Risk Committee") as noted in the Governance of Cybersecurity section below. The Risk Committee, in conjunction with business stakeholders as required, evaluates risks which are presented to them to determine materiality. Cybersecurity risks deemed material are then formally agreed upon as items to be reported by the Chief Information Security Officer ("CISO") to the Audit Committee.

We have established plans to conduct periodic reviews and tabletop exercises to test various processes for preparedness in the event of a critical cybersecurity incident as well as include cybersecurity risk within our Enterprise Risk Management Framework. As part of our overall risk management strategy, we have secured comprehensive cyber insurance coverage. We regularly review and update our cybersecurity insurance coverage to align with the evolving nature of cyber threats and industry standards.

Fortrea will continue to leverage our internal audit department to provide independent reviews and recommendations to enhance Fortrea's ability to manage risks effectively, as well as pursue external certifications. Although unknown cybersecurity risks could materialize, including in connection with the implementation of independent systems following the Spin, we are not aware of any disclosures at this time which would be considered material risks and associated with cybersecurity threats or incidents. Refer to Part I, Item 1A. "Risk Factors" of this Annual Report on Form 10-K for further discussion of cybersecurity risks.

Governance of Cybersecurity

The Fortrea Audit Committee has been authorized by the Board of Directors to oversee risks from cybersecurity threats. We have established a Risk Committee chaired by the CISO and chartered to determine and execute the processes for the identification and management of material cybersecurity risks. The Risk Committee is comprised of cross-functional executive leaders who can assess materiality impact and are accountable for materiality disclosure. The CISO is responsible for reporting on the state of cybersecurity to the Audit Committee on a quarterly basis, including those risks deemed material by the Risk Committee.

Our CISO has more than 25 years of experience building and leading cybersecurity programs for global healthcare and retail companies. The cybersecurity leadership team reporting to the CISO is comprised of leaders with skills in cybersecurity risk management, cybersecurity architecture, identity and access management, and cybersecurity operations and engineering. Their experience and certifications are commensurate with their roles.

ITEM 2. PROPERTIES

Our Company's corporate headquarters are located in Durham, North Carolina. As of December 31, 2024, all of our facilities are leased, and include 73 operating facilities located in 41 countries. Most of our facilities consist solely of office space. We lease approximately 900,000 square feet of general office and pharmacology clinic space with leases generally expiring through 2030. Our most significant leases are located in India, the United States, China, Japan, and the United Kingdom. The table below summarizes certain information as to principal operating and administrative facilities as of December 31, 2024.

Location	Square Footage	Nature of Occupancy
Leeds, United Kingdom	71,577	Leased
Bangalore, India	160,295	Leased
Dallas, United States	58,806	Leased
Daytona Beach, United States	163,410	Leased
Durham, United States	39,822	Leased
Madison, United States	48,609	Leased
Tokyo, Japan	15,275	Leased
Pune, India	41,229	Leased
Shanghai, China	27,988	Leased

All of our primary facilities have been built or improved for the purpose of providing clinical development services. We believe that these existing facilities are suitable and adequate and will provide sufficient capacity for our currently foreseeable level of operations. We believe that if we were unable to renew a lease or if a lease were to be terminated on any of the facilities we presently lease, we could find alternate space at competitive market rates and readily relocate our operations to such new locations without material disruption to our operations.

ITEM 3. LEGAL PROCEEDINGS

We are involved from time to time in various claims and legal actions, including investigations, disputes, litigation, and regulatory matters, arising in the ordinary course of business. Some of these actions involve claims that are substantial in amount. These matters may be threatened or commenced by various parties, including customers, current or former employees, vendors, study participants, government agencies, or others, and include, but are not limited to, commercial and contract disputes, intellectual property disputes, professional liability claims, employee-related matters, and inquiries, including subpoenas and other civil investigative demands. The outcomes of such proceedings are inherently unpredictable and subject to significant uncertainties. When we determine that we have meritorious defenses to any claims asserted, we defend ourselves vigorously; however we also consider and

enter into discussions regarding settlement of disputes, and may enter into settlement agreements, if in management's judgment, it is in the best interests of our Company to do so. In accordance with FASB Accounting Standards Codification Topic 450 "Contingencies," we establish reserves for claims and legal actions when those matters present loss contingencies that are both probable and estimable. When loss contingencies are not both probable and estimable, we do not establish reserves.

We believe that we are in compliance in all material respects with all statutes, regulations, and other requirements applicable to our clinical development services. The clinical development industry is, however, subject to extensive regulation, and the courts have not interpreted many of the applicable statutes and regulations. Therefore, the applicable statutes and regulations could be interpreted or applied by a prosecutorial, regulatory, or judicial authority in a manner that would adversely affect us. Potential sanctions for violation of these statutes and regulations include significant civil and criminal penalties, fines, the loss of various licenses, certificates and authorizations, and additional liabilities from third-party claims.

Based on currently available information, we do not expect that any pending or threatened claim or legal action, either individually or in the aggregate, will have a material adverse effect on the business, our financial condition, results of operations, and/or our cash flows.

It was previously disclosed that there were dosing sequence errors in a customer's trial by a third-party vendor not associated with the Company. As part of working with this customer, the Company made concessions and provided discounts and other consideration to the customer in the amount of approximately \$12.5 million as part of a multi-party solution to facilitate the trials, of which \$3.8 million and \$8.7 million was recorded as a reduction of revenue for the years ended December 31, 2024 and 2023, respectively.

For the year ended December 31, 2024, the Company recorded legal expenses of \$2.2 million related to the settlement of legal matters initiated prior to the spin.

ITEM 4. MINE SAFETY DISCLOSURES

Not applicable.

PART II

ITEM 5. MARKET FOR REGISTRANT'S COMMON EQUITY, RELATED STOCKHOLDER MATTERS AND ISSUER PURCHASES OF EQUITY SECURITIES

Market Information

The Company's common stock, par value \$0.001 per share, or Common Stock, trades on the Nasdaq Stock Market LLC ("Nasdaq") under the symbol "FTRE."

Holders

On February 27, 2025, there were approximately 1,628 stockholders of record as reported by our transfer agent. Holders of record are defined as those stockholders whose shares are registered in their names in our stock records and do not include beneficial owners of common stock whose shares are held in the names of brokers, dealers or clearing agencies.

Dividend Policy

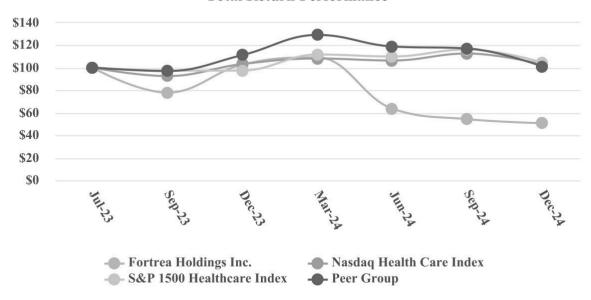
The Company intends to retain future earnings, if any, to finance the operation and expansion of our business and does not anticipate paying any cash dividends in the foreseeable future. Any future determination related to our dividend policy will be made at the discretion of our board of directors after considering our financial condition, results of operations, capital requirements, business prospects and other factors our board of directors deems relevant, and subject to any restrictions applicable to us contained in any future financing instruments.

Common Stock Performance

The following graph compares the cumulative total stockholder return of Fortrea's Common Stock with that of the Nasdaq Health Care Index, the S&P 1500 Health Care Index and our peer group ("Peer Group") as set forth below, for the period from July 1, 2023 (the effective date of the registration of FTRE Common Stock) to December 31, 2024. The Peer Group consists of Charles River Laboratories Inc., ICON plc, Medpace Holdings, Inc., IQVIA Holdings Inc. and Thermo Fisher Scientific Inc. The companies in our Peer Group are publicly traded companies that share similar business model characteristics to Fortrea, or provide services to similar customers as Fortrea. Many of these companies are also used by our compensation committee for purposes of compensation benchmarking.

The graph assumes that \$100.00 was invested on July 1, 2023 (first day of trading activity) and all dividends and other distributions were reinvested through the last trading day of fiscal 2024. Past performance is not necessarily indicative of future performance. The Nasdaq Health Care Index, the S&P 1500 Healthcare index and our Peer Group are included for comparative purposes only. They do not necessarily reflect management's opinion that these indices and our Peer Group are an appropriate measure of the relative performance of the stock involved, and they are not intended to forecast or be indicative of possible future performance of our common stock.

Total Return Performance



ITEM 6. [RESERVED]

ITEM 7. MANAGEMENT'S DISCUSSION AND ANALYSIS OF FINANCIAL CONDITION AND RESULTS OF OPERATIONS (in millions)

The following discussion and analysis is intended to provide a summary of significant factors relevant to the financial performance and condition of Fortrea Holdings Inc., which we refer to in this discussion and analysis as "Fortrea," the "Company," "our" and "we". Prior to the spin-off (the "Spin" or "the Separation"), Fortrea existed and functioned as part of Labcorp Holdings Inc., which we refer to in this discussion and analysis as "Labcorp" or "Former Parent." The following discussion and analysis of our financial condition and results of operations should be read in conjunction with our audited consolidated and combined financial statements and corresponding notes and other financial information included elsewhere in this Annual Report on Form 10-K. This discussion contains forward-looking statements that are based upon current expectations and are subject to uncertainty and changes in circumstances. Our actual results could differ materially from the results contemplated by these forward-looking statements due to a number of factors, including those discussed below and elsewhere in this Annual Report on Form 10-K, particularly in Part I, Item 1A. "Risk Factors." Actual results may differ materially from these expectations. See "Cautionary Statement Concerning Forward-Looking Statements."

Company Overview

Fortrea, a Delaware corporation incorporated on January 31, 2023, is a leading global contract research organization ("CRO") providing biopharmaceutical product and medical device development solutions to pharmaceutical, biotechnology and medical device customers. We offer customers highly flexible delivery models that include Full Service, Functional Service Provider ("FSP"), and Hybrid Service structures. We have a rich history of providing clinical development services for over 30 years across more than 20 therapeutic areas, first as Covance and later as Labcorp Drug Development. On June 30, 2023, we completed the Spin from Labcorp. We leverage our global scale, scientific and therapeutic expertise, clinical data insights, technology innovation, industry network and decades of experience as a standalone company and as a business unit prior to the Spin to deliver

tailored solutions to our customers. With what we believe is a distinctive market offering, Fortrea meets growing global demand for clinical development services.

Our team of approximately 15,500 employees conducts operations in approximately 100 countries and delivers comprehensive phase I-IV clinical trial management, clinical pharmacology, and consulting services for our customers. Our offering is scaled to deliver focused and agile solutions to customers globally, streamlining the biopharmaceutical product, and medical device development process.

Industry Outlook

For information about the industry outlook and markets that we operate in, refer to Part I, Item I. "Market Opportunity".

Separation from Labcorp

On June 30, 2023, we completed the Spin from Labcorp through a pro-rata distribution of one share of Fortrea common stock for every share of Labcorp common stock held at the close of business on the record date of June 20, 2023. Fortrea began to trade as a separate public company (NASDAQ: FTRE) on July 3, 2023.

Subsequent Event

Credit Agreement Amendment

On February 28, 2025, the Company entered into an amendment (the "Second Credit Amendment") to modify a financial covenant to provide the Company with additional flexibility under the Company's credit agreement dated as of June 30, 2023 and as amended on May 3, 2024 (the "Existing Credit Agreement"), by and among the Company, certain subsidiaries of the Company and Goldman Sachs Bank USA (as administrative agent and collateral agent), governing the Company's existing senior credit facility.

The Second Credit Amendment increased the Company's maximum quarterly Total Leverage Ratio (as defined in the Existing Credit Agreement) from 5.30:1.00 to 6.00:1.00 for the fiscal quarters ending on September 30, 2025 through June 30, 2026, decreasing to 5.75:1.00 for the fiscal quarter ending on September 30, 2026, further decreasing to 5.50:1.00 for the fiscal quarter ending on December 31, 2026, and reverting to 5.30:1.00 thereafter.

In consideration of this adjustment, the Company paid a fee to consenting lenders and has agreed during the covenant adjustment period to certain additional limitations with respect to investments, restricted payments and liens.

Incremental Independent Public Company Expenses

The consolidated and combined statements of operations include costs for certain centralized functions and programs provided and administered by Labcorp that were allocated to us in the periods presented prior to the Spin. These centralized functions and programs include, but are not limited to, legal, tax, treasury, risk management, sales expenses, IT, human resources, finance, supply chain, executive leadership and stock-based compensation.

These expenses were allocated to us based on direct usage when identifiable or, when not directly identifiable, on the basis of proportional net revenues or headcount or another reasonable driver, as applicable. We consider the basis on which the expenses have been allocated to reasonably reflect the utilization of services provided to, or the benefit received by, us during the periods presented. However, the allocations may not reflect the expenses we would have incurred as an independent company for the periods presented and may not be representative of future expenses that may be incurred. Actual costs that may have been incurred if we had been a standalone company

would depend on a number of factors, including the organizational structure, whether functions were outsourced or performed by employees, and strategic decisions made in areas such as IT and infrastructure. For a period following the Separation, however, some of these functions have been provided by Labcorp under the Transition Services Agreement.

The actual costs of services represented by these allocations may vary significantly from the amounts allocated to us in the accompanying financial statements.

Sale of Assets Relating to the Enabling Services Segment

On March 9, 2024, the Company, together with its wholly-owned subsidiary, Fortrea Inc. (the "Seller"), entered into an Asset Purchase Agreement (the "Purchase Agreement") with Endeavor Buyer LLC, an affiliate of Arsenal Capital Partners, pursuant to which the Seller agreed to sell, and to cause its affiliates to sell, certain assets relating to its Enabling Services Segment (the "Transaction"), including the sale of equity interests of Fortrea Patient Access Inc. and its subsidiaries and Endpoint Clinical, Inc. and its subsidiaries. The final adjusted purchase price for the Transaction was \$340.0, subject to customary purchase price adjustments, with \$295.0 paid at closing and \$45.0 to be paid upon achievement of certain transition-related milestones, which includes certain services provided through a Transition Services Agreement. The Transaction closed during the second quarter of 2024. Estimated proceeds of \$285.2, resulted in a loss on disposal of \$19.6, subject to further adjustment based on customary purchase price adjustments. The decision to sell such assets relating to the Enabling Services Segment represented a strategic shift that had a significant effect on the Company's results and operations and assets and liabilities for the periods presented. As a result, the Company has classified the assets related to the Enabling Services Segment as assets from discontinued operations and liabilities from discontinued operations on the consolidated balance sheet as of December 31, 2023. The operations of the Enabling Services Segment have been classified as income or loss from discontinued operations on the consolidated and combined statements of operations for all periods presented.

Backlog

Our backlog consists of anticipated future revenue from business awards that either have not started, or that are in process and have not been completed. Our backlog also reflects any cancellation or adjustment activity related to these awards. The average duration of our contracts will fluctuate from period to period based on the contracts comprising our backlog at any given time. The majority of our contracts contain early termination provisions that typically require notice periods ranging from 30 to 90 days. We adjust backlog for foreign currency fluctuations and exclude from backlog amounts that have been recognized as revenue in our statements of operations. Our backlog was \$7.7 billion as of December 31, 2024.

We do not believe that, as a sole measure, our backlog is a consistent indicator of future revenue because it has been, and likely will continue to be, affected by a number of factors, including the variable size and duration of projects, many of which are performed over several years, and changes to the scope of work during the course of projects. Additionally, projects may be canceled or delayed by the customer or regulatory authorities. We generally do not have a contractual right to the full amount of the contract award reflected in our backlog. If a customer cancels a contract, we generally will be reimbursed for the costs we have incurred. For more information about risks related to our backlog see "Risk Factors—Risks Relating to Our Business—Our backlog might not be indicative of our future revenues, and we might not realize all of the anticipated future revenue reflected in our backlog."

The following Management's Discussion and Analysis of Financial Condition and Results of Operations is intended to help you understand our results of operations for the years ended December 31, 2024, 2023 and 2022.

Results of Continuing Operations for the years ended December 31, 2024, 2023 and 2022

The following tables present the financial measures that management considers to be the most significant indicators of the Company's performance.

Revenues

	Yea	rs Ei	ided December 31,				
	2024		2023	2022	2024/2023 change	2023/2022 change	
Revenues	\$ 2,696.4	\$	2,842.5 \$	2,837.0	(5.1)%	0.2 %	

V----- E-- J--J D------- 21

The Company's revenues for the year ended December 31, 2024, were \$2,696.4, a decrease of 5.1% over revenues of \$2,842.5 in the corresponding period in 2023. The change in revenues was due to a decrease in organic revenues of 5.2%, partially offset by favorable foreign currency translation of 0.1%. The Company defines organic growth as the change in revenues excluding the year over year impact of acquisitions, divestitures and currency. The 5.2% decrease in organic revenues was driven by decreased pass through costs and lower service revenues resulting from the lower quantity of new business wins prior to the Spin, along with the slower backlog burn rate and the mix of mature and longer duration studies in our portfolio. The decrease was partially offset by an increase in revenue from clinical pharmacology services.

The Company's revenues for the year ended December 31, 2023, were \$2,842.5, an increase of 0.2% over revenues of \$2,837.0 in the corresponding period in 2022. The increase in revenues was due to organic growth of 0.1% and favorable foreign currency translation of 0.1%. The increase in organic revenues was primarily driven by an increase in pass through costs offset by the mix and quantity of new business wins prior to the Spin and by the impact of a prior year FSP cancellation.

Direct Costs, Exclusive of Depreciation and Amortization

	 Ye	ears E	nded Decembe	er 31,			
	2024		2023		2022	2024/2023 change	2023/2022 change
Direct costs	\$ 2,162.2	\$	2,251.9	\$	2,112.6	(4.0)%	6.6%
Direct costs as a % of	80.2%		79.2%		74.5%		

Direct costs consist primarily of payroll and related benefits for project-related employees, reimbursable expenses (pass through costs), transition services agreement costs, information technology costs, and other direct costs.

Direct costs decreased 4.0% in 2024 as compared with 2023 and increased as a percentage of revenues to 80.2% in 2024 as compared to 79.2% in 2023. The decrease in direct costs was primarily due to lower pass through costs as well as cost efficiencies gained from restructuring actions, which has better aligned our resource levels and geographic footprint with project requirements. These declines were partially offset by an increase in stock compensation and professional fees.

Direct costs increased 6.6% in 2023 as compared with 2022 and increased as a percentage of revenues to 79.2% in 2023 as compared to 74.5% in 2022. The increase in direct costs was primarily due to higher pass through costs, transition services agreement costs and personnel costs partially offset by the removal of Former Parent corporate allocations and carve-out adjustments Fortrea received prior to the Spin.

Selling, General and Administrative Expenses, Exclusive of Depreciation and Amortization

	 Yo	ears En	ded Decembe	er 31,			
	2024		2023		2022	2024/2023 change	2023/2022 change
Selling, general and							
administrative expenses	\$ 560.7	\$	448.1	\$	416.1	25.1%	7.7%

Selling, general and administrative expenses consist primarily of administrative payroll and related benefit charges, transition services agreement costs, information technology costs, other facility charges, advertising and promotional expenses, and administrative travel.

Selling, general and administrative expenses increased 25.1% in 2024 compared to 2023. The increase was primarily due to an increase in professional fees and other costs to support the exit of the Transition Services Agreement with Labcorp and personnel and information technology costs as a stand-alone company.

Selling, general and administrative expenses increased 7.7% in 2023 compared to 2022. The change in selling, general and administrative expenses was primarily due to an increase in personnel costs, credit loss provisions, transition service agreement costs and professional fees partially offset by elimination of prior year Former Parent corporate allocations and carve-out adjustments Fortrea received prior to the Spin.

Goodwill and Other Asset Impairments

		Yea	rs Ended De	cember 31,			
	2	2024	2023		2022	2024/2023 change	2023/2022 change
Goodwill and other asset							
impairments	\$	_	\$	— \$	9.8		(100.0)%

During 2022, the Company recorded intangible asset impairment charges of \$9.8. The Company concluded that the fair value was less than carrying value for one of its acquired technology related assets and recorded an asset impairment.

Depreciation Expense

	Yea	rs Ei	ided Decembei	. 31,			
	2024		2023		2022	2024/2023 change	2023/2022 change
Depreciation expense	\$ 24.5	\$	28.6	\$	23.0	(14.3%)	24.3%

The decrease in depreciation expense for 2024, as compared to 2023, was due to a decrease in depreciable property, plant and equipment, primarily IT assets. The increase in depreciation expense for 2023, as compared to 2022, was primarily due to the increase in of property, plant and equipment, primarily IT assets, as part of the Spin.

Amortization Expense

	 Yea	ırs Eı	nded December	· 31,			
	 2024		2023		2022	2024/2023 change	2023/2022 change
Amortization of intangibles							
and other assets	\$ 60.8	\$	60.7	\$	62.5	0.2 %	(2.9%)

The increase in amortization of intangibles and other assets in 2024, as compared to 2023, was not significant.

The decrease in amortization of intangibles and other assets in 2023, as compared to 2022, is primarily the result of the impairment of technology assets that occurred in the fourth quarter of 2022.

Restructuring and Other Charges

		Yea	ars En	ided Decembei				
		2024		2023		2022	2024/2023 change	2023/2022 change
Restructuring and other	' <u>'</u>							
charges	\$	50.1	\$	21.2	\$	25.9	136.3%	(18.1%)

During the years ended December 31, 2024, 2023 and 2022, the Company recorded net restructuring charges of \$50.1, \$21.2, and \$25.9, respectively, which are reflected within Restructuring and other charges in the consolidated and combined statements of operations. These charges are associated with Company actions to align resources and restructure certain operations which includes eliminating redundant positions and aligning resources and facilities for cost improvements and to meet customer requirements. In addition, in the fourth quarter of 2024, the Company approved a restructuring plan to streamline its operations and eliminate redundant positions. The Company recorded a restructuring charge of \$21.3 related to this 2024 plan, which relate primarily to severance benefits and are accounted for under ASC 712, Compensation - Nonretirement Postemployment Benefits. Actions under these restructuring plans are expected to continue through 2025.

Interest Expense

	 Yea	ars En	ded December	31,			
	2024		2023		2022	2024/2023 change	2023/2022 change
Interest expense	\$ 123.8	\$	69.7	\$	0.2	77.6 %	nm ¹

The increase in interest expense for year ended December 31, 2024, as compared with the corresponding period in 2023, is primarily due to the higher overall debt balance, and the write-off of \$12.2 of debt issuance costs associated with the pay down of debt in the quarter ended June 30, 2024, including the pay down of \$70.2 on term loan A and \$412.5 on term loan B.

The increase in interest expense for year ended December 31, 2023, as compared with the corresponding period in 2022, is primarily due to the incurrence of indebtedness in June 2023, consisting of borrowings under the senior secured term loan facilities and the senior secured notes.

Foreign Exchange Gain (Loss)

	Yea	rs En	ded Dec				
	2024		2023		2022	2024/2023 change	2023/2022 change
Foreign exchange gain (loss)	\$ (10.6)	\$		0.3	\$ (2.0)	nm	115.0%

63

¹ Not meaningful

The change in foreign exchange gain (loss) for the year ended December 31, 2024, as compared to the year ended December 31, 2023, changed primarily due to the relative weakening of the U.S. Dollar against the British Pound and the Euro.

The change in foreign exchange gain (loss) for the year ended December 31, 2023, as compared to the year ended December 31, 2022, was primarily due to the relative strengthening of the U.S. Dollar against the British Pound and the Euro, and the allocation of hedging losses from the Former Parent hedging program for 2023.

Other, net

	 Years	s Ended Dec	ember 31,			
	2024	2023		2022	2024/2023 change	2023/2022 change
Other, Net	\$ 21.3	\$	6.9 \$	2.1	208.7%	228.6%

E 1 1 D 1 24

The increase in other, net for the year ended December 31, 2024, as compared to year ended December 31, 2023, is primarily related to the recognition of a contingent consideration payment on a sale of a facility to a third party and income related to services provided under Transition Services Agreements.

The increase in other, net for the year ended December 31, 2023, as compared to year ended December 31, 2022, is primarily related to a gain on sale of assets sold in 2023.

Income Tax Expense

	 Yes	ars En	ded December	r 31,	
	 2024		2023		2022
Income tax (benefit) expense	\$ (3.5)	\$	1.2	\$	41.1
Income tax (benefit) expense as a % of income before tax	1.3%		(3.8%)		22.0 %

For the year ended December 31, 2024, the Company's effective tax rate was 1.3% compared to (3.8)% for the year ended December 31, 2023. The effective tax rate for the year ended December 31, 2024 was lower than the Company's statutory tax rate primarily due to an increase in the valuation allowance, non-deductible employee benefits, foreign earnings taxed at rates higher than the U.S. statutory rate and U.S. tax on foreign income inclusions, partially offset by the U.S. R&D credit and certain state tax benefits. The effective tax rate for the year ended December 31, 2023 was lower than the Company's statutory tax rate primarily due to foreign earnings taxed at rates higher than the U.S. statutory rate, U.S. tax on foreign income inclusions, the base erosion and anti-abuse tax ("BEAT") and non-deductible employee benefits, partially offset by the U.S. R&D credit and certain state tax benefits.

For the year ended December 31, 2023, the Company's effective tax rate was (3.8)% compared to 22.0% for the year ended December 31, 2022. The effective tax rate for the year ended December 31, 2022 was higher than the Company's statutory tax rate primarily due to foreign earnings taxed at rates higher than the U.S. statutory rate, U.S. taxes on foreign income inclusions and state taxes, partially offset by benefits for permanently non-deductible items, employee benefits, the U.S. R&D credit and certain state benefits.

The Organization for Economic Cooperation and Development has introduced new global minimum tax regulations, known as Pillar Two, that came into effect beginning on January 1, 2024. We will continue to monitor this development and its potential impact on our future tax rate. In 2024, we have calculated and accrued an additional top-up tax under the Pillar Two Framework in certain jurisdictions where the effective tax rate fell below

the minimum threshold of 15%. This amount was not significant to the total 2024 income tax provision for the Company.

Liquidity, Capital Resources and Financial Position

The Company manages cash flow to fund and invest in operational growth, capital expenditures, and credit facility repayments. In connection with the Spin, we incurred indebtedness in an aggregate principal amount of \$1,640.0, which consists of borrowings under senior secured term loan facilities and senior secured notes. We have also entered into a senior secured revolving credit facility, which consists of a five-year facility in the principal amount of up to \$450.0 as further discussed in Note 11, "Debt" to our consolidated and combined financial statements. During the year ended December 31, 2024, we paid down \$70.2 on term loan A, and \$412.5 on term loan B, respectively.

On May 6, 2024, we entered into a three-year \$300.0 accounts receivable securitization program (the "Receivables Facility"). Under this program, Fortrea Inc. conveys receivable balances to a wholly-owned, bankruptcy-remote special purpose entity, which in turn, may sell receivables to a third-party financial institution in exchange for cash. We have sold \$300.0 of receivables with net proceeds of \$297.9 under the Receivables Facility.

We believe our existing cash and cash flows generated from operations, plus existing credit facilities, will be sufficient to cover the needs of our current and planned operations for at least the next 12 months. From time to time, we routinely evaluate strategic opportunities, including potential acquisitions, joint ventures or investments in complementary businesses. We may also access capital markets through the issuance of debt or equity, which we may use in connection with the acquisition of complementary businesses or other significant assets, or for other strategic opportunities, or general corporate purposes.

Cash Flows for the Year's Ended December 31, 2024, 2023 and 2022

The cash flows related to discontinued operations have not been segregated and are included in the consolidated and combined statements of cash flows and the discussion of the cash flow activity. In summary the Company's cash flows were as follows:

Years ended December 31,					
2024		2023		2022	
\$ 262.8	\$	168.4	\$	82.7	
251.6		(31.8)		(54.0)	
(497.8)		(140.8)		(6.3)	
(6.7)		2.4		(6.6)	
\$ 9.9	\$	(1.8)	\$	15.8	
\$	2024 \$ 262.8 251.6 (497.8) (6.7)	\$ 262.8 \$ 251.6 (497.8) (6.7)	2024 2023 \$ 262.8 \$ 168.4 251.6 (31.8) (497.8) (140.8) (6.7) 2.4	2024 2023 \$ 262.8 \$ 168.4 251.6 (31.8) (497.8) (140.8) (6.7) 2.4	

Cash and Cash Equivalents

Cash and cash equivalents at December 31, 2024, 2023 and 2022 totaled \$118.5, \$108.6 and \$110.4, respectively. Cash and cash equivalents consist of highly liquid instruments, such as commercial paper, time deposits, and other money market instruments, which have maturities when purchased of three months or less.

Cash Flows from Operating Activities

During the year ended December 31, 2024, the Company's operations provided \$262.8 of cash as compared to \$168.4 in 2023, an increase of \$94.4. This increase in cash flows from operating activities was primarily due to cash

from accounts receivable, including the sale of receivables under the Receivables Facility, offset by the decrease in net income and higher use of cash for prepaid expenses.

During the year ended December 31, 2023, the Company's operations provided \$168.4 of cash as compared to \$82.7 in 2022, an increase of \$85.7. Cash flows from operating activities benefited from moderation in growth of unbilled services and deferred revenue, along with lower cash used for accrued expenses, including lower incentive compensation payments, partially offset by a decrease in net income.

Cash Flows from Investing Activities

Net cash provided by investing activities for the year ended December 31, 2024 was \$251.6 as compared to net cash used for investing activities of \$(31.8) for the year ended December 31, 2023. The \$283.4 increase in net cash provided by (used for) investing activities for the year ended December 31, 2024, was primarily due to \$276.6 of net proceeds from the sale of the Enabling Services Segment and a year over year decrease in capital expenditures. Capital expenditures were \$25.5 and \$40.3 for the years ended December 31, 2024 and 2023, respectively. Capital expenditures in 2024 were 0.9% of revenues, primarily in connection with projects to support growth in the Company's core businesses. The Company intends to continue to pursue selective investments in key therapeutic areas, business areas and geographies to drive growth and to improve efficiency of the Company's operations. Such expenditures are expected to be funded by cash flow from operations.

Net cash used for investing activities for the year ended December 31, 2023 was \$(31.8) as compared to net cash used for investing activities of \$(54.0) for the year ended December 31, 2022. The \$22.2 decrease in net cash used for investing activities was primarily due to a year over year decrease in capital expenditures. Capital expenditures were \$40.3 and \$54.4 for the years ended December 31, 2023 and 2022, respectively. Capital expenditures in 2023 were 1.4% of revenues, primarily in connection with projects to support growth in the Company's core businesses.

Cash Flows from Financing Activities

Net cash used for financing activities for the year ended December 31, 2024 was \$497.8 compared to cash used for financing activities of \$140.8 for the year ended December 31, 2023. Cash used for financing activities for December 31, 2024 was primarily related to principal payments on the term loan A and term loan B.

Net cash used for financing activities for the year ended December 31, 2023 was \$140.8 compared to cash used for financing activities of \$6.3 for the year ended December 31, 2022. Financing activities for year ended December 31, 2023 included proceeds from term loans and senior note offerings which were more than offset by the net transfers to Former Parent in connection with the Spin. Information regarding the net transfer is provided in Note 2, "Summary of Significant Accounting Policies" and Note 19, "Transactions with Former Parent" to the audited consolidated and combined financial statements.

Off-Balance Sheet Arrangements

The Company does not have any off-balance sheet financing other than short term operating leases and letters of credit.

Critical Accounting Policies and Estimates

We have chosen accounting policies that management believes are appropriate to accurately and fairly report our operating results and financial position in conformity with U.S. GAAP. We apply these accounting policies in a consistent manner. The Company's critical accounting policies arise in conjunction with revenue recognition, business combinations, income taxes, and goodwill and indefinite-lived assets.

The application of these accounting policies requires that we make estimates and assumptions about future events and apply judgments that affect the reported amounts of assets, liabilities, revenues, expenses, contingent assets and liabilities, and related disclosures. These estimates, assumptions and judgments are based on historical experience, current trends and other factors believed to be reasonable under the circumstances. Management evaluates these estimates and assumptions on an ongoing basis. If actual results ultimately differ from previous estimates, the revisions are included in results of operations when the actual amounts become known.

Revenue Recognition

The Company provides comprehensive phase I through phase IV clinical development services to global pharmaceutical, biotechnology, and medical device companies worldwide. A majority of the Company's revenues are earned under contracts that are long term in nature, ranging in duration from a few months to many years. The majority of the Company's contracts contain a single performance obligation, as the Company provides a significant service of integrating all obligations in the contract and the obligations are highly interdependent and interrelated with one another. For contracts that include multiple performance obligations, the Company allocates the contract value to the goods and services proportionately based on the determined stand-alone selling price. The Company uses an observable price, typically a price list. If a price list is not available, the Company will estimate the stand-alone price using either market prices or an "expected cost plus margin" approach. The total contract value is estimated at the beginning of the contract, and is equal to the amount expected to be billed to the customer. Other payments and billing adjustments may also factor into the calculation of total contract value, such as the reimbursement of out-of-pocket costs and volume-based rebates. These contracts generally take the form of fixed-price, fee-for-service or software-as-a-service arrangements subject to pricing adjustments based on changes in scope.

Fixed-price contracts are typically recognized as revenue over time based on a proportional-performance basis, using either input or output methods that are specific to the service provided. In an output method, revenue is determined by dividing the actual units of output achieved by the total units of output required under the contract and multiplying that percentage by the total contract value. When using an input method, revenue is recognized by dividing the actual costs incurred by the total estimated cost expected to complete the contract, and multiplying that percentage by the total contract value. Contract costs principally include direct labor and reimbursable out-of-pocket costs. The estimate of total costs expected to complete the contract requires significant judgment and estimates are based on various assumptions of events that often span several years. These estimates are reviewed periodically and any adjustments are recognized on a cumulative catch-up basis in the period they become known. During the years ended December 31, 2024 and 2023, reductions of approximately \$61 and \$60, respectively, in revenue related to performance obligations partially satisfied in previous periods. During the year ended December 31, 2022, revenue of approximately \$72 was recognized from performance obligations that were partially satisfied in a previous period. Substantially all of these adjustments were associated with changes in scope or price for full service clinical studies. The gross and net amounts of revenue recognized solely from changes in estimates were not material.

Fee-for-service contracts are typically priced based on transaction volume or time and materials. For volume based contracts the contract value is entirely variable and revenue is recognized as the specific product or service is completed. For services billed based on time and materials, revenue is recognized using the right to invoice practical expedient.

Software-as-a-service ("SaaS") arrangements represent a single obligation to provide continuous access to a hosted software platform. As each day of providing access to the platform is substantially the same, and the

customer simultaneously receives and consumes the benefits as access is provided, the Company recognizes revenue using an output method based on time elapsed, which is on a straight-line basis over the course of the contracted SaaS hosting period.

Contracts are often modified to account for changes in contract specifications and requirements. Generally, when contract modifications create new performance obligations, the modification is considered to be a separate contract and revenue is recognized prospectively. When contract modifications change existing performance obligations, the impact on the existing transaction price and measure of progress for the performance obligation to which it relates is generally recognized as an adjustment to revenue (either as an increase in or a reduction of revenue) on a cumulative catch-up basis.

Most contracts are terminable with or without cause by the customer, either immediately or upon notice. These contracts often require payment to the Company of expenses to wind-down the study or project, fees earned to date and, in some cases, a termination fee or a payment to the Company of some portion of the fees or profits that could have been earned by the Company under the contract if it had not been terminated early. Termination fees are included in revenues when services are performed and realization is assured.

Allowance for Credit Losses

The Company maintains current receivable amounts with most of its customers. Fluctuations in accounts receivable, net are attributable to a variety of factors including, but not limited to, the timing of cash receipts from customers, the Company's assessment of collectability and corresponding provision for bad debt expense and the inception, transition, modification or termination of customer relationships. The Company regularly monitors and assesses its risk of not collecting amounts owed by customers. This evaluation is based upon an analysis of current and past due amounts, along with relevant history and facts particular to the customer and the evaluation of the recoverability of amounts due. The Company records its allowance for credit losses based on the results of this analysis. The analysis requires the Company to make significant estimates and, as such, changes in facts and circumstances could result in material changes in the allowance for credit losses.

Income Taxes

Prior to the Spin, the Company was included in the combined U.S. federal, state, and foreign income tax returns of Labcorp, where eligible. For the periods after Spin, the Company files income tax returns as a separate company. The income tax provisions, and related deferred tax assets and liabilities reflected in our financial statements represent the Company as separate from Labcorp. The Company accounts for income taxes utilizing the asset and liability method. Under this method, deferred income taxes represent the expected future tax consequences of temporary differences between the financial statements carrying amount and the respective tax basis of assets and liabilities. Deferred tax assets and liabilities are measured using enacted tax rates expected to apply to taxable income in the years in which those temporary differences are expected to be recovered or settled. To the extent deferred taxes are recorded to accumulated other comprehensive income, we record the tax effect of any release of deferred taxes using either the specific identification approach or the portfolio approach based on the nature of the underlying item. We elected to not consider the estimated impact of potential future Corporate Alternative Minimum Tax liabilities for purposes of assessing valuation allowances on the Company's deferred tax balances. The effect on deferred tax assets and liabilities of an enacted change in tax rates is recognized in income in the period that includes the enactment date.

The Company does not recognize a tax benefit for any uncertain tax positions, unless the Company concludes that it is more likely than not that the benefit will be sustained on audit by the taxing authority based solely on the technical merits of the associated tax position. If the recognition threshold is met, the Company recognizes a tax

benefit measured at the largest amount of the tax benefit that the Company believes is greater than 50% likely to be realized. The Company records interest and penalties in income tax expense.

We are subject to income taxes in the U.S. and various foreign jurisdictions. The Company is not currently under tax examination by the Internal Revenue Service ("IRS") as a separate taxpayer. We are no longer subject to U.S. state income tax audits prior to 2018. There are ongoing foreign income tax audits in various jurisdictions ranging from 2018 - 2022. While we believe we have adequately accrued for all tax positions, amounts assessed by taxing authorities could be greater than what we have recorded in our financial statements. Accordingly, additional income tax provisions on federal, state and foreign income tax-related matters could be recorded in the future as revised estimates are made or the underlying matters are settled or otherwise resolved. Since the timing of resolution of income tax audits are uncertain, it is difficult to predict with certainty the range of reasonably possible significant increases or decreases in the liability related to uncertain tax positions that may occur within the next twelve months.

With limited exception, the Company has considered the earnings of its foreign subsidiaries prior to 2024 to be indefinitely invested outside the United States on the basis of limited foreign cash reserves and plans for the reinvestment of those subsidiary earnings. Our foreign undistributed earnings are computed under the U.S. federal tax earning and profits ("E&P") principles. The determination of the amount of deferred tax liability that would be recorded for these earnings if they were not indefinitely reinvested is not practicable at this time. In 2024, management has recorded a deferred tax liability related to applicable foreign withholding taxes on approximately \$95.3 of undistributed 2024 U.S. GAAP earnings of its foreign subsidiaries as these earnings will not be indefinitely reinvested outside the United States.

Goodwill

The Company has recorded \$1,710.4 and \$1,739.4 of goodwill as of December 31, 2024 and 2023, respectively. The Company assesses goodwill for impairment at least annually or whenever events or changes in circumstances indicate that the carrying amount of such assets may not be recoverable.

The annual impairment test for goodwill includes an option to perform a qualitative assessment of whether it is more likely than not that a reporting unit's fair value is less than its carrying value. Reporting units are businesses with discrete financial information that is available and reviewed by management. If the Company determines that it is more likely than not that the fair value of a reporting unit is less than its carrying value, then the Company performs the quantitative goodwill impairment test. The Company may also choose to bypass the qualitative assessment for any reporting unit in its goodwill assessment and proceed directly to performing the quantitative assessment. The Company recognizes an impairment charge for the amount by which the reporting unit's carrying amount exceeds its fair value.

In the qualitative assessment, the Company considers relevant events and circumstances for each reporting unit, including (i) current year results, (ii) financial performance versus management's annual and five-year strategic plans, (iii) changes in the reporting unit carrying value since prior year, (iv) industry and market conditions in which the reporting unit operates, (v) macroeconomic conditions, including discount rate changes, and (vi) changes in products or services offered by the reporting unit. If applicable, performance in recent years is compared to forecasts included in prior quantitative valuations. Based on the results of the qualitative assessment, if the Company concludes that it is not more likely than not that the fair value of the reporting unit is less than its carrying values of the reporting unit, then no quantitative assessment is performed.

The quantitative assessment includes the estimation of the fair value of each reporting unit as compared to the carrying value of the reporting unit. The Company estimates the fair value of a reporting unit using both incomebased and market-based valuation methods. The income-based approach is based on the reporting unit's forecasted

future cash flows that are discounted to the present value using the reporting unit's weighted average cost of capital. For the market-based approach, the Company utilizes a number of factors such as publicly available information regarding the market capitalization of the Company as well as operating results, business plans, market multiples, and present value techniques. Based upon the range of estimated values developed from the income and market-based methods, the Company determines the estimated fair value for the reporting unit. If the estimated fair value of the reporting unit exceeds the carrying value, the goodwill is not impaired and no further review is required.

The income-based fair value methodology requires management's assumptions and judgments regarding economic conditions in the markets in which the Company operates and conditions in the capital markets, many of which are outside of management's control. At the reporting unit level, fair value estimation requires management's assumptions and judgments regarding the effects of overall economic conditions on the specific reporting unit, along with assessment of the reporting unit's strategies and forecasts of future cash flows. Forecasts of individual reporting unit cash flows involve management's estimates and assumptions regarding:

- Annual cash flows, on a debt-free basis, arising from future revenues and profitability, changes in working capital, capital spending and income taxes for at least a five-year forecast period.
- A terminal growth rate for years beyond the forecast period. The terminal growth rate is selected based on
 consideration of growth rates used in the forecast period, historical performance of the reporting unit and
 economic conditions.
- A discount rate that reflects the risks inherent in realizing the forecasted cash flows. A discount rate
 considers the risk-free rate of return on long-term treasury securities, the risk premium associated with
 investing in equity securities of comparable companies, the beta obtained from the comparable companies
 and the cost of debt for investment grade issuers. In addition, the discount rate may consider any Companyspecific risk in achieving the prospective financial information.

Under the market-based fair value methodology, judgment is required in evaluating market multiples and recent transactions. Management believes that the assumptions used for its impairment tests are representative of those that would be used by market participants performing similar valuations of the reporting units.

Management performed its annual goodwill impairment testing as of October 1, 2024. The Company elected to perform a quantitative assessment on its two reporting units, Clinical Development and Clinical Pharmacology. Based upon the results of the quantitative assessment, the Company concluded that the fair values of each of its reporting units were greater than the carrying values. For the Clinical Development reporting unit, the fair value of the business exceeded the book value by approximately 10%. For the Clinical Pharmacology reporting unit, the fair value of the business substantially exceeded the book value.

Although the Company believes that the current assumptions and estimates used in its goodwill analysis are reasonable, supportable, and appropriate, continued efforts to maintain or improve the performance of these businesses could be impacted by unfavorable or unforeseen changes which could impact the existing assumptions used in the impairment analysis. Various factors could reasonably be expected to unfavorably impact existing assumptions: primarily delays or lower demand resulting in lower contract bookings and the related delay or reduction in revenue, increases in customer termination activity or increases in operating costs. Accordingly, there can be no assurance that the estimates and assumptions made for the purposes of the goodwill impairment and intangible asset analysis will prove to be accurate predictions of future performance.

The Company will continue to monitor the financial performance of and assumptions for its reporting units. A significant increase in the discount rate, decrease in the revenue and terminal growth rates, decreased operating

margin or substantial reductions in end markets and volume assumptions could have a negative impact on the estimated fair value of the reporting units. A future impairment charge for goodwill or intangible assets could have a material effect on the Company's consolidated financial position and results of operations.

ITEM 7A. QUANTITATIVE AND QUALITATIVE DISCLOSURES ABOUT MARKET RISK (in millions)

Market risk is the potential loss arising from adverse changes in market rates and prices, such as foreign currency exchange rates, interest rates and other relevant market rate or price changes. In the ordinary course of business, we are exposed to various market risks, including changes in foreign currency exchange and interest rates, and we regularly evaluate the exposure to such changes. We address our exposure to market risks, principally associated with changes in foreign currency exchange rates and interest rates, through a program of risk management that may include, from time to time, the use of derivative financial instruments such as foreign currency forward contracts, cross currency swaps and interest rate swap agreements in an effort to manage or hedge some of our risk. We do not hold or issue derivative financial instruments for trading purposes. Refer to Note 12, "Derivative Instruments and Hedging Activities" to the audited consolidated and combined financial statements in Part II, Item 8 of this Annual Report on Form 10-K for information on how the Company utilizes derivative financial instruments.

Foreign Currency Exchange Rates

Approximately 16.6%, 18.0% and 19.4% of our revenues for the years ended December 31, 2024, 2023 and 2022, respectively, were denominated in currencies other than the U.S. dollar ("USD"). Our financial statements are reported in USD and, accordingly, fluctuations in exchange rates will affect the translation of revenues and expenses denominated in foreign currencies into USD for purposes of reporting our consolidated and combined financial results. In the years ended December 31, 2024, 2023 and 2022, the most significant currency exchange rate exposure was the Euro. Excluding the impacts from any outstanding or future hedging transactions, a hypothetical change of 10% in average exchange rates used to translate all foreign currencies to USD would have impacted operating income (loss) for the years ended 2024, 2023 and 2022 by approximately \$2.7, \$(0.6) and \$(3.6), respectively. Gross accumulated currency translation adjustments recorded as a separate component of stockholders' equity were \$(69.3), \$59.3 and \$(126.1) at December 31, 2024, 2023 and 2022, respectively. We do not have significant operations in countries in which the economy is considered to be highly inflationary.

We earn revenue from service contracts over a period of several months to many years. Accordingly, exchange rate fluctuations during this period may affect our profitability with respect to such contracts. We are also subject to foreign currency transaction risk for fluctuations in exchange rates during the period of time between the consummation and cash settlement of transactions. We enter into foreign currency forward contracts with external counterparties to hedge certain foreign currency transactions with exposure predominantly to the Euro and British Pound. These contracts do not qualify for hedge accounting under U.S. GAAP and the changes in fair value are recorded directly to earnings.

Prior to the Spin, these changes in fair value were included in the combined statements of operations as part of corporate allocations.

Interest Rate Risk

The level of our interest rate risk is dependent on our debt exposure and is sensitive to changes in the general level of interest rates. Historical fluctuations in interest rates have not been significant for us; however, this may vary in the future as we have incurred certain indebtedness concurrent with the Spin and may incur additional indebtedness in the future.

In particular, we face the market risks associated with interest rate movements on our variable rate debt. We entered into a variable-to-fixed interest rate swap with respect to some of our floating rate debt in August 2023. At December 31, 2024, we had \$572.0 outstanding related to our variable rate debt. Excluding the impacts from any

outstanding or future variable-to-fixed interest rate swap transactions, a hypothetical 1% increase in interest rates would result in increased interest expenses of \$5.7. We expect to continue to be exposed to an element of market risk from changes to interest rates, including on any refinancing of debt. We expect to regularly assess market risks and to establish policies and business practices to protect against the adverse effects of these exposures. See Note 11, "Debt" to the consolidated and combined financial statements.

ITEM 8. FINANCIAL STATEMENTS AND SUPPLEMENTARY DATA

FORTREA HOLDINGS INC. INDEX TO CONSOLIDATED AND COMBINED FINANCIAL STATEMENTS

Index to Audited Consolidated and Combined Financial Statements

			Page
Report of Independent Registered Public Accounting Firm Deloitte & Touche LLP	PCAOB ID No.	34	<u>75</u>
Consolidated Balance Sheets			80
Consolidated and Combined Statements of Operations			<u>82</u>
Consolidated and Combined Statements of Comprehensive Income (Loss)			<u>83</u>
Consolidated and Combined Statements of Changes in Equity			<u>84</u>
Consolidated and Combined Statements of Cash Flows			<u>85</u>
Notes to Consolidated and Combined Financial Statements			<u>86</u>

REPORT OF INDEPENDENT REGISTERED PUBLIC ACCOUNTING FIRM

To the shareholders and the Board of Directors of Fortrea Holdings Inc.

Opinion on the Financial Statements

We have audited the accompanying consolidated balance sheets of Fortrea Holdings Inc. and subsidiaries (the "Company") as of December 31, 2024, and 2023, the related consolidated and combined statements of operations, comprehensive income (loss), changes in equity, and cash flows for each of the three years in the period ended December 31, 2024, and the related notes (collectively referred to as the "financial statements"). In our opinion, the financial statements present fairly, in all material respects, the financial position of the Company as of December 31, 2024, and 2023, and the results of its operations and its cash flows for each of the three years in the period ended December 31, 2024, in conformity with accounting principles generally accepted in the United States of America.

We have also audited, in accordance with the standards of the Public Company Accounting Oversight Board (United States) (PCAOB), the Company's internal control over financial reporting as of December 31, 2024, based on criteria established in *Internal Control* — *Integrated Framework (2013)* issued by the Committee of Sponsoring Organizations of the Treadway Commission and our report dated March 3, 2025, expressed an unqualified opinion on the Company's internal control over financial reporting.

Basis for Opinion

These financial statements are the responsibility of the Company's management. Our responsibility is to express an opinion on the Company's financial statements based on our audits. We are a public accounting firm registered with the PCAOB and are required to be independent with respect to the Company in accordance with the U.S. federal securities laws and the applicable rules and regulations of the Securities and Exchange Commission and the PCAOB.

We conducted our audits in accordance with the standards of the PCAOB. Those standards require that we plan and perform the audit to obtain reasonable assurance about whether the financial statements are free of material misstatement, whether due to error or fraud. Our audits included performing procedures to assess the risks of material misstatement of the financial statements, whether due to error or fraud, and performing procedures that respond to those risks. Such procedures included examining, on a test basis, evidence regarding the amounts and disclosures in the financial statements. Our audits also included evaluating the accounting principles used and significant estimates made by management, as well as evaluating the overall presentation of the financial statements. We believe that our audits provide a reasonable basis for our opinion.

Emphasis of a Matter

As disclosed in Note 2 to the consolidated and combined financial statements, prior to June 30, 2023, the accompanying financial statements were derived from the consolidated financial statements and accounting records of Labcorp Holdings Inc. These financial statements reflect the historical financial position, results of operations and cash flows of the Company for the periods prior to June 30, 2023, as the Company was historically managed within Labcorp Holdings Inc. For the periods after June 30, 2023, including the current year ended December 31, 2024, the financial statements reflect the financial position, results of operations, and cash flows of the Company as an independent entity. These financial statements may not be indicative of the Company's future performance and do not necessarily reflect what the results of operations, financial position and cash flows would have been had it operated as an independent company during the periods prior to June 30, 2023. Our opinion is not modified with respect to this matter.

Critical Audit Matter

The critical audit matter communicated below is a matter arising from the current-period audit of the financial statements that was communicated or required to be communicated to the audit committee and that (1) relates to accounts or disclosures that are material to the financial statements and (2) involved our especially challenging, subjective, or complex judgments. The communication of a critical audit matter does not alter in any way our opinion on the financial statements, taken as a whole, and we are not, by communicating the critical audit matter below, providing a separate opinion on the critical audit matter or on the accounts or disclosures to which it relates.

Revenue - Full-Service Clinical Trial Contracts—Refer to Notes 2 and 3 to the financial statements

Critical Audit Matter Description

Within the Clinical Services segment, the Company provides Phase I through Phase IV clinical development services to pharmaceutical, biotechnology, and medical device companies worldwide. A majority of the Company's revenues are earned under contracts that are long term in nature, ranging in duration from a few months to many years. The majority of the Company's contracts contain a single performance obligation, as the Company provides a significant service of integrating all promises in the contract and the promises are highly interdependent and interrelated with one another.

Fixed-price contracts are typically recognized as revenue over time based on a proportional-performance basis, using either input or output methods that are specific to the service provided. When using an input method, revenue is recognized by dividing the actual costs incurred by the total estimated contract costs expected to complete the contract and multiplying that percentage by the total contract value. Contract costs principally include direct labor and reimbursable out-of-pocket costs. The estimate of total costs expected to complete the contract requires significant judgment and estimates are based on various assumptions of events that often span several years. These estimates are reviewed periodically, and any adjustments are recognized on a cumulative catch-up basis in the period they become known.

Given the judgments necessary to recognize revenue for fixed-price contracts that use an input method based on estimated total costs, auditing such estimates required extensive audit effort due to the complexity of these contracts and a high degree of auditor judgment when performing audit procedures and evaluating the results of those procedures.

How the Critical Audit Matter Was Addressed in the Audit

Our audit procedures related to management's estimates of costs for purposes of revenue recognition for full-service contracts which use an input method based on estimated total contract costs included the following, among others:

- We tested the effectiveness of controls over fixed-price contract revenue, including those over the estimates of total costs related to the performance obligation.
- We selected a sample of fixed-price contracts and performed the following:
 - Evaluated whether the contracts were appropriately accounted for by management based on the terms and conditions of each contract, including whether over time revenue recognition was appropriate.
 - Compared the transaction prices to the consideration expected to be received based on current rights and obligations under the contracts and any contract modifications that were agreed upon with the customers.

- Evaluated management's identification of distinct performance obligations, including assessing whether the underlying services were highly interdependent or highly interrelated.
- Tested the accuracy and completeness of the total contract costs incurred to date for the performance obligation.
- Evaluated the estimates of total contract cost for the performance obligation by:
 - Comparing costs incurred to date to the costs management estimated to be incurred to date.
 - Assessing management's ability to achieve the estimates of total contract costs by performing corroborating inquiries with the Company's project managers and project financial analysts and comparing the estimates to management's work plans and cost estimates.
 - Comparing management's estimates for the selected contracts to historical experience and original budgets, when applicable.
- Tested the mathematical accuracy of management's calculation of revenue for the performance obligation.
- We evaluated management's ability to accurately estimate total contract costs and revenue by comparing actual costs to management's historical estimates for performance obligations that have been fulfilled.

/s/ Deloitte & Touche LLP

Raleigh, North Carolina

March 3, 2025

We have served as the Company's auditor since 2022.

REPORT OF INDEPENDENT REGISTERED PUBLIC ACCOUNTING FIRM

To the shareholders and the Board of Directors of Fortrea Holdings Inc.

Opinion on Internal Control over Financial Reporting

We have audited the internal control over financial reporting of Fortrea Holdings Inc. and subsidiaries (the "Company") as of December 31, 2024, based on criteria established in *Internal Control — Integrated Framework (2013)* issued by the Committee of Sponsoring Organizations of the Treadway Commission (COSO). In our opinion, the Company maintained, in all material respects, effective internal control over financial reporting as of December 31, 2024, based on criteria established in *Internal Control — Integrated Framework (2013)* issued by COSO.

We have also audited, in accordance with the standards of the Public Company Accounting Oversight Board (United States) (PCAOB), the consolidated financial statements as of and for the year ended December 31, 2024, of the Company and our report dated March 3, 2025, expressed an unqualified opinion on those financial statements.

Basis for Opinion

The Company's management is responsible for maintaining effective internal control over financial reporting and for its assessment of the effectiveness of internal control over financial reporting, included in the accompanying Report of Management on Internal Control over Financial Reporting. Our responsibility is to express an opinion on the Company's internal control over financial reporting based on our audit. We are a public accounting firm registered with the PCAOB and are required to be independent with respect to the Company in accordance with the U.S. federal securities laws and the applicable rules and regulations of the Securities and Exchange Commission and the PCAOB.

We conducted our audit in accordance with the standards of the PCAOB. Those standards require that we plan and perform the audit to obtain reasonable assurance about whether effective internal control over financial reporting was maintained in all material respects. Our audit included obtaining an understanding of internal control over financial reporting, assessing the risk that a material weakness exists, testing and evaluating the design and operating effectiveness of internal control based on the assessed risk, and performing such other procedures as we considered necessary in the circumstances. We believe that our audit provides a reasonable basis for our opinion.

Definition and Limitations of Internal Control over Financial Reporting

A company's internal control over financial reporting is a process designed to provide reasonable assurance regarding the reliability of financial reporting and the preparation of financial statements for external purposes in accordance with generally accepted accounting principles. A company's internal control over financial reporting includes those policies and procedures that (1) pertain to the maintenance of records that, in reasonable detail, accurately and fairly reflect the transactions and dispositions of the assets of the company; (2) provide reasonable assurance that transactions are recorded as necessary to permit preparation of financial statements in accordance with generally accepted accounting principles, and that receipts and expenditures of the company are being made only in accordance with authorizations of management and directors of the company; and (3) provide reasonable assurance regarding prevention or timely detection of unauthorized acquisition, use, or disposition of the company's assets that could have a material effect on the financial statements.

Because of its inherent limitations, internal control over financial reporting may not prevent or detect misstatements. Also, projections of any evaluation of effectiveness to future periods are subject to the risk that controls may become inadequate because of changes in conditions, or that the degree of compliance with the policies or procedures may deteriorate.

/s/ Deloitte & Touche LLP

Raleigh, North Carolina

March 3, 2025

FORTREA HOLDINGS INC. CONSOLIDATED BALANCE SHEETS (in millions)

Accounts receivable and unbilled services, net 659.5 Prepaid expenses and other 170.2 Current assets of discontinued operations — Total current assets 948.2 1, Property, plant and equipment, net 156.3 — Goodwill, net 1,710.4 1, Intangible assets, net 655.7 — Deferred income taxes 5.2 Other assets, net 103.4 Long-term assets of discontinued operations — — Total assets \$ 3,579.2 \$ 4. LABILITIES AND EQUITY Eurrent liabilities \$ 369.8 — Accounts payable \$ 138.2 \$ \$ Accrued expenses and other current liabilities 369.8 — — Unearned revenue 353.3 — — — Current portion of long-term debt 74.8 —		December 31, 2024		Dec	December 31, 2023	
Cash and cash equivalents \$ 118.5 \$ Accounts receivable and unbilled services, net 659.5 * Prepaid expenses and other 170.2 * Current assets of discontinued operations — * Total current assets 948.2 1, Property, plant and equipment, net 156.3 * Goodwill, net 1,710.4 1, Intangible assets, net 655.7 * Deferred income taxes 5.2 * Other assets, net 103.4 * Long-term assets of discontinued operations — * Total assets \$ 3,579.2 \$ 4. LIABILITIES AND EQUITY * * Current liabilities: 369.8 * Accrued expenses and other current liabilities 369.8 * Unearned revenue 353.3 * Current portion of long-term debt 74.8 * Short-term operating lease liabilities 13.4 * Current liabilities of discontinued operations — *	ASSETS					
Accounts receivable and unbilled services, net 170.2 Prepaid expenses and other 170.2 Current assets of discontinued operations — Total current assets 948.2 1, Property, plant and equipment, net 155.3 — Goodwill, net 1,710.4 1, Intangible assets, net 655.7 — Deferred income taxes 5.2 — Other assets, net 103.4 — Long-term assets of discontinued operations — — Total assets \$ 3,579.2 \$ 4. LABILITIES AND EQUITY — — Current labilities 369.8 — Accounts payable \$ 138.2 \$ Accounts payable \$ 138.2 \$ Accrued expenses and other current liabilities 369.8 — Unearned revenue 353.3 — Current portion of long-term debt 74.8 — Short-term operating lease liabilities 949.5 — Long-term debt, less current portion 1,049.7 1	Current assets:					
Prepaid expenses and other 170.2 Current assets of discontinued operations — Total current assets 948.2 1, Property, plant and equipment, net 156.3 1 Goodwill, net 1,710.4 1, Intangible assets, net 655.7 1 Deferred income taxes 5.2 2 Other assets, net 103.4 1 Long-term assets of discontinued operations — 1 Current labilities 5 3,579.2 \$ 4. LHABILITIES AND EQUITY Current liabilities 369.8 \$ Accounts payable \$ 138.2 \$ \$ Accounted expenses and other current liabilities 369.8 \$ \$ Current portion of long-term debt 74.8 \$	Cash and cash equivalents	\$	118.5	\$	108.6	
Current assets of discontinued operations — Total current assets 948.2 1, Property, plant and equipment, net 156.3 — Goodwill, net 1,710.4 1, Intangible assets, net 655.7 — Deferred income taxes 5.2 — Other assets, net 103.4 — Long-term assets of discontinued operations — — Total assets \$ 3,579.2 \$ 4. LABHLITIES AND EQUITY Current liabilities 369.8 \$ 4. Accounts payable \$ 138.2 \$ 138.2 \$ 138.2 Accound expenses and other current liabilities 369.8 \$ 138.2 \$ 1. Current portion of long-term debt 74.8 \$ 1. \$ 1. Short-term operating lease liabilities 13.4 \$ 1. \$ 1. Current liabilities of discontinued operations — — 1. Current liabilities 35.3 — 1. 1. Operating lease liabilities 35.3 — 2.	Accounts receivable and unbilled services, net		659.5		988.5	
Total current assets	Prepaid expenses and other		170.2		84.6	
Property, plant and equipment, net 156.3 Goodwill, net 1,710.4 1,710.4 Intangible assets, net 655.7 Deferred income taxes 5.2 Other assets, net 103.4 Long-term assets of discontinued operations — Total assets \$ 3,579.2 \$ 4. LIABILITIES AND EQUITY Surrout a system of this bilities: Surrout assets \$ 138.2 \$ 4. Accrued expenses and other current liabilities 369.8 \$ 138.2	Current assets of discontinued operations		_		69.1	
Goodwill, net 1,710.4 1, Intangible assets, net 655.7 Deferred income taxes 5.2 Other assets, net 103.4 Long-term assets of discontinued operations — Total assets \$ 3,579.2 \$ 4, LABILITIES AND EQUITY Current liabilities: Accounts payable \$ 138.2 \$ Accrued expenses and other current liabilities 369.8 1 Unearned revenue 353.3 1 Current portion of long-term debt 13.4 1 Short-term operating lease liabilities 13.4 1 Current liabilities of discontinued operations — — Total current liabilities 949.5 1 Long-term debt, less current portion 1,049.7 1, Operating lease liabilities 35.3 1 Long-term liabilities of discontinued operations — — Total liabilities 35.3 2 Commitments and contingent liabilities (Note 16) — — Equity:	Total current assets		948.2		1,250.8	
Intangible assets, net 655.7 Deferred income taxes 5.2 Other assets, net 103.4 Long-term assets of discontinued operations — Total assets \$ 3,579.2 \$ 4, LABILITIES AND EQUITY Current liabilities Accounts payable \$ 138.2 \$ Accounted expenses and other current liabilities 369.8 \$ Unearned revenue 353.3 \$ Current portion of long-term debt 74.8 \$ Short-term operating lease liabilities 13.4 \$ Current liabilities of discontinued operations — — Total current liabilities 949.5 1 Long-term debt, less current portion 1,049.7 1, Operating lease liabilities 60.6 6 Deferred income taxes and other tax liabilities 35.3 1 Long-term liabilities of discontinued operations — — Total liabilities 2,216.8 2, Commitments and contingent liabilities (Note 16) 2,216.8 2,	Property, plant and equipment, net		156.3		172.6	
Deferred income taxes 5.2 Other assets, net 103.4 Long-term assets of discontinued operations — Total assets \$ 3,579.2 \$ 4. LABILITIES AND EQUITY Current liabilities: Accounts payable \$ 138.2 \$ Accrued expenses and other current liabilities 369.8	Goodwill, net		1,710.4		1,739.4	
Other assets, net 103.4 Long-term assets of discontinued operations — Total assets \$ 3,579.2 \$ 4. LIABILITIES AND EQUITY Current liabilities: Accounts payable \$ 138.2 \$ Accrued expenses and other current liabilities 369.8 4 Unearned revenue 353.3 4 Current portion of long-term debt 74.8 5 Short-term operating lease liabilities 13.4 4 Current liabilities of discontinued operations — — Total current liabilities 949.5 1 Long-term debt, less current portion 1,049.7 1, Operating lease liabilities 60.6 6 Deferred income taxes and other tax liabilities 35.3 2 Cong-term liabilities of discontinued operations — — Total liabilities 2,216.8 2, Commitments and contingent liabilities (Note 16) 2,216.8 2, Equity: Common stock, 89.7 and 88.8 shares outstanding at December 31, 2024 and December 31, 2023, respectively	Intangible assets, net		655.7		728.1	
Long-term assets of discontinued operations — Total assets \$ 3,579.2 \$ 4.5 LABILITIES AND EQUITY Current liabilities: Accounts payable \$ 138.2 \$ Accured expenses and other current liabilities 369.8	Deferred income taxes		5.2		3.2	
Total assets \$ 3,579.2 \$ 4, LIABILITIES AND EQUITY Current liabilities: Accounts payable \$ 138.2 \$ Accrued expenses and other current liabilities 369.8	Other assets, net		103.4		69.7	
LIABILITIES AND EQUITY Current liabilities: Accounts payable \$ 138.2 \$ Accrued expenses and other current liabilities 369.8 \$ Unearned revenue 353.3 \$ Current portion of long-term debt 74.8 \$ Short-term operating lease liabilities 13.4 \$ Current liabilities of discontinued operations — \$ Total current liabilities 949.5 \$ Long-term debt, less current portion 1,049.7 1, Operating lease liabilities 60.6 \$ Deferred income taxes and other tax liabilities 121.7 \$ Other liabilities 35.3 \$ Long-term liabilities of discontinued operations — * Total liabilities 2,216.8 2, Commitments and contingent liabilities (Note 16) * * Equity: * * * Common stock, 89.7 and 88.8 shares outstanding at December 31, 2024 and December 31, 2023, respectively 0.1 * Additional paid-in capital	Long-term assets of discontinued operations		_		368.8	
Current liabilities: Accounts payable \$ 138.2 \$ Accrued expenses and other current liabilities 369.8 Unearned revenue 353.3 Current portion of long-term debt 74.8 Short-term operating lease liabilities 13.4 Current liabilities of discontinued operations — Total current liabilities 949.5 Long-term debt, less current portion 1,049.7 1, Operating lease liabilities 60.6 Deferred income taxes and other tax liabilities 121.7 Other liabilities 35.3 Long-term liabilities of discontinued operations — Total liabilities 2,216.8 2, Commitments and contingent liabilities (Note 16) Equity: Common stock, 89.7 and 88.8 shares outstanding at December 31, 2024 and December 31, 2023, respectively 0.1 Additional paid-in capital 2,042.2 1, Accumulated deficit (397.0) Accumulated other comprehensive loss (282.9) (Total assets	\$	3,579.2	\$	4,332.6	
Current liabilities: Accounts payable \$ 138.2 \$ Accrued expenses and other current liabilities 369.8 Unearned revenue 353.3 Current portion of long-term debt 74.8 Short-term operating lease liabilities 13.4 Current liabilities of discontinued operations — Total current liabilities 949.5 Long-term debt, less current portion 1,049.7 1, Operating lease liabilities 60.6 Deferred income taxes and other tax liabilities 121.7 Other liabilities 35.3 Long-term liabilities of discontinued operations — Total liabilities 2,216.8 2, Commitments and contingent liabilities (Note 16) Equity: Common stock, 89.7 and 88.8 shares outstanding at December 31, 2024 and December 31, 2023, respectively 0.1 Additional paid-in capital 2,042.2 1, Accumulated deficit (397.0) Accumulated other comprehensive loss (282.9) (LIABILITIES AND EOUITY					
Accrued expenses and other current liabilities 369.8 Unearned revenue 353.3 Current portion of long-term debt 74.8 Short-term operating lease liabilities 13.4 Current liabilities of discontinued operations — Total current liabilities 949.5 Long-term debt, less current portion 1,049.7 1, Operating lease liabilities 60.6 Deferred income taxes and other tax liabilities 121.7 Other liabilities 35.3 Long-term liabilities of discontinued operations — Total liabilities 2,216.8 2, Commitments and contingent liabilities (Note 16) Equity: 0.1 Common stock, 89.7 and 88.8 shares outstanding at December 31, 2024 and December 31, 2023, respectively 0.1 Additional paid-in capital 2,042.2 1, Accumulated deficit (397.0) Accumulated other comprehensive loss (282.9) (-					
Accrued expenses and other current liabilities 369.8 Unearned revenue 353.3 Current portion of long-term debt 74.8 Short-term operating lease liabilities 13.4 Current liabilities of discontinued operations — Total current liabilities 949.5 Long-term debt, less current portion 1,049.7 1, Operating lease liabilities 60.6 Deferred income taxes and other tax liabilities 121.7 Other liabilities 35.3 Long-term liabilities of discontinued operations — Total liabilities 2,216.8 2, Commitments and contingent liabilities (Note 16) Equity: 0.1 Common stock, 89.7 and 88.8 shares outstanding at December 31, 2024 and December 31, 2023, respectively 0.1 Additional paid-in capital 2,042.2 1, Accumulated deficit (397.0) Accumulated other comprehensive loss (282.9) (Accounts payable	\$	138.2	\$	132.9	
Unearned revenue 353.3 Current portion of long-term debt 74.8 Short-term operating lease liabilities 13.4 Current liabilities of discontinued operations — Total current liabilities 949.5 Long-term debt, less current portion 1,049.7 1, Operating lease liabilities 60.6 Deferred income taxes and other tax liabilities 121.7 Other liabilities 35.3 Long-term liabilities of discontinued operations — Total liabilities 2,216.8 2, Commitments and contingent liabilities (Note 16) Equity: Common stock, 89.7 and 88.8 shares outstanding at December 31, 2024 and December 31, 2023, respectively 0.1 Additional paid-in capital 2,042.2 1, Accumulated deficit (397.0) (397.0) (282.9) (* *				335.5	
Current portion of long-term debt74.8Short-term operating lease liabilities13.4Current liabilities of discontinued operations—Total current liabilities949.5Long-term debt, less current portion1,049.71,Operating lease liabilities60.6Deferred income taxes and other tax liabilities121.7Other liabilities35.3Long-term liabilities of discontinued operations—Total liabilities2,216.82,Commitments and contingent liabilities (Note 16)Equity:Common stock, 89.7 and 88.8 shares outstanding at December 31, 2024 and December 31, 2023, respectively0.1Additional paid-in capital2,042.21,Accumulated deficit(397.0)Accumulated other comprehensive loss(282.9)(353.3		214.2	
Short-term operating lease liabilities 13.4 Current liabilities of discontinued operations ————————————————————————————————————	Current portion of long-term debt		74.8		26.1	
Current liabilities of discontinued operations Total current liabilities Long-term debt, less current portion 1,049.7 1, Operating lease liabilities 60.6 Deferred income taxes and other tax liabilities 121.7 Other liabilities 35.3 Long-term liabilities of discontinued operations			13.4		17.2	
Total current liabilities 949.5 Long-term debt, less current portion 1,049.7 1, Operating lease liabilities 60.6 Deferred income taxes and other tax liabilities 121.7 Other liabilities 35.3 Long-term liabilities of discontinued operations — Total liabilities 2,216.8 2, Commitments and contingent liabilities (Note 16) Equity: Common stock, 89.7 and 88.8 shares outstanding at December 31, 2024 and December 31, 2023, respectively 0.1 Additional paid-in capital 2,042.2 1, Accumulated deficit (397.0) Accumulated other comprehensive loss (282.9) (· ·		_		52.5	
Long-term debt, less current portion 1,049.7 1, Operating lease liabilities 60.6 Deferred income taxes and other tax liabilities 121.7 Other liabilities 35.3 Long-term liabilities of discontinued operations — Total liabilities 2,216.8 2, Commitments and contingent liabilities (Note 16) Equity: Common stock, 89.7 and 88.8 shares outstanding at December 31, 2024 and December 31, 2023, respectively 0.1 Additional paid-in capital 2,042.2 1, Accumulated deficit (397.0) Accumulated other comprehensive loss (282.9) (· · · · · · · · · · · · · · · · · · ·		949.5		778.4	
Operating lease liabilities 60.6 Deferred income taxes and other tax liabilities 121.7 Other liabilities 35.3 Long-term liabilities of discontinued operations — Total liabilities 2,216.8 2, Commitments and contingent liabilities (Note 16) Equity: Common stock, 89.7 and 88.8 shares outstanding at December 31, 2024 and December 31, 2023, respectively 0.1 Additional paid-in capital 2,042.2 1, Accumulated deficit (397.0) Accumulated other comprehensive loss (282.9) (Long-term debt, less current portion		1,049.7		1,565.9	
Deferred income taxes and other tax liabilities Other liabilities 121.7 Other liabilities 35.3 Long-term liabilities of discontinued operations — Total liabilities 2,216.8 2, Commitments and contingent liabilities (Note 16) Equity: Common stock, 89.7 and 88.8 shares outstanding at December 31, 2024 and December 31, 2023, respectively Additional paid-in capital Accumulated deficit Accumulated other comprehensive loss (282.9) (282.9)					62.8	
Long-term liabilities of discontinued operations Total liabilities 2,216.8 2, Commitments and contingent liabilities (Note 16) Equity: Common stock, 89.7 and 88.8 shares outstanding at December 31, 2024 and December 31, 2023, respectively Additional paid-in capital Accumulated deficit Accumulated other comprehensive loss (282.9)	· · ·				147.7	
Long-term liabilities of discontinued operations Total liabilities 2,216.8 2, Commitments and contingent liabilities (Note 16) Equity: Common stock, 89.7 and 88.8 shares outstanding at December 31, 2024 and December 31, 2023, respectively Additional paid-in capital Accumulated deficit Accumulated other comprehensive loss	Other liabilities		35.3		32.1	
Total liabilities 2,216.8 2, Commitments and contingent liabilities (Note 16) Equity: Common stock, 89.7 and 88.8 shares outstanding at December 31, 2024 and December 31, 2023, respectively 0.1 Additional paid-in capital 2,042.2 1, Accumulated deficit (397.0) Accumulated other comprehensive loss (282.9) (Long-term liabilities of discontinued operations		_		31.6	
Commitments and contingent liabilities (Note 16) Equity: Common stock, 89.7 and 88.8 shares outstanding at December 31, 2024 and December 31, 2023, respectively Additional paid-in capital 2,042.2 1, Accumulated deficit (397.0) Accumulated other comprehensive loss (282.9) (·		2,216.8		2,618.5	
Equity: Common stock, 89.7 and 88.8 shares outstanding at December 31, 2024 and December 31, 2023, respectively Additional paid-in capital Accumulated deficit Accumulated other comprehensive loss Common stock, 89.7 and 88.8 shares outstanding at December 31, 2024 and December 31,						
Common stock, 89.7 and 88.8 shares outstanding at December 31, 2024 and December 31, 2023, respectively Additional paid-in capital Accumulated deficit Capital Accumulated other comprehensive loss Capital	The state of the s					
Additional paid-in capital 2,042.2 1, Accumulated deficit (397.0) Accumulated other comprehensive loss (282.9) (Common stock, 89.7 and 88.8 shares outstanding at December 31, 2024 and December		0.1		0.1	
Accumulated deficit (397.0) Accumulated other comprehensive loss (282.9)					0.1	
Accumulated other comprehensive loss (282.9)					1,998.0	
					(68.5	
Total equity 1.362.4 1.	·				(215.5	
• •	• •			_	1,714.1	
Total liabilities and equity \$ 3,579.2 \$ 4,	Total liabilities and equity	\$	3,579.2	\$	4,332.6	

$\label{eq:fortrea} \textbf{FORTREA HOLDINGS INC.} \\ \textbf{CONSOLIDATED AND COMBINED STATEMENTS OF OPERATIONS}$

(in millions, except per share data)

	Years Ended December 31,							
		2024		2023		2022		
Revenues	\$	2,696.4	\$	2,842.5	\$	2,837.0		
Costs and expenses:								
Direct costs, exclusive of depreciation and amortization (including costs incurred from related parties of \$48.8 and \$87.1 during the years ended December 31, 2023 and 2022)		2,162.2		2,251.9		2,112.6		
Selling, general and administrative expenses, exclusive of depreciation and amortization		560.7		448.1		416.1		
Depreciation and amortization		85.3		89.3		85.5		
Goodwill and other asset impairments		_		_		9.8		
Restructuring and other charges		50.1		21.2		25.9		
Total costs and expenses		2,858.3		2,810.5		2,649.9		
Operating income (loss)		(161.9)		32.0		187.1		
Other income (expense):								
Interest expense		(123.8)		(69.7)		(0.2)		
Foreign exchange gain (loss)		(10.6)		0.3		(2.0)		
Other, net		21.3		6.9		2.1		
Income (loss) from continuing operations before income taxes		(275.0)		(30.5)		187.0		
Income tax (benefit) expense		(3.5)		1.2		41.1		
Income (loss) from continuing operations		(271.5)		(31.7)		145.9		
Income (loss) from discontinued operations, net of tax		(57.0)		6.5		40.3		
Net income (loss)	\$	(328.5)	\$	(25.2)	\$	186.2		
Earnings (loss) per common share								
Basic and diluted earnings (loss) per share from continuing operations	\$	(3.03)	\$	(0.36)	\$	1.64		
Basic and diluted earnings (loss) per share from discontinued operations		(0.64)		0.07		0.45		
Basic and diluted earnings (loss) per share	\$	(3.67)	\$	(0.29)	\$	2.09		

FORTREA HOLDINGS INC. CONSOLIDATED AND COMBINED STATEMENTS OF COMPREHENSIVE INCOME (LOSS) (in millions, except per share data)

Years Ended December 31, 2024 2023 2022 \$ (328.5) \$ 186.2 Net income (loss) (25.2) \$ Foreign currency translation adjustments (69.3)59.3 (126.1)1.1 Net benefit plan adjustments 1.2 (0.6)Unrealized gain (loss) on derivative instruments 1.4 (1.9)Other comprehensive income (loss) before tax (66.8)58.6 (126.7)(Provision) benefit for income tax related to items of comprehensive income (0.6)0.7 59.3 Other comprehensive income (loss), net of tax (67.4)(126.7)Comprehensive income (loss) \$ (395.9) \$ 34.1 \$ 59.5

FORTREA HOLDINGS INC. CONSOLIDATED AND COMBINED STATEMENTS OF CHANGES IN EQUITY (in millions)

		on Stock	dditional Paid-in		Former Parent	A	ccumulated	A	ccumulated Other	Total
	Shares	Amount	 Capital	_	nvestment	_	Deficit	Co	mprehensive	Equity
Balance at December 31, 2021	_	\$ —	\$ _	\$	3,409.5	\$	_	\$	(148.1)	\$ 3,261.4
Net income	_	_	_		186.2		_		_	186.2
Other comprehensive loss, net of tax	_	_	_		_		_		(126.7)	(126.7)
Net transfers from Former Parent	_	_	_		19.1		_		_	19.1
Balance at December 31, 2022	_	\$ —	\$ 	\$	3,614.8	\$		\$	(274.8)	\$ 3,340.0
Net loss	_		_		43.3		(68.5)		_	(25.2)
Other comprehensive income, net of tax	_	_	_		_		_		59.3	59.3
Special payment to Former Parent	_		_		(1,595.0)		_		_	(1,595.0)
Net transfers to Former Parent	_	_	_		(91.7)		_		_	(91.7)
Reclassification of Former Parent investment to additional paid-in capital	_	_	1,971.4		(1,971.4)					_
Issuance of common stock	88.8	0.1	_		_		_		_	0.1
Stock compensation	_	_	26.6							26.6
Balance at December 31, 2023	88.8	\$ 0.1	\$ 1,998.0	\$	_	\$	(68.5)	\$	(215.5)	\$ 1,714.1
Net loss	_		_		_		(328.5)		_	(328.5)
Other comprehensive loss, net of tax	_	_	_		_		_		(67.4)	(67.4)
Stock compensation	_	_	58.4		_		_		_	58.4
Issuance of common stock under employee stock plan	0.9	_	_		_		_		_	_
Net share settlement tax payments from issuance of stock to employees	_	_	(14.4)		_		_		_	(14.4)
Other	_	_	0.2		_		_		_	0.2
Balance at December 31, 2024	89.7	\$ 0.1	\$ 2,042.2	\$		\$	(397.0)	\$	(282.9)	\$ 1,362.4

FORTREA HOLDINGS INC. CONSOLIDATED AND COMBINED STATEMENTS OF CASH FLOWS (in millions)

	Years Ended December 31.			
		2024	2023	2022
CASH FLOWS FROM OPERATING ACTIVITIES:				
Net income (loss)	\$	(328.5)	\$ (25.2)) \$ 186.2
Adjustments to reconcile net income (loss) to net cash provided by operating activities:				
Depreciation and amortization		86.9	98.0	93.6
Stock compensation		58.4	42.7	25.4
Credit loss expense		22.2	27.8	3.4
Operating lease right-of-use asset expense		14.0	27.4	24.9
Operating lease right-of-use asset impairment		4.8	_	_
Goodwill and other asset impairments		24.0	13.4	9.8
Deferred income taxes		(24.6)	(41.6	(16.5)
Loss on sale of business		19.6	_	_
Write-off of debt issuance costs		12.2	_	_
Other, net		9.3	(1.0	4.1
Change in assets and liabilities:				
Decrease (increase) in accounts receivable and unbilled services, net		309.9	(53.4	(108.4)
(Increase) in prepaid expenses and other		(78.1)	(3.4	(9.1)
Increase in accounts payable		7.2	55.3	24.8
Increase (decrease) in deferred revenue		140.0	(2.2	(30.1)
(Decrease) increase in accrued expenses and other		(14.5)	30.6	(125.4)
Net cash provided by operating activities		262.8	168.4	82.7
CASH FLOWS FROM INVESTING ACTIVITIES:				
Capital expenditures		(25.5)	(40.3)) (54.4)
Proceeds from sale of business, net		276.6	_	_
Proceeds from sale of assets		0.5	8.5	0.4
Net cash provided by (used for) investing activities		251.6	(31.8)	(54.0)
CASH FLOWS FROM FINANCING ACTIVITIES:				
Proceeds from revolving credit facilities		826.5	164.0	_
Payments on revolving credit facilities		(826.5)	(164.0) —
Proceeds from term loans		_	1,061.4	_
Proceeds from issuance of senior notes			570.0	_
Debt issuance costs		(0.7)	(26.4)) —
Principal payments on long-term debt		(482.7)	(15.4) —
Payments for taxes related to net share settlement of stock awards		(14.4)	_	_
Special payment to Former Parent		_	(1,595.0) —
Net transfers to Former Parent			(135.4)	(6.3)
Net cash used for financing activities		(497.8)	(140.8)	(6.3)
Effect of exchange rate changes on cash and cash equivalents		(6.7)	2.4	
Net change in cash and cash equivalents		9.9	(1.8) 15.8
Cash and cash equivalents at beginning of period		108.6	110.4	94.6
Cash and cash equivalents at end of period	\$	118.5	\$ 108.6	\$ 110.4

The cash flows related to discontinued operations have not been segregated and are included in the consolidated and combined statements of cash flows.

(in millions, except per share data)

1. BUSINESS

Description of Business

Fortrea Holdings Inc. ("Fortrea" or the "Company"), a Delaware corporation incorporated on January 31, 2023, is a leading global contract research organization ("CRO") providing biopharmaceutical product and medical device development solutions to pharmaceutical, biotechnology and medical device customers. The Company offers customers highly flexible delivery models that include Full Service, Functional Service Provider, and Hybrid Service structures. The Company has a rich history of providing clinical development services for more than 30 years across more than 20 therapeutic areas, first as Covance and later as Labcorp Drug Development. On June 30, 2023, the Company completed a spin-off (the "Spin" or the "Separation") from Labcorp Holdings Inc. ("Labcorp" or "Former Parent"). The Company leverages its global scale, clinical data insights, scientific and therapeutic expertise, technology innovation, industry network and decades of experience as a standalone company and as a business unit prior to the Spin to deliver tailored solutions to its customers. With what the Company believes is a distinctive market offering, Fortrea meets growing global demand for clinical development services. The Company has established access to all key markets worldwide through a strategic footprint of primary office locations in five countries (the United States, the United Kingdom, China, India and Singapore) with field operations in other jurisdictions worldwide.

Reportable Segment

The Company manages its business in one reportable segment - Clinical Services, that provides development and consulting services across the clinical pharmacology and clinical development spectrum.

On March 9, 2024, the Company, together with its wholly-owned subsidiary, Fortrea Inc., entered into an Asset Purchase Agreement (the "Purchase Agreement") with Endeavor Buyer LLC, an affiliate of Arsenal Capital Partners, to sell the operations of Fortrea Patient Access Inc. and its subsidiaries and Endpoint Clinical, Inc. and its subsidiaries; which are all collectively referred to as the Enabling Services Segment. The Transaction closed during the second quarter of 2024. Refer to Note 3, "Discontinued Operations" for further discussion.

For all periods presented, the Company's consolidated revenues from continuing operations were generated from the Clinical Services segment, which provides phase I-IV clinical trials, including clinical pharmacology and comprehensive clinical development capabilities. The Company's chief operating decision maker allocates resources and assesses performance for the Clinical Services segment. For further financial information about the segment, see Note 21, "Business Segment Information".

Discontinued Operations

In accordance with the definition of discontinued operations, the Company's decision to sell the assets relating to the Enabling Services Segment represented a strategic shift that had a major effect on the Company's results of operations and assets and liabilities for the periods presented. As a result, the Company has classified the assets and liabilities related to the Enabling Services Segment as assets of discontinued operations and liabilities of discontinued operations on the consolidated balance sheet as of December 31, 2023. The operations of the Enabling Services Segment have been classified as income (loss) from discontinued operations on the consolidated and combined statements of operations for all periods presented.

Unless otherwise noted, discussion within these notes to the consolidated and combined financial statements relates to the Company's continuing operations.

(in millions, except per share data)

Agreements with Labcorp

On June 30, 2023, the Company completed the Spin from Labcorp. The Company has entered into several agreements with Labcorp that govern the relationship of the parties following the Separation, including the Separation and Distribution Agreement, the Tax Matters Agreement, the Employee Matters Agreement, and the Transition Services Agreement with Labcorp, which are described in the Company's Registration Statement on Form 10, as amended ("Form 10"), as filed with the Securities and Exchange Commission (the "SEC"). Under the terms of the Transition Services Agreement, the Company and Labcorp agreed to provide each other certain transitional services. The services and assets to be provided to Fortrea by Labcorp support the Company's enterprise functions, most notably IT applications, network and security support and hosting, as well as finance, human resources, marketing and other administrative support.

2. SUMMARY OF SIGNIFICANT ACCOUNTING POLICIES

Basis of Financial Statement Presentation

Prior to June 30, 2023, Fortrea existed and functioned as part of the consolidated business of Former Parent. The Company's financial statements for periods through the Spin reflect the historical financial position, results of operations and cash flows of the Company, for the periods presented, prepared on a "carve-out" basis and have been derived from the consolidated financial statements and accounting records of Labcorp using the historical results of operations and historical basis of assets and liabilities of the Company, and reflect Labcorp's net investment in the Company. The consolidated financial statements subsequent to June 30, 2023 reflect the financial position, results of operations, and cash flows of Fortrea as a standalone company, whereas all prior periods included consolidated and combined financial statements. The Company's consolidated and combined financial statements for all periods presented are referred to throughout this document as "financial statements."

The Company's financial statements have been prepared in conformity with accounting principles generally accepted in the United States of America ("U.S. GAAP"). The financial statements do not necessarily reflect what the financial position, results of operations, and cash flows would have been had it operated as a standalone company during the prior periods presented.

The consolidated and combined statements of operations include all revenues and costs directly attributable to Fortrea's business. The combined statements of operations for prior periods also include costs for certain centralized functions and programs provided and administered by Labcorp that were allocated to Fortrea. These centralized functions and programs include, but are not limited to legal, tax, treasury, risk management, sales expenses, information technology, human resources, finance, supply chain, executive leadership and stock-based compensation.

These expenses were allocated to Fortrea based on direct usage when identifiable or, when not directly identifiable, on the basis of proportional net revenues or headcount or another reasonable driver, as applicable. Fortrea considers the basis on which the expenses have been allocated to reasonably reflect the utilization of services provided to, or the benefit received by, Fortrea during the prior periods presented. However, the allocations may not reflect the expenses Fortrea would have incurred as an independent company for the prior periods presented and may not be representative of future expenses that may be incurred. Actual costs that may have been incurred if Fortrea had been a standalone company would depend on a number of factors, including, but not limited to, the organizational structure, whether functions were outsourced or performed by employees, and strategic decisions made in areas such as information technology and infrastructure. For a period following the Spin some of these functions are provided by Labcorp.

(in millions, except per share data)

As of December 31, 2022, a Former Parent investment is shown in lieu of common stock and retained earnings accounts in the combined financial statements. The total net effect of the settlement of the transactions between the Company and Labcorp, exclusive of those historically settled in cash, is reflected in the combined statements of cash flows in cash flows from financing activities as net transfers to Former Parent.

All intercompany transactions within the Company have been eliminated. All transactions between the Company and Former Parent have been included in these consolidated and combined financial statements. The Former Parent investment and all due from or due to Former Parent were settled at the time of the Spin. Refer to Note 19, "Transactions with Former Parent" for further information.

Reclassification

Certain previously reported amounts have been reclassified to conform to the current year presentation.

During the quarter ended March 31, 2024, a change in basis of presentation was made to include information technology costs and certain facility costs in selling, general and administrative expenses to improve comparability of costs against peer companies in the clinical research industry. As a result, the Company reclassified \$152.1 and \$175.7 from direct costs, exclusive of depreciation and amortization, to selling, general and administrative expenses, exclusive of depreciation and amortization in the consolidated and combined statement of operations for the years ended December 31, 2023 and December 31,2022, respectively, relating to information technology costs and certain facility costs. There is no impact on total operating expenses, operating income or net income during the years ended December 31, 2023 and December 31, 2022. Direct costs include payroll and related benefits for project-related employees, pass through costs, facility costs related to phase I clinics and other direct costs from the Transition Services Agreement with Labcorp. Selling, general and administrative expenses consist primarily of administrative payroll and related benefit charges, information technology costs, other facility charges, advertising and promotional expenses, administrative travel and credit loss provisions.

Additionally, the Company reclassified \$0.1 from other, net to interest expense in the consolidated and combined statement of operations for the year ended December 31, 2023.

Restatement of Prior Period Financial Statements

In connection with the preparation of the Company's financial statements for the quarter ended March 31, 2024, the Company identified errors impacting previously reported financial information, including to periods prior to the June 30, 2023 Spin. The errors consisted primarily of a goodwill impairment charge as a result of an incorrect carrying value used in the Company's impairment calculation, a reduction in revenue due to the misstatement in the amount of the ultimate resolution of a customer matter, an understatement of expense accruals allocated from Former Parent prior to spin, and an understatement of depreciation expense associated with certain projects that were not depreciated in a timely manner.

Management assessed the materiality of the errors, including the presentation of prior period consolidated financial statements, on a qualitative and quantitative basis in accordance with SEC Staff Accounting Bulletin No. 99, Materiality, codified in Accounting Standards Codification ("ASC") Topic 250, Accounting Changes and Error Corrections. Based on this assessment, the Company concluded that these errors and the related impacts did not result in a material misstatement of the previously issued consolidated and combined financial statements as of and for the fiscal years ended December 31, 2022 and 2023, and the previously issued unaudited condensed consolidated and combined interim financial statements for the quarters ended March 31, June 30, and September 30, 2023. However, correcting the cumulative effect of these errors in the first quarter of 2024 would have had a significant effect on the results of operations for that period.

(in millions, except per share data)

Therefore, the relevant prior periods' financial statements and related footnotes, for these and other immaterial errors for comparative purposes, have been corrected.

A summary of the corrections to the impacted financial statement line items from the previously issued financial statements are presented in Note 22, "Immaterial Financial Restatement and Reclassifications to Prior Period Financial Statements."

Use of Estimates

The preparation of financial statements in conformity with generally accepted accounting principles requires the Company to make estimates and assumptions that affect the reported amounts of assets and liabilities and disclosure of contingent assets and liabilities at the date of the financial statements and the reported amounts of revenues and expenses during the reported periods. Significant estimates include revenue recognition, deferred tax assets, restructuring reserves, stock based compensation, valuation of goodwill and intangibles, amortization lives for acquired intangible assets, and the fair values of assets acquired and liabilities assumed in business combinations. Actual results could materially differ from those estimates.

Recognition of Revenues

The Company provides phase I through phase IV clinical development services to pharmaceutical, biotechnology, and medical device companies worldwide. A majority of the Company's revenues are earned under contracts that are long term in nature, ranging in duration from a few months to many years. The majority of the Company's contracts contain a single performance obligation, as the Company provides a significant service of integrating all promises in the contract and the promises are highly interdependent and interrelated with one another. For contracts that include multiple performance obligations, the Company allocates the contract value to the goods and services proportionately based on the determined stand-alone selling price. The Company uses an observable price, typically a price list. If a price list is not available, the Company will estimate the stand-alone selling price using either market prices or an "expected cost plus margin" approach. The total contract value is estimated at the beginning of the contract and is equal to the amount expected to be billed to the customer. Other payments and billing adjustments may also factor into the calculation of total contract value, such as the reimbursement of out-of-pocket costs and volume-based rebates. These contracts generally take the form of fixed-price, fee-for-service or software-as-a-service arrangements subject to pricing adjustments based on changes in scope.

Fixed-price contracts are typically recognized as revenue over time based on a proportional-performance basis, using either input or output methods that are specific to the service provided. In an output method, revenue is determined by dividing the actual units of output achieved by the total units of output required under the contract and multiplying that percentage by the total contract value. When using an input method, revenue is recognized by dividing the actual costs incurred by the total estimated cost expected to complete the contract and multiplying that percentage by the total contract value. Contract costs principally include direct labor and reimbursable out-of-pocket costs. The estimate of total costs expected to complete the contract requires significant judgment and estimates are based on various assumptions of events that often span several years. These estimates are reviewed periodically and any adjustments are recognized on a cumulative catch-up basis in the period they become known.

Fee-for-service contracts are typically priced based on transaction volume or time and materials. For volume-based contracts the contract value is entirely variable and revenue is recognized as the specific product or service is completed. For services billed based on time and materials, revenue is recognized using the right to invoice practical expedient.

(in millions, except per share data)

Software as a service ("SaaS") arrangements represent a single promise to provide continuous access to a hosted software platform. As each day of providing access to the platform is substantially the same, and the customer simultaneously receives and consumes the benefits as access is provided, the Company recognizes revenue using an output method based on time elapsed, which is on a straight-line basis over the course of the contracted SaaS hosting period.

Contracts are often modified to account for changes in contract specifications and requirements. Generally, when contract modifications create new performance obligations, the modification is considered to be a separate contract and revenue is recognized prospectively. When contract modifications change existing performance obligations, the impact on the existing transaction price and measure of progress for the performance obligation to which it relates is generally recognized as an adjustment to revenue (either as an increase in or a reduction of revenue) on a cumulative catch-up basis.

Most contracts are terminable with or without cause by the customer, either immediately or upon notice. These contracts typically require payment to the Company of expenses to wind-down the study or project, fees earned to date and, in some cases, a termination fee or a payment to the Company of some portion of the fees or profits that could have been earned by the Company under the contract if it had not been terminated early. Termination fees are included in revenues when services are performed and realization is assured.

Contract costs

The Company incurs sales commissions in the process of obtaining contracts with customers, which are recoverable through the service fees in the contract. Sales commissions that are payable upon contract award are recognized as assets and amortized over the expected contract term, along with the related payroll tax expense. The amortization of commission expense is based on the weighted average contract duration for all commissionable awards in the respective business in which the commission expense is paid, which approximates the period over which goods and services are transferred to the customer. The amortization period of sales commissions ranges from approximately 1 to 4 years, depending on the business. For short-term contracts, the Company applies the practical expedient which allows costs to obtain a contract to be expensed when incurred if the amortization period of the assets that would otherwise have been recognized is one year or less. Amortization of assets from sales commissions is included in selling, general, and administrative expense.

The Company incurs costs to fulfill contracts with customers, which are recoverable through the service fees in the contract. Contract fulfillment costs include software implementation costs and setup costs for certain services. These costs are recognized as assets and amortized to direct costs over the expected term of the contract to which the implementation relates, which is the period over which services are expected to be provided to the customer. This period typically ranges from 2 to 5 years.

Accounts Receivable, Unbilled Services and Unearned Revenue

Differences in the timing of revenue recognition and associated billing and cash collections result in recording accounts receivable, unbilled services and unearned revenue in the consolidated and combined balance sheets. Payments received in advance of services being provided are contract liabilities recognized as unearned revenue. Revenue recognized in advance of billing is recognized as unbilled services. Once a customer is invoiced, the contract asset is reduced for the amount billed, and a corresponding accounts receivable is recognized. All contract assets are billable to customers within one year from the respective balance sheet date.

(in millions, except per share data)

Allowance for Credit Losses

The Company maintains current receivable amounts with most of its customers. Fluctuations in accounts receivable, net are attributable to a variety of factors including, but not limited to, the timing of cash receipts from customers, the Company's assessment of collectability and corresponding provision for bad debt expense and the inception, transition, modification or termination of customer relationships. The Company regularly monitors and assesses its risk of not collecting amounts owed by customers. This evaluation is based upon an analysis of current and past due amounts, along with relevant history and facts particular to the customer and the evaluation of the recoverability of amounts due. The Company records its allowance for credit losses based on the results of this analysis. The analysis requires the Company to make significant estimates and, as such, changes in facts and circumstances could result in material changes in the allowance for credit losses.

Reimbursed Expenses

The Company is reimbursed by its customers for certain costs, including fees paid to principal investigators and for other out-of-pocket costs (such as travel expenses for the Company's clinical monitors). The Company includes these costs in total operating expenses, and the related reimbursements result in revenue, as the Company is the principal in the applicable arrangements and is responsible for fulfilling the promise to provide the specified services.

Costs and Expenses

Direct costs include payroll and related benefits for project-related employees, reimbursable expenses (pass through costs), transition services agreement costs, information technology costs and other direct costs. Selling, general and administrative expenses consist primarily of administrative payroll and related benefit charges, transition services agreement costs, information technology costs, other facility charges, advertising and promotional expenses, and administrative travel.

Concentration of Credit Risk

Financial instruments that potentially subject the Company to concentrations of credit risk consist primarily of cash and cash equivalents, accounts receivable and unbilled services.

The Company maintains cash and cash equivalents with various major financial institutions. These financial institutions are generally highly rated and geographically dispersed. The Company evaluates the relative credit standing of these financial institutions and has not sustained credit losses from instruments held at financial institutions.

Substantially all of the Company's accounts receivable and unbilled services are with companies in the pharmaceutical, biotechnology and medical device industries. As of December 31, 2024, two pharmaceutical customers accounted for approximately 22.2% and 13.8% of the Company's combined gross accounts receivable and unbilled services. As of December 31, 2023, two pharmaceutical customers accounted for approximately 17.0% and 11.2% of the Company's combined gross accounts receivable and unbilled services. Additionally, for the year ended December 31, 2024, two customers accounted for approximately 14.3% and 10.5% of revenue, for the year ended December 31, 2023, two customers accounting for approximately 11.6% and 11.4% of revenue, and for the year ended December 31, 2022, no customer accounted for more than 10% of revenues. Concentrations of credit risk are mitigated due to the number of the Company's customers as well as their dispersion across many different geographic regions. Additionally, the Company applies assumptions and judgments, including historical collection experience and reasonable and supportable forecasts, for assessing collectability and determining allowances for doubtful accounts.

(in millions, except per share data)

Stock Compensation Plans

Certain employees participate in the stock compensation plans sponsored by Fortrea. The Company's stock compensation awards consist of stock options, restricted stock unit awards and performance share awards and are based on its common shares. Compensation expense for all stock-based employee grants are recognized based on the fair value of the Company's shares on the date of grant. Stock-based compensation expense is recognized net of an estimated forfeiture rate on a straight-line basis over the requisite service period of the award. The estimation of equity awards that will ultimately vest requires judgment, and the Company considers many factors when estimating expected forfeitures, including types of awards and historical experience. Forfeitures are recognized as a reduction of compensation expense in earnings in the period in which they occur. The consolidated and combined statements of operations also include an allocation of the Former Parent's corporate and shared employee stock-based compensation expenses. See Note 15, "Stock Compensation Plans" for additional information.

Cash Equivalents

Cash and cash equivalents consist of highly liquid instruments, such as commercial paper, time deposits, and other money market instruments, which have maturities when purchased of three months or less.

Property, Plant and Equipment

Property, plant and equipment are recorded at cost. Depreciation and amortization expense is computed on all classes of assets based on their estimated useful lives, as indicated below, using the straight-line method.

		Years	s
Buildings and building improvements	10) -	40
Machinery and equipment	5	-	10
Furniture and fixtures	3	-	10
Software	3	_	10

Leasehold improvements are amortized over the shorter of their estimated useful lives or the term of the related leases. Expenditures for repairs and maintenance are expensed as incurred. Retirements, sales and other disposals of assets are recorded by removing the cost and accumulated depreciation from the related accounts with any resulting gain or loss reflected in the consolidated and combined statements of operations.

Long-lived assets are reviewed for impairment whenever events or changes in circumstances indicate that the carrying amounts may not be recoverable. If the carrying value is no longer recoverable based upon the undiscounted future cash flows of the asset, the amount of the impairment is the difference between the carrying amount and the fair value of the asset.

Capitalized Software Costs

The Company capitalizes purchased software that is ready for service and capitalizes software development costs incurred on significant projects starting from the time that the preliminary project stage is completed and the Company commits to funding a project until the project is substantially complete and the software is ready for its intended use. Other computer software maintenance costs related to software development are expensed as incurred. Capitalized software costs are amortized using the straight-line method over the estimated useful life of the underlying system ranging from three to ten years, generally five years. Amortization begins once the underlying system is substantially complete and ready for its intended use.

(in millions, except per share data)

Cloud Computing Arrangements

The Company defers costs incurred with the implementation of a cloud computing arrangement that is a service contract, consistent with its policy for software developed or obtained for internal use. Deferred cloud computing arrangement implementation costs are amortized using the straight-line method over the remaining term of the related hosting contract. As of December 31, 2024 the Company has a current asset of \$2.5 included in prepaid expenses and other and a non-current asset of \$18.7 included in other assets, net in the consolidated balance sheets that have been deferred in conjunction with implementations. There were no deferred costs for cloud computing arrangements as of December 31, 2023.

Goodwill

The Company assesses goodwill for impairment at least annually or whenever events or changes in circumstances indicate that the carrying amount of goodwill may not be recoverable. The annual impairment test for goodwill includes an option to perform a qualitative assessment of whether it is more likely than not that a reporting unit's fair value is less than its carrying value. Reporting units are businesses with discrete financial information that is available and reviewed by management. If the Company determines that it is more likely than not that the fair value of a reporting unit is less than its carrying value, then the Company performs a quantitative goodwill impairment test. The Company may also choose to bypass the qualitative assessment for any reporting unit in its goodwill assessment and proceed directly to performing the quantitative assessment. The Company recognizes an impairment charge for the amount by which the reporting unit's carrying amount exceeds its fair value.

In the qualitative assessment, the Company considers relevant events and circumstances for each reporting unit, including (i) current year results, (ii) financial performance versus management's annual and five-year strategic plans, (iii) changes in the reporting unit carrying value since prior year, (iv) industry and market conditions in which the reporting unit operates, (v) macroeconomic conditions, including discount rate changes, and (vi) changes in products or services offered by the reporting unit. If applicable, performance in recent years is compared to forecasts included in prior quantitative valuations. Based on the results of the qualitative assessment, if the Company concludes that it is not more likely than not that the fair value of the reporting unit is less than its carrying values of the reporting unit, then no quantitative assessment is performed.

The quantitative assessment includes the estimation of the fair value of each reporting unit as compared to the carrying value of the reporting unit. The Company estimates the fair value of a reporting unit using both incomebased and market-based valuation methods. The income-based approach is based on the reporting unit's forecasted future cash flows that are discounted to the present value using the reporting unit's weighted average cost of capital. For the market-based approach, the Company utilizes a number of factors such as operating results, business plans, market multiples, and present value techniques. Based upon the range of estimated values developed from the income and market-based methods, the Company determines the estimated fair value for the reporting unit. If the estimated fair value of the reporting unit exceeds the carrying value, the goodwill is not impaired and no further review is required.

Goodwill is reviewed for impairment whenever events or changes in circumstances indicate that the carrying amounts may not be recoverable. Recoverability of assets to be held and used is determined by the Company at the level for which there are identifiable cash flows, by comparison of the carrying amount of the assets to future undiscounted net cash flows before interest expense and income taxes expected to be generated by the assets. Impairment, if any, is measured by the amount by which the carrying amount of the assets exceeds the fair value of the assets (based on market prices in an active market or on discounted cash flows). Assets to be disposed of are reported at the lower of the carrying amount or fair value.

(in millions, except per share data)

Management performed its annual goodwill impairment testing as of October 1, 2024. Based upon the results of the quantitative assessment, the Company concluded that the fair values of each of its reporting units were greater than the carrying values.

Intangible Assets

Intangible assets are amortized on a straight-line basis over the expected periods to be benefited, as set forth in the table below.

	Year	S
Customer relationships	9 -	25
Technology	2 -	13
Non-compete agreements	3 -	5

Intangible assets are reviewed for impairment whenever events or changes in circumstances indicate that the carrying amounts may not be recoverable. If the carrying value is no longer recoverable based upon the undiscounted future cash flows of the asset, the amount of the impairment is the difference between the carrying amount and the fair value of the asset.

Leases

All leases with a lease term greater than 12 months, regardless of lease type classification, are recorded as an obligation on the balance sheet with a corresponding right-of-use asset. Leases are reflected as liabilities on the commencement date of the lease based on the present value of the lease payments to be made over the lease term. Right-of-use assets are valued at the initial measurement of the lease liability, plus any initial direct costs or rent prepayments, minus lease incentives and any deferred lease payments. The classification will determine whether lease expense is recognized based on an effective interest method or on a straight-line basis over the term of the lease.

A certain number of these leases contain rent escalation clauses either fixed or adjusted periodically for inflation or market rates that are factored into the Company's determination of lease payments. As most of the Company's leases do not provide an implicit rate, the Company estimates an incremental borrowing rate based on the credit quality of the Company and by comparing interest rates available in the market for similar debt financing, and adjusting this amount based on the impact of collateral over the term of each lease. The Company uses this rate to discount payments to present value. Some operating leases contain renewal options, some of which also include options to early terminate the leases. The exercise of these options is at the Company's discretion and the Company evaluates each renewal option to determine if it is reasonably possible to be exercised and should be included in the accounting lease term. See Note 8, "Leases" to the consolidated and combined financial statements.

Restructuring

Restructuring charges consist primarily of severance and facility charges, including right-of-use asset impairments. The Company evaluates the nature of these costs to determine if they relate to ongoing benefit arrangements which are accounted for under ASC 712, Compensation - Nonretirement Postemployment Benefits, or one-time benefit arrangements which are accounted for under ASC 420, Exit or Disposal Cost Obligations. The Company records a liability for ongoing employee termination benefits when it is probable that an employee is entitled to the benefit and the amount can be reasonably estimated. One-time employee termination costs are recognized upon notification to the impacted employees, unless future service is required, in which case the costs are recognized ratably over the future service period. All other related costs are recognized when incurred.

FORTREA HOLDINGS INC NOTES TO CONSOLIDATED AND COMBINED FINANCIAL STATEMENTS (in millions, except per share data)

Income Taxes

During the periods prior to 2023, the operations of the Company were included in the consolidated U.S. federal, certain state and local, and foreign income tax returns filed by Labcorp. In 2023, for U.S. federal and state purposes, the Company was included in the tax returns filed by Labcorp for the period prior to the Spin. For the periods after the Spin, the Company will file its U.S. federal and state filings as a separate taxpayer. The Company filed its foreign income tax returns for 2023 inclusive of activity for the entire year. The income tax provision in the combined financial statements for the year ended December 31, 2022 was calculated using the separate return basis, as if the Company was a separate taxpayer for the full year. For the year ended December 31, 2023, the activity prior to the Spin was calculated on a carve-out basis while the post Spin period was based on as-reported amounts. For the year ended December 31, 2024, the income tax provision was calculated based on full year, as-reported amounts. The provision for income taxes is determined using the asset and liability approach. Under this approach, deferred income taxes represent the expected future tax consequences of temporary differences between the carrying amounts and tax basis of assets and liabilities. The Company records a valuation allowance to reduce its deferred tax assets when uncertainty regarding their realizability exists. The Company recognizes and measures its uncertain tax positions based on the rules under Accounting Standards Codification ("ASC") 740, "Income Taxes". Interest and penalties related to these unrecognized tax benefits are reported in income tax expense.

(in millions, except per share data)

Derivative Financial Instruments

The Company addresses its exposure to market risks, principally the market risk associated with changes in interest rates and currency exchange rates, through a program of risk management that includes, from time to time, the use of derivative financial instruments. The Company does not hold or issue derivative financial instruments for trading purposes. The Company does not believe that its exposure to market risk is material to the Company's financial position or results of operations.

Interest rate swap agreements, which are used by the Company from time to time in the management of interest rate exposure, are accounted for at fair value. These derivative instruments are accounted for as cash flow hedges and recognized as assets and liabilities, as applicable, and classified as current or noncurrent based on the swap's settlement dates. The derivative instruments have been assessed and are considered to be perfectly effective hedges and accordingly, changes in the fair value of the interest rate swaps are initially recorded in the consolidated and combined statements of comprehensive income (loss). Cash flows from the interest rate swaps are included in operating activities.

Foreign currency forward contracts, which are used by the Company to hedge the Company's foreign currency exposure, are accounted for at fair value. These contracts are short-term in nature and are not designated hedging instruments; therefore changes in the fair value of the Company's foreign currency forward contracts are recognized directly in earnings. Cash flows from the foreign currency forward contracts are included in operating activities.

Fair Value of Financial Instruments

Fair value measurements for financial assets and liabilities are determined based on the assumptions that a market participant would use in pricing an asset or liability. A three-tiered fair value hierarchy draws distinctions between market participant assumptions based on (i) observable inputs such as quoted prices in active markets (Level 1), (ii) inputs other than quoted prices in active markets that are observable either directly or indirectly (Level 2), and (iii) unobservable inputs that require the Company to use present value and other valuation techniques in the determination of fair value (Level 3).

The carrying amounts of cash and cash equivalents, accounts receivable, income taxes receivable, and accounts payable are considered to be representative of their respective fair values due to their short-term nature.

Foreign Currencies

For subsidiaries outside of the U.S. that operate in a local currency environment, income and expense items are translated to U.S. dollars at the monthly average rates of exchange prevailing during the period, assets and liabilities are translated at period-end exchange rates and equity accounts are translated at historical exchange rates. Translation adjustments are accumulated in a separate component of equity in the balance sheets and are included in the determination of comprehensive income in the combined statements of comprehensive income (loss) and combined statements of changes in equity. Transaction gains and losses are included in the determination of net income in the consolidated and combined statements of operations.

Earnings Per Share

Basic earnings per share is computed by dividing net earnings by the weighted average number of common shares outstanding. Diluted earnings per share is computed by dividing net earnings including the impact of dilutive adjustments by the weighted average number of common shares outstanding plus potentially dilutive shares, as if they had been issued at the earlier of the date of issuance or the beginning of the period presented. Potentially

(in millions, except per share data)

dilutive common shares result primarily from the Company's stock options, restricted stock units, and performance share awards.

(in millions, except per share data)

Recently Issued and Adopted Accounting Standards

In November 2023, the Financial Accounting Standards Board ("FASB") issued Accounting Standards Update ("ASU") 2023-07, Segment Reporting (Topic 280): Improvements to Reportable Segment Disclosures, to improve reportable segment disclosure requirements. The new guidance requires disclosure of significant segment expenses that are regularly provided to the chief operating decision maker and included in the reported measure of segment profit or loss. It does not change the definition of a segment or the guidance for determining reportable segments. The Company has adopted this ASU, see Note 21, "Business Segment Information." The adoption of this standard did not have a material impact on the Company's results of operations, financial position or cash flows.

In December 2023, the FASB issued guidance to require qualitative and quantitative updates to the rate reconciliation and income taxes paid disclosures, among others, in order to enhance the transparency of income tax disclosures, including consistent categories and greater disaggregation of information in the rate reconciliation and income taxes paid by jurisdiction. This guidance is effective for fiscal years beginning after December 15, 2024, with early adoption permitted. The amendments should be applied prospectively; however, retrospective application is also permitted. The Company is currently evaluating the impact this guidance will have on its financial statement disclosures.

In November 2024, the FASB issued ASU 2024-03, Income Statement - Reporting Comprehensive Income - Expense Disaggregation Disclosures (Subtopic 220-40), Disaggregation of Income Statement Expenses. The new guidance requires disclosure of certain costs and expenses in the notes to the financial statements. This guidance is effective for fiscal years beginning after December 15, 2026 and interim reporting periods beginning after December 15, 2027. Early adoption is permitted. The disclosures required under the guidance can be applied either prospectively to financial statements issued for reporting periods after the effective date or retrospectively to any or all periods presented in the financial statements. The Company is currently evaluating the impact this guidance will have on its financial statement disclosures.

3. DISCONTINUED OPERATIONS

On March 9, 2024, the Company entered into the Purchase Agreement with Endeavor Buyer LLC, an affiliate of Arsenal Capital Partners, pursuant to which Fortrea Inc. agreed to sell, and to cause its affiliates to sell, net assets relating to its Enabling Services Segment (the "Transaction"), specifically its Patient Access and Endpoint businesses, including the sale of equity interests of Fortrea Patient Access Inc. and its subsidiaries and Endpoint Clinical, Inc. and its subsidiaries. The final adjusted purchase price for the Transaction was \$340.0, subject to customary purchase price adjustments, with \$295.0 paid at closing and \$45.0 to be paid upon achievement of certain transition-related milestones. The Transaction closed during the second quarter of 2024. Estimated proceeds of \$285.2 resulted in a loss on disposal of \$19.6, subject to further adjustment based on customary purchase price adjustments.

(in millions, except per share data)

Financial Information of Discontinued Operations

The following table summarizes the significant line items included in income (loss) from discontinued operations, net of income tax in the consolidated and combined statements of operations for the years ended December 31, 2024, 2023 and 2022:

	Years Ended December 31,					
	2024		2023			2022
Revenues	\$	106.4	\$	263.3	\$	259.1
Costs and expenses:						
Direct costs, exclusive of depreciation and amortization		66.4		176.8		155.5
Selling, general and administrative expenses, exclusive of depreciation and amortization		25.4		52.9		50.2
Depreciation and amortization		1.6		8.7		8.1
Long-lived and goodwill asset impairments		24.0		13.4		_
Restructuring and other charges		0.5		3.1		4.6
Total costs and expenses		117.9		254.9		218.4
Operating income (loss)		(11.5)		8.4		40.7
Other expense:						
Foreign exchange gain (loss)		0.1		(0.2)		0.4
Loss on sale of a business		(19.6)		_		_
Other, net		0.1		(0.1)		0.1
Income (loss) from discontinued operations before income taxes		(30.9)		8.1		41.2
Income tax expense		26.1		1.6		0.9
Income (loss) from discontinued operations, net of tax	\$	(57.0)	\$	6.5	\$	40.3

	Years Ended December 31,							
		2024		2023		2022		
Gain (loss) from operations of discontinued component	\$	(37.4)	\$	6.5	\$	40.3		
Loss on disposal of discontinued operations		(19.6)		_		_		
Gain (loss) on discontinued operations	\$	(57.0)	\$	6.5	\$	40.3		

In the first quarter of 2024, as a result of the negotiated sale price of the Patient Access and Endpoint businesses, the Company evaluated the Enabling Services Segment for impairment and determined that it was more likely than not that the carrying value of the assets exceeded its fair value. Accordingly, an impairment analysis was performed, which resulted in a goodwill impairment charge of \$24.0. In addition, an impairment charge of \$13.4 was recognized specific to the Enabling Services Segment in the fourth quarter of 2023 as part of the Company's annual impairment testing where it was determined that it was more likely than not that the carrying value of the assets exceeded its fair value.

(in millions, except per share data)

The following table summarizes the carrying value of the significant classes of assets and liabilities classified as discontinued operations as of December 31, 2023:

	December 31, 2023
ASSETS	
Current assets:	
Cash and cash equivalents	\$ _
Accounts receivable and unbilled services, net	60.4
Prepaid expenses and other	8.7
Total current assets	69.1
Property, plant and equipment, net	40.6
Goodwill, net	276.5
Intangible assets, net	43.1
Other assets, net	8.6
Total assets of discontinued operations	\$ 437.9
LIABILITIES	
Current liabilities:	
Accounts payable	\$ 4.5
Accrued expenses and other current liabilities	17.3
Unearned revenue	28.4
Short-term operating lease liabilities	2.3
Total current liabilities	52.5
Operating lease liabilities	3.7
Other liabilities	27.9
Total liabilities of discontinued operations	\$ 84.1

The cash flows related to discontinued operations have not been segregated and are included in the consolidated and combined statements of cash flows. The following table summarizes depreciation and amortization, capital expenditures and the significant cash flow and noncash items from discontinued operations for the years ended December 31, 2024, 2023 and 2022:

	 Years Ended December 31,						
	2024		2023		2022		
Depreciation and amortization	\$ 1.6	\$	8.7	\$	8.1		
Goodwill impairment	24.0		13.4		_		
Loss on sale of business	19.6		_		_		
Capital expenditures	7.4		15.9		10.3		

There are no significant operating or investing noncash items related to discontinued operations for the years ended December 31, 2024, 2023 and 2022.

4. REVENUES

The Company's revenues by geography for the years ended December 31, 2024, 2023 and 2022 are as follows:

(in millions, except per share data)

	_		years Ended De	cemp	per 31, 2024		
		North America	Europe		Other	Total	
Revenues	\$	1,269.5	\$ 800.0	\$	626.9	\$ 2,696.4	

	Years Ended December 31, 2023								
	Nor	th America		Europe		Other	Total		
Revenues	\$	1,398.4	\$	827.5	\$	616.6	\$	2,842.5	

		Years Ended December 31, 2022							
	No	North America Europe			Other			Total	
Revenues	\$	1,415.5	\$	841.9	\$	579.6	\$	2,837.0	

Revenue from the United States comprises substantially all revenue in North America.

Contract costs

The following table provides information about contract asset balances:

	December 31, 2024			December 31, 2023		
Sales commission assets	\$	22.1	\$	15.8		
Deferred contract costs		1.1		2.0		
Total	\$	23.2	\$	17.8		

Amortization related to sales commission assets for the years ended December 31, 2024, 2023 and 2022, was \$12.0, \$11.5 and \$12.6, respectively. Amortization related to deferred contract costs for the years ended December 31, 2024, 2023 and 2022, was \$1.9, \$2.1 and \$5.3, respectively. The Company applies the practical expedient to not recognize the effect of financing in its contracts with customers, when the difference in timing of payment and performance is one year or less.

Accounts Receivable, Unbilled Services and Unearned Revenue

The following table provides information about accounts receivable, unbilled services, and unearned revenue from contracts with customers:

	ember 31, 2024	December 31, 2023		
Accounts receivable	\$ 156.5	\$	420.2	
Unbilled services	542.3		600.0	
Less: allowance for credit losses	 (39.3)		(31.7)	
Total	\$ 659.5	\$	988.5	
Unearned revenue	\$ 353.3	\$	214.2	

Revenue recognized during the period, that was included in the unearned revenue balance at the beginning of the period, was \$155.5, \$176.4 and \$199.2 for the years ended December 31, 2024, 2023 and 2022, respectively. Additionally, as of the year ended December 31, 2024, the Company had sold \$300.0 of receivables as described in the *Receivables Securitization Program* section below.

(in millions, except per share data)

Credit Loss Rollforward

The Company estimates future expected losses on accounts receivable and unbilled services over the remaining collection period of the instrument.

The rollforward for the allowance for credit losses for the years ended December 31, 2024 and 2023, is as follows:

Allowance for credit losses as of December 31, 2022	\$ 12.7
Credit loss expense	27.8
Write-offs	(8.8)
Allowance for credit losses as of December 31, 2023	\$ 31.7
Credit loss expense	22.2
Write-offs	(14.6)
Allowance for credit losses as of December 31, 2024	\$ 39.3

Performance Obligations Under Long-Term Contracts

As of December 31, 2024, approximately \$4,430.5 of revenues are expected to be recognized from remaining performance obligations. The Company expects to recognize approximately 27.5% of the existing performance obligations as of December 31, 2024, as revenue over the next 12 months, and the remaining balance thereafter. The Company's long-term contracts generally range from one to eight years.

During the year ended December 31, 2024, there were reductions of approximately \$61 in revenue related to performance obligations partially satisfied in previous periods. For the year ended December 31, 2024, the change was associated with both changes in estimated effort to complete customer contract obligations and changes in scope or price. For the year ended December 31, 2024, the change in estimate resulted in an estimated reduction to revenue of \$29, and an increase in loss from continuing operations of \$29 and in loss per share of \$0.33.

During the year ended December 31, 2023, there were reductions of approximately \$60 in revenue related to performance obligations partially satisfied in previous periods. During the year ended December 31, 2022, there was recognition of approximately \$72 in revenue related to performance obligations partially satisfied in previous periods. Substantially all of these adjustments were associated with changes in scope or price for full service clinical studies. The gross and net amounts of revenue recognized solely from changes in estimates were not material.

Accounts Receivable Purchase Program

On June 23, 2023, Fortrea entered into an accounts receivable purchase program ("ARPP") with a financial institution (the "Financial Institution"). The ARPP established a receivables factoring facility whereby the Company could sell up to \$80.0 in customer receivables based on the availability of certain eligible receivables and the satisfaction of certain conditions. Under the facility, the Company could sell eligible receivables and retain no interest in the transferred receivables other than collection and administrative functions for the Financial Institution.

The Company accounted for these receivable transfers as sales and derecognized the sold receivables from its balance sheets. The fair value of the sold receivables approximated their book value due to their short-term nature. The Company continued to service, administer and collect the receivables on behalf of the Financial Institution and did not receive a servicing fee as part of the arrangement. On June 28, 2023, \$17.5 of receivables were sold with net proceeds of \$17.3. The ARPP was terminated in May 2024, and there were no receivables outstanding as of the date of termination.

(in millions, except per share data)

Receivables Securitization Program

On May 6, 2024, the Company entered into a three-year \$300.0 accounts receivable securitization program (the "Receivables Facility"). Under this program, Fortrea Inc. conveys receivable balances to a wholly-owned, bankruptcy-remote special purpose entity ("SPE"), who in turn, may sell receivables to a third-party financial institution in exchange for cash. The facility is without recourse to the Company or any subsidiaries of the Company, other than with respect to limited indemnity obligations of Fortrea Inc., in respect to the character of the receivables sold and as to the performance of its duties as servicer and a limited performance guaranty by the Company. All unsold accounts receivables held by the SPE are pledged as collateral to secure the collectability of the sold receivables. The Receivables Facility is scheduled to terminate on May 6, 2027, unless terminated earlier pursuant to its terms.

As of December 31, 2024, the Company had sold \$300.0 of receivables, which were derecognized from the Company's consolidated balance sheet, with net proceeds of \$297.9, as described in the *Accounts Receivable*, *Unbilled Services and Unearned Revenue* section above. Total costs associated with the sale were \$12.3 for the year ended December 31, 2024 and are included within selling, general and administrative costs in the consolidated statement of operations for the year ended December 31, 2024. The proceeds related to the Receivables Facility are reflected in cash from operating activities in the consolidated statement of cash flows.

5. RESTRUCTURING AND OTHER CHARGES

The Company regularly undertakes various programs aimed at increasing efficiency, utilizing lower cost locations and adapting to changes in the needs of its customers. These programs include the regular review of the number and location of the Company's existing employees and facilities compared to the shifting needs of its customers, developments in technology and remote working, and its capabilities to utilize lower cost locations. Restructuring and other charges are not allocated to the Company's reportable segment as they are not part of the segment performance measures regularly reviewed by management.

During 2023, the Company took actions to reduce overcapacity, align resources, and restructure certain operations. These actions, which primarily relate to employee severance benefits accounted for under ASC 420, *Exit or Disposal Cost Obligations* and right-of-use asset impairment charges, included eliminating redundant positions and aligning resources and facilities for cost improvements and to meet customer requirements. In addition, in the fourth quarter of 2024, the Company approved a restructuring plan to streamline its operations and eliminate redundant positions. The Company recorded a restructuring charge of \$21.3 related to this 2024 plan, which relate primarily to severance benefits and are accounted for under ASC 712, *Compensation - Nonretirement Postemployment Benefits*. Actions under these restructuring plans are expected to continue through 2025.

2024 Restructuring

During 2024, the Company recorded net restructuring charges of \$50.1, including impairment of facility related assets of \$4.8 and other charges of \$7.1, which are reflected within restructuring and other charges in the consolidated and combined statements of operations. The charges were comprised of \$46.7 in severance and other employee costs and \$7.2 in lease and other facility-related costs. The charges were partially offset by the reversal of the previously established liability of \$0.8 in unused severance and \$3.0 in unused facility-related costs. The Company expects the restructuring and other charges accrued as of December 31, 2024 will be paid within the next twelve months and are included within accrued expenses and other current liabilities on the accompanying consolidated balance sheet.

FORTREA HOLDINGS INC NOTES TO CONSOLIDATED AND COMBINED FINANCIAL STATEMENTS (in millions, except per share data)

2023 Restructuring

During 2023, the Company recorded net restructuring charges of \$21.2 which were comprised of \$17.4 in severance and other employee costs and \$3.8 in lease and other facility-related costs.

2022 Restructuring

During 2022, the Company recorded net restructuring charges of \$25.9, including impairment of facility related assets of \$2.0, which are reflected within restructuring and other charges in the combined statements of operations. The charges were comprised of \$15.0 in severance and other employee costs and \$11.1 in lease and other facility-related costs. The charges were partially offset by the reversal of the previously established liability of \$0.2 in unused severance.

The Company recorded restructuring and other charges as follows:

	Years Ended December 31,								
	2024			2023	2022				
Restructuring charges	\$	45.3	\$	21.0	\$	23.2			
Impairment of facility related assets		4.8		_		2.0			
Restructuring charges allocated from Former Parent		_		0.2		0.7			
Total	\$	50.1	\$	21.2	\$	25.9			

The following represents the Company's restructuring accrual activities for the periods indicated:

	Seven (Emplo	Facility Costs	Total	
Balance as of December 31, 2022	\$	1.8	\$ 4.5	\$ 6.3
Restructuring charges		17.4	3.8	21.2
Cash payments and other adjustments		(18.1)	(5.1)	(23.2)
Balance as of December 31, 2023		1.1	3.2	4.3
Restructuring charges		41.2	0.8	42.0
Reduction of prior restructuring accruals		(0.8)	(3.0)	(3.8)
Cash payments and other adjustments		(18.4)	(0.4)	(18.8)
Balance as of December 31, 2024	\$	23.1	\$ 0.6	\$ 23.7

The current portion of the restructuring liabilities is included in the consolidated balance sheets in accrued expenses and other current liabilities. The non-current portion of the restructuring liabilities is included in the consolidated balance sheets in other liabilities.

The non-current portion of the restructuring liabilities as of December 31, 2024 and 2023, was \$0.0 and \$2.4, respectively.

6. EARNINGS (LOSS) PER SHARE

On June 30, 2023, the Separation from Labcorp was effected through a pro-rata distribution of one share of the Company's common stock for every share of Labcorp common stock held at the close of business on the record date of June 20, 2023. As a result, on June 30, 2023, the Company had 88.8 shares of common stock outstanding. This share amount is being utilized for the calculation of basic earnings per share for all periods presented through the

(in millions, except per share data)

Separation date. As of the Separation date, actual outstanding shares are used to calculate basic weighted average common shares outstanding. Basic earnings per share is computed by dividing net earnings attributable to the Company by the weighted average number of common shares outstanding. Diluted earnings per share is computed by dividing net earnings including the impact of dilutive adjustments by the weighted average number of common shares outstanding plus potentially dilutive shares, as if they had been issued at the earlier of the date of issuance or the beginning of the period presented. Potentially dilutive common shares result primarily from the Company's outstanding stock options, restricted stock awards, restricted stock units ("RSUs"), and performance share awards.

The following represents the computation of basic and diluted earnings (loss) per share from continuing operations per share.

				Years En	ded Decer	nber 31,			
		2024			2023			2022	
	Earnings	Shares	Per Share Amount	Earnings	Shares	Per Share Amount	Earnings	Shares	Per Share Amount
Basic and diluted earnings (loss) from continuing operations per share:									
Net earnings (loss)	\$ (271.5)	89.5	\$ (3.03)	\$ (31.7)	88.8	\$ (0.36)	\$ 145.9	88.8	\$ 1.64

The following represents the computation of basic and diluted earnings (loss) per share from discontinued operations per share.

					Ye	ars Er	nded Decer	nbei	r 31,					
		2024				2023			2022					
	Earnin	igs Shares	Po Sha	are	Earı	nings	Shares		Per Share	Ea	rnings	Shares	S	Per Share
Basic and diluted earnings (loss) from discontinued operations per share:														
Net earnings (loss)	\$ (57	7.0) 89.	.5 \$ (0.64)	\$	6.5	88.8	\$	0.07	\$	40.3	88.8	\$	0.45

Diluted earnings per share represent the potential dilution that could occur if securities or other contracts to issue common stock were exercised or converted into common stock. These potential shares include dilutive stock options and unissued restricted stock awards. Potential common shares are also considered antidilutive in the event of a net loss from operations. There were no dilutive common shares for any period presented as the inclusion would be antidilutive.

The following table summarizes the potential common shares not included in the computation of diluted earnings per share because their impact would have been antidilutive:

	Years 1	Ended Decembe	er 31,		
	2024	2023	2022		
Employee stock options and awards	2.2	0.3	_		
Antidilutive employee stock options and awards excluded based on reporting a net loss for the period	0.8	0.3	_		

FORTREA HOLDINGS INC

NOTES TO CONSOLIDATED AND COMBINED FINANCIAL STATEMENTS

(in millions, except per share data)

7. PREPAID EXPENSES AND OTHER CURRENT ASSETS

The components of prepaid expense and other current assets are as follows:

	mber 31, 024	December 31, 2023		
Prepaid expenses	\$ 58.5	\$	34.1	
Contingent consideration	41.7		_	
Research and development tax credit receivables	34.5		22.0	
Other	35.5		28.5	
Prepaid expenses and other	\$ 170.2	\$	84.6	

8. LEASES

The Company has operating leases for clinical facilities, general office spaces, vehicles, and office equipment. Leases have remaining lease terms of less than a year to 18 years, some of which include options to extend the leases for up to 6 years.

The components of lease expense were as follows:

	 Years Ended December 31,				
	2024		2023		2022
cost	\$ 17.8	\$	26.0	\$	23.6

Supplemental cash flow information related to leases was as follows:

	Years Ended December 31,					
		2024	2023		2022	
Cash paid for amounts included in the measurement of lease liabilities:						
Operating cash flows from operating leases	\$	(19.9) \$	(27.6)	\$	(25.1)	
ROU assets obtained in exchange for lease obligations:						
Operating leases	\$	15.2 \$	60.1	\$	17.5	

Supplemental balance sheet information related to leases was as follows:

	December 31, 2024		December 31, 2023	
Operating lease ROU assets (included in Property, plant and equipment, net)	\$	66.2	\$	74.7
Short-term operating lease liabilities		13.4		17.2
Operating lease liabilities		60.6		62.8
Total operating lease liabilities	\$	74.0	\$	80.0
Weighted Average Remaining Lease Term		10.1 years		9.6 years
Weighted Average Discount Rate		5.7%		5.1%

(in millions, except per share data)

Maturities of lease liabilities are as follows:

Year ended December 31, 2024	Operating Leases	
2025	\$	16.5
2026		12.4
2027		8.9
2028		8.2
2029		7.8
Thereafter		46.1
Total lease payments	\$	99.9
Less imputed interest		(25.9)
Less current portion		(13.4)
Total maturities, due beyond one year	\$	60.6

There was \$2.9 and \$0.2 rent expense for short term leases with a term less than one year for the years ended December 31, 2024 and 2023 and no rent expense for short term leases with a term less than one year for the year ended December 31, 2022. Additionally, the Company earned \$3.4, \$1.7 and \$0.0 in sublease income for the years ended December 31, 2024, 2023 and 2022.

Variable lease payment amounts that cannot be determined at the commencement of the lease, such as increases in lease payments based on changes in index rates or usage, are not included in the right-of-use assets or lease liabilities and are expensed as incurred. The Company records variable lease payments that do not depend on a rate index, primarily for purchase volume commitments, as variable cost when incurred. There were no variable payments for the years ended December 31, 2024, 2023 and 2022.

9. PROPERTY, PLANT AND EQUIPMENT, NET

	mber 31, 024	Dec	ember 31, 2023
Buildings and leasehold improvements	\$ 82.2	\$	77.8
Software	82.3		77.8
Machinery and equipment	66.7		68.0
Furniture and fixtures	13.5		14.1
Construction in progress	9.5		9.6
Operating lease ROU assets	66.2		74.7
	320.4		322.0
Less accumulated depreciation	(164.1)		(149.4)
	\$ 156.3	\$	172.6

Depreciation expense of property, plant and equipment, net was \$24.5, \$28.6 and \$23.0 for the years ended December 31, 2024, 2023 and 2022, respectively, including software amortization of \$4.3, \$11.7 and \$9.0 for the years ended December 31, 2024, 2023 and 2022, respectively.

(in millions, except per share data)

The Company's property, plant and equipment, net by geography as of December 31, 2024 and 2023 are as follows:

	Y6	Years Ended December 31,						
	2	2024						
North America	\$	69.5	\$	74.1				
Europe		71.3		73.2				
Other		15.5		25.3				
Total property, plant and equipment, net	\$	\$ 156.3 \$						

10. GOODWILL AND INTANGIBLE ASSETS

The Company's goodwill and intangible assets are the result of historical acquisitions; primarily the acquisition of Covance in 2015 by Labcorp. Subsequent acquisitions of businesses were allocated to Fortrea based on the inclusion of the business activities using valuations at the time of acquisition.

The changes in the carrying amount of goodwill for the years ended December 31, 2024 and 2023 are as follows:

	Dec	December 31, 2024		,		,		cember 31, 2023
Balance as of January 1	\$	1,739.4	\$	1,707.4				
Foreign currency impact and other adjustments to goodwill		(29.0)		32.0				
Balance at end of year	\$	1,710.4	\$	1,739.4				

The components of identifiable intangible assets are as follows:

	December 31, 2024						December 31, 2023						
		Gross Carrying Amount		cumulated ortization	Ne	et Carrying Amount		Gross Carrying Amount		Accumulated Amortization		t Carrying Amount	
Customer relationships	\$	1,124.1	\$	(469.4)	\$	654.7	\$	1,143.5	\$	(420.1)	\$	723.4	
Technology		27.7		(27.3)		0.4		27.7		(24.5)		3.2	
Other		12.5		(11.9)		0.6		12.5		(11.0)		1.5	
Total	\$	1,164.3	\$	(508.6)	\$	655.7	\$	1,183.7	\$	(455.6)	\$	728.1	

Amortization of intangible assets was \$60.8, \$60.7 and \$62.5 for the years ended December 31, 2024, 2023 and 2022 respectively. Amortization expense of intangible assets is estimated to be \$58.6 in 2025, \$57.8 in 2026, \$57.8 in 2027, \$49.1 in 2028, \$47.6 in 2029, and \$384.8 thereafter.

In 2022, an impairment of identifiable intangible assets of \$9.8 was recorded for impairment of technology assets. There were no goodwill impairment losses for the years ended December 31, 2024, 2023 or 2022.

(in millions, except per share data)

11. DEBT

In connection with the Spin, Fortrea incurred indebtedness in an aggregate principal amount of approximately \$1,640.0, which consisted of borrowings under senior secured term loan facilities and senior secured notes. Fortrea also entered into a \$450.0 senior secured revolving credit facility. Fortrea used the proceeds from these debt transactions to make a cash distribution to Labcorp as consideration for the assets that were contributed to the Company in connection with the Spin.

The current portion of long-term debt consisted of the following:

	Dece	mber 31, 2024	 December 31, 2023
Current portion of 7.5% senior notes due 2030		76.0	\$ _
Current portion of senior secured term loan A facility due 2028		_	25.0
Current portion of senior secured term loan B facility due 2030		_	5.7
Debt issuance discount and fees		(1.2)	(4.6)
Total short-term borrowings and current portion of long-term debt		74.8	\$ 26.1

Long-term debt consisted of the following:

	Decen	nber 31, 2024	Dec	cember 31, 2023
7.5% senior notes due 2030	\$	494.0	\$	570.0
Senior secured term loan A due 2028		417.3		462.5
Senior secured term loan B due 2030		154.7		561.5
Debt issuance discount and fees		(16.3)		(28.1)
Total long-term debt	\$	1,049.7	\$	1,565.9

During the year ended December 31, 2024, the Company paid down \$70.2, on its senior secured term loan A due 2028 ("term loan A") and \$412.5, on its senior secured term loan B due 2030 ("term loan B"). Additionally, in the second quarter of 2024, the Company wrote off \$12.2 of unamortized debt issuance costs associated with the pay down of debt, which were recorded in interest expense in the consolidated and combined statements of operations for the year ended December 31, 2024.

Senior Notes

On June 27, 2023, the Company issued \$570.0 aggregate principal amount of 7.50% senior notes due 2030 (the "Notes"). Interest on these notes is payable semi-annually on January 1 and July 1 of each year. Net proceeds from the offering of the Notes were \$560.2 after deducting expenses of the offering.

The bond indenture for the Notes contains an asset sale covenant that effectively requires the Company to utilize a prorated portion of the Net Cash Proceeds from an Asset Sale, each as defined in the indenture, to retire Notes. Absent an amendment to the indenture or other transaction related to these Notes, Fortrea currently expects that the sale of net assets relating to its Enabling Services Segment will require the Company to offer to repurchase, purchase on the open market or redeem approximately \$76.0 of the Notes during the fourth quarter of 2025, which has been classified as current portion of long-term debt in the consolidated balance sheet as of December 31, 2024.

Credit Facilities

On June 30, 2023, Fortrea entered into a credit agreement (as amended, the "Credit Agreement") providing for (i) a senior secured revolving credit facility in the principal amount of up to \$450.0; (ii) a five-year \$500.0 first lien

(in millions, except per share data)

senior secured term A loan facility; and (iii) a seven-year \$570.0 first lien senior secured term B loan facility. The initial revolving facility includes a \$75.0 swingline sub-facility and a \$75.0 letter of credit sub-facility.

The Company drew on the term loan A and term loan B on June 30, 2023. The net proceeds received for the term A and term B loans were \$491.8 and \$552.9, respectively after deducting underwriting discounts and other expenses. The term A and term B loans will mature on June 30, 2028 and June 30, 2030, respectively. The term loans accrue interest at a per annum rate equal to the sum of, at the option of the Company, a Base Rate or a Term SOFR Rate and the Applicable Margin as defined by the Credit Agreement. As of December 31, 2024, the effective interest rate on the term loan A and term loan B was 6.71% and 8.49%, respectively.

The revolving credit facility is permitted, subject to certain covenant restrictions, to be used for general corporate purposes, including working capital and capital expenditures. There were no balances outstanding on the Company's current revolving credit facility and \$450.0 was available for borrowing as of December 31, 2024. No balances were outstanding as of December 31, 2023. As of December 31, 2024, the effective interest rate on the revolving credit facility was 6.61%, assuming a one month interest election. There is a commitment fee associated with the revolving credit facility of 0.35% (per annum and paid quarterly) and an annual \$0.1 agency fee (paid in quarterly installments). The credit facility matures on June 30, 2028. There were no outstanding letters of credit under the Credit Agreement as of December 31, 2024.

Under the Credit Agreement, the Company is subject to negative covenants limiting subsidiary indebtedness and certain other covenants typical for similarly rated borrowers, and the Company is required to maintain certain net leverage and interest coverage ratios. The Company is permitted to make adjustments, such as excluding certain costs, from the calculation of leverage and interest coverage ratios for compliance purposes. On May 3, 2024, the Company entered into an amendment to modify certain financial covenants for additional flexibility under the Credit Agreement. The Company was in compliance with all covenants in the Credit Agreement at December 31, 2024 and believes it will be in compliance with all covenants for a period of at least 12 months from the date these financial statements are issued. The covenants were modified subsequent to December 31, 2024, as described in Note 23, "Subsequent Events."

The scheduled payments of long-term debt at the end of 2024 are summarized as follows:

2025	\$ 76.0
2026	4.8
2027	25.0
2028	387.5
2029	_
Thereafter	648.7
Total scheduled principal payments	\$ 1,142.0
Less debt issuance costs	(17.5)
Less current portion	(74.8)
Long-term debt, due beyond one year	\$ 1,049.7

Fair Value Disclosures for Financial Instruments Not Carried at Fair Value

The estimated fair values of term loans A and B and the Notes are determined based on the price that the Company would have had to pay to settle the liabilities. As these liabilities are not actively traded, they are classified

(in millions, except per share data)

as Level 2 fair value measurements. The estimated fair values of the Company's term loans and the Notes were as follows:

	 December 31, 2024				Decembe	r 31, 2	023
	rrying Value	Estimated Fair Value		Carrying <u>Value</u>			timated ir Value
7.5% senior notes due 2030	\$ 570.0	\$	569.3	\$	570.0	\$	552.0
Senior secured term loan A due 2028	\$ 417.3	\$	425.3	\$	487.5	\$	493.7
Senior secured term loan B due 2030	\$ 154.7	\$	153.3	\$	567.2	\$	566.4

12. DERIVATIVE INSTRUMENTS AND HEDGING ACTIVITIES

Summary of Derivative Instruments

The Company addresses its exposure to market risks, principally the market risk associated with changes in interest rates and foreign currency exchange rates, through a program of risk management that includes, from time to time, the use of derivative instruments such as foreign currency forward contracts and interest rate swap agreements. The Company does not hold or issue derivative instruments for trading purposes. The derivative instrument contracts are with major investment grade financial institutions and the Company does not anticipate any material non-performance by any of the counterparties. The Company does not believe that its exposure to market risk is material to the Company's financial position or results of operations.

Interest rate swap agreements, which are used by the Company from time to time in the management of interest rate exposure, are accounted for at fair value. These derivative instruments are accounted for as cash flow hedges and recognized as assets and liabilities, as applicable, and classified as current or noncurrent based on the swap's settlement dates. The derivative instruments have been assessed and are considered to be perfectly effective hedges and accordingly, changes in the fair value of the interest rate swaps are initially recorded in the consolidated and combined statements of comprehensive income (loss). Cash flows from the interest rate swaps are included in operating activities.

Foreign currency forward contracts, which are used by the Company to hedge the Company's foreign currency exposure, are accounted for at fair value. As these contracts are short-term in nature and are not designated hedging instruments, changes in the fair value of the Company's foreign currency forward contracts are recognized directly in earnings. Cash flows from the foreign currency forward contracts are included in operating activities.

The fair value of the Company's interest rate swaps and foreign currency forward contracts are determined based on observable market inputs (Level 2). The table below presents the fair value of the Company's derivatives on a gross basis and the balance sheet classification of those instruments:

(in millions, except per share data)

	Balance Sheet Classification		December	r 31,	2024		Decembe	r 31,	2023
			Asset L		Liability		Asset		ability
Derivatives designated as hedging instruments:									
Interest rate swaps	Accrued expenses and other Other liabilities	\$	0.1	\$	(0.2) (0.4)	\$	0.7	\$	(2.6)
Derivatives not designated as hedging instruments:									
Foreign currency forward contracts	Prepaid expenses and other	\$	_	\$	_	\$	0.8	\$	_
	Other current liabilities		_		(1.2)				_

Derivative Contracts Designated as Hedges

Interest Rate Swaps

In August 2023, the Company entered into two variable-to-fixed interest rate swap agreements for its senior secured term loan A facilities to hedge the cash flow variability associated with the Company's floating interest rate exposure. The interest rate swaps, both of which mature on December 31, 2026, had an aggregate notional amount of \$150.0 and a fixed interest rate of 4.20% as of December 31, 2024 and 2023, and each return variable interest rates based on one-month SOFR. Because these derivative instruments meet the criteria for hedge accounting, all related gains and losses are accumulated within other comprehensive income and are being reclassified to earnings as interest expense is recognized in the consolidated and combined statements of operations.

The following table presents the pre-tax effects of cash flow hedges included in the Company's consolidated and combined statements of comprehensive income (loss):

	Pre-	Pre-Tax Gain (Loss) Included in Other Comprehensive Income								
		Years Ended December 31,								
	2	024	2023		2022					
Interest rate swaps	\$	2.9	\$	(1.5)	\$	_				

The following table presents amounts reclassified out of accumulated other comprehensive loss and recognized in the consolidated and combined statements of operations:

		Amounts Reclassified from Other Comprehensive Loss into Earnings								
		Years Ended December 31,								
	Statement of Operations Classification	2024			2023		2022			
Interest rate swaps	Interest expense	\$	(1.5)	\$	(0.4)	\$		_		

The estimated amount of pre-tax net losses included in other comprehensive loss that is expected to be reclassified into earnings over the twelve months following December 31, 2024, is \$0.1.

Refer to Note 17, "Preferred Stock and Common Shareholders' Equity" for the impact of the Company's derivative instruments included in accumulated other comprehensive loss.

(in millions, except per share data)

Derivative Contracts Not Designated as Hedges

Foreign Currency Forward Contracts

The Company utilizes foreign currency forward contracts to hedge the Company's exposure to foreign currencies with exposure predominantly to the Euro and British Pound. These contracts do not qualify for hedge accounting and are recognized as assets or liabilities at their fair value with changes in fair value recorded directly to earnings. The contracts are short-term in nature and the fair value of these contracts is based on market prices for comparable contracts. The aggregate notional value of these contracts was \$468.6 and \$458.3 at December 31, 2024 and 2023, respectively.

The following table presents a summary of the loss for derivative contracts not designated as hedges included in the Company's consolidated and combined statements of operations:

		Gain (Loss)	on Der	ivatives Recognized	l in Ea	rnings	
		•	Years I	Ended December 31	,		
	Statement of Operations Classification	2024		2023		2022	
Foreign currency Forward contracts	Foreign exchange gain (loss)	\$ (2.0)	\$	(0.8)	\$		_

13. ACCRUED EXPENSES AND OTHER CURRENT LIABILITIES

The components of accrued expenses and other current liabilities are as follows:

	ember 31, 2024	December 31, 2023	
Employee compensation and benefits	\$ 90.6	\$	107.8
Accrued pass through expenses	140.5		117.7
Accrued taxes	52.7		60.0
Accrued restructuring	23.7		1.9
Accrued interest	23.3		22.5
Other	39.0		25.6
	\$ 369.8	\$	335.5

14. INCOME TAXES

The sources of income before taxes, classified between domestic and foreign entities are as follows:

	Years Ended December 31,						
	2024			2023		2022	
Domestic	\$	(390.3)	\$	(141.4)	\$	65.6	
Foreign		115.3		110.9		121.4	
Total pre-tax income (loss)	\$	(275.0)	\$	(30.5)	\$	187.0	

(in millions, except per share data)

Income tax (benefit) expense in the accompanying consolidated and combined statements of operations consist of the following:

	Years Ended December 31,					
	2024		2023			2022
Current:						
Federal	\$	(2.3)	\$	16.5	\$	14.7
State		0.2		(0.1)		8.2
Foreign		37.7		23.9		31.4
	\$	35.6	\$	40.3	\$	54.3
Deferred:						
Federal	\$	(26.1)	\$	(37.4)	\$	(5.6)
State		_		(3.5)		(5.1)
Foreign		(13.0)		1.8		(2.5)
		(39.1)		(39.1)		(13.2)
Total income tax (benefit) expense	\$	(3.5)	\$	1.2	\$	41.1

The effective tax rates on earnings before income taxes are reconciled to statutory U.S. income tax rates as follows:

	Years Ended December 31,			
	2024	2023	2022	
Statutory U.S. rate	21.0%	21.0%	21.0%	
State and local income taxes, net of U.S. Federal income tax effect	5.0	12.1	0.8	
Foreign earnings taxed at rates different than the statutory U.S. rate	(1.2)	(12.6)	0.9	
Permanent non-deductible items	(0.1)	(1.2)	(1.7)	
Changes in valuation allowance	(18.7)	0.2	_	
Employee benefits	(2.2)	(5.4)	(1.1)	
Changes in enacted tax rates	_	_	0.4	
Net tax on U.S. international income inclusions	(1.2)	(7.1)	1.6	
Change in uncertain tax positions	_	(1.0)	0.2	
R&D credit	0.8	8.6	(1.2)	
Withholding tax	(1.1)	(4.9)	0.9	
BEAT	_	(13.3)	_	
Adjustment to previously capitalized expenses	(2.2)	_	_	
Other	1.2	(0.2)	0.2	
Effective rate	1.3%	(3.8%)	22.0 %	

(in millions, except per share data)

The tax effects of temporary differences that give rise to significant portions of the deferred tax assets and deferred tax liabilities are as follows:

	December 31, 2024	December 31, 2023
Deferred tax assets:		
Employee compensation and benefits	\$ 10.4	\$ 12.5
Operating lease liability	5.6	7.8
Acquisition and restructuring reserves	8.4	0.9
Interest expense carryforward	42.9	14.4
Capitalized R&D costs	22.7	24.5
Loss and credit carryforwards, net	7.3	8.3
Other		2.2
Total gross deferred tax assets	97.3	70.6
Less: valuation allowance	(28.5)	(3.0)
Deferred tax assets, net of valuation allowance	\$ 68.8	\$ 67.6
Deferred tax liabilities:		
Right-of-use asset	\$ (4.1)	\$ (6.6)
Revenue recognition	(8.6)	(6.2)
Intangible assets	(155.1)	(187.5)
Property, plant and equipment	(5.9)	(11.8)
Other accruals	(11.6)	
Total gross deferred tax liabilities	(185.3)	(212.1)
Net deferred tax liabilities	\$ (116.5)	\$ (144.5)

Management assesses the available positive and negative evidence to estimate whether sufficient future taxable income will be generated to permit use of the existing deferred tax assets ("DTAs"). We have determined that the reversal of future taxable temporary differences corresponding to our deferred tax liabilities ("DTLs") will not provide a sufficient source of income for realization of all our DTAs. Based on this evaluation, as of December 31, 2024, a valuation allowance of \$25.3 has been recorded against the DTA related to Sec. 163(j) interest expense carryforward DTA. The Company will continue to monitor this situation and record a valuation allowance for the portion of its DTAs that are not expected to be realized based on the available sources of income. The change in valuation allowance related to the Sec. 163(j) DTA is recorded as tax expense in continuing operations of \$43.5 and a tax benefit in discontinued operations of \$18.2.

The Company has no U.S. Federal Net Operating Loss ("NOL") carryforwards and a gross State NOL carryforward of \$1,242.8 with \$1,007.3 expiring between 2025 and 2044 and \$235.5 having an indefinite carryforward. As of December 31, 2024, the Company has recorded a full valuation allowance of \$3.2 against the DTA for these state NOLs. The Company has gross foreign net operating losses of \$11.6, all of which are expected to be fully realized as they either expire between 2029 and 2044 or carryforward indefinitely.

(in millions, except per share data)

The following table shows a reconciliation of the unrecognized income tax benefits, excluding interest and penalties, from uncertain tax positions as of December 31, 2024, 2023 and 2022:

	2024	2023	2022
Balance as of January 1	\$ 0.3	\$ 1.4	\$ 2.1
Decreases related to positions taken on prior year items	(0.1)	(1.4)	_
Increases related to positions taken on prior year items	_	_	2.0
Increases related to positions taken on current year items	0.2	0.3	0.2
Settlement of uncertain tax positions with tax authorities	_	_	(3.1)
Exchange (gain) loss			0.2
Balance as of December 31	\$ 0.4	\$ 0.3	\$ 1.4

It is anticipated that there will be no significant changes to the unrecognized income tax benefits within the next 12 months and therefore no significant impact on the financial position, results of operations or cash flows of the Company is expected.

The Company recognizes interest and penalties related to unrecognized income tax benefits in income tax expense. Accrued interest and penalties related to uncertain tax positions are immaterial to the financial statements for December 31, 2024, 2023 and 2022, respectively. During the years ended December 31, 2024 and 2023, the Company did not recognize any interest and penalties expense while recognizing a tax benefit of \$2.2 for the year ended December 31, 2022.

As of December 31, 2024, 2023 and 2022, there are \$0.4, \$0.3 and \$1.4, respectively, of tax benefits, including interest and penalties, that, if recognized would favorably affect the effective income tax rate. The operations of the Company are subject to income tax examination by taxing authorities in the jurisdictions where Labcorp filed income tax returns previously and jurisdictions where the Company will continue to file tax returns going forward. The Company has substantially concluded all U.S. federal income tax matters for years through 2018, while it filed as part of the Labcorp consolidated group, and it is currently under IRS examination for tax years 2019 to 2022. The Company has filed its first U.S. federal tax return for 2023 as a separate taxpayer and therefore that is the only year open to examination. The Company has substantially concluded all material separate state and local and foreign income tax matters through 2018 and 2017, respectively. The Company has filed its own state and foreign tax returns for 2023 and is subject to examination for that year in all respective jurisdictions.

The Company has recognized a deferred tax liability for withholding taxes associated with certain intercompany notes related to the Separation. The Company has also accrued applicable withholding taxes of \$3.0 on its 2024 foreign earnings as these earnings are not permanently reinvested in our foreign subsidiaries. As of December 31, 2024, 2023 and 2022, the Company has unremitted earnings and profits of \$1,449.8, \$1,449.8 and \$1,572.7, respectively, that are permanently reinvested in its foreign subsidiaries. A determination of the amount of the unrecognized deferred tax liability related to these undistributed earnings is not practicable due to the complexity and variety of assumptions necessary based on the manner in which the undistributed earnings would be repatriated.

15. STOCK COMPENSATION PLANS

Stock Incentive Plans

Prior to the Separation, certain Company employees were covered by the Former Parent-sponsored stock compensation arrangements. The stock compensation expense for the periods prior to the Separation has been derived from the equity awards granted by Labcorp to the Company's employees who are specifically identified in

(in millions, except per share data)

the plans, as well as an allocation of expense related to corporate employees of Labcorp. The Former Parent-sponsored stock compensation arrangements are approved under the Laboratory Corporation of America Holdings 2016 Omnibus Incentive Plan (the "Labcorp Plan").

In June of 2023, Fortrea's pre-Spin Board of Directors approved Fortrea's Omnibus Incentive Plan and Employee Stock Purchase Plan (the "Plans") and the post-Spin Board of Directors of Fortrea ratified the Plans by a unanimous written consent dated July 3, 2023. Under the Plans, the Company may grant incentive stock options, restricted stock units, and performance shares, as well as other forms of stock-based compensation to the Company's employees, officers, and non-employee directors.

On July 18, 2023, all Labcorp equity incentive awards held by Fortrea employees that were outstanding on the distribution date were converted to 2.5 shares of Fortrea restricted stock units and 0.1 shares of Fortrea performance shares. Additionally, during the remainder of 2023 and in 2024, the Company granted awards under the Plans, as indicated below.

As of December 31, 2024, there are 11.0 shares authorized for issuance and 6.2 shares available for grant under Fortrea's Omnibus Incentive Plan, and 1.8 shares authorized for issuance and available for grant under the Employee Stock Purchase Plan.

The Company measures stock compensation cost for all equity awards at fair value on the date of grant and recognizes compensation expense over the service period for awards expected to vest. The fair value of restricted stock units ("RSUs") is determined based on the number of shares granted and the quoted price of Fortrea's common stock on the grant date. The grant date fair value of performance share awards is based on a Monte Carlo simulated fair value for the relative (as compared to the peer companies) total stockholder return component of the performance awards. Such value is recognized as an expense over the service period, net of estimated forfeitures and Fortrea's determination of whether it is probable that the performance targets will be achieved. At the end of each reporting period, the Company reassesses the probability of achieving performance targets. The estimation of equity awards that will ultimately vest requires judgment and Fortrea considers many factors when estimating expected forfeitures, including types of awards, employee class, and historical experience. Forfeitures are recognized as a reduction of compensation expense in earnings in the period in which they occur.

Stock Options

The following table summarizes grants of non-qualified options made by the Company to officers, key employees, or non-employee directors under all plans. Stock options are generally granted at an exercise price equal to or greater than the fair market price per share on the date of grant. Options vest ratably over a period of 3 years on the anniversaries of the grant date and have a contractual exercise period of 10 years subject to their earlier expiration or termination. No stock options were issued in 2024.

	Number of Options	eighted-Average ercise Price per Option	Weighted-Average Remaining Contractual Term	Aggregate Int Value	rinsic
Outstanding at December 31, 2023	0.8	\$ 26.52			
Granted	_	_			
Exercised	_	_			
Cancelled		_			
Outstanding at December 31, 2024	0.8	\$ 26.52	8.6 years	\$	_
Exercisable at December 31, 2024	0.3	\$ 26.52	8.6 years	\$	_

(in millions, except per share data)

The aggregate intrinsic value in the table above represents the total pre-tax intrinsic value (the difference between the Company's closing stock price on the last trading day of the period and the exercise price, multiplied by the number of in-the-money options) that would have been received by the option holders had all option holders exercised their options on December 31, 2024.

The Company uses the Black-Scholes model to calculate the fair value of stock options. The following table shows the weighted average grant-date fair values of options issued in 2023 (no options were issued in 2024) and the weighted average assumptions that the Company used to develop the fair value estimates:

	ember 31, 2023
Weighted-average grant date fair value per option	\$ 12.51
Weighted-average expected life (in years)	6.3
Risk free interest rate	4.4 %
Expected volatility	40.4 %
Expected dividend yield	— %

The volatility used in the determination of the fair value of the stock options was based on analysis of the historical volatility of guideline public companies and factors specific to the Company.

Restricted Stock Units and Performance Shares

The Company grants RSUs to officers, key employees, and non-employee directors. RSUs typically vest annually in equal one-third increments beginning on the first anniversary of the grant.

The Company grants performance shares to officers and key employees. Performance share awards are subject to a 3-year cliff vesting period in addition to certain revenue and adjusted EBITDA targets and a total stockholder return multiplier, the achievement of which may increase or decrease the number of shares which the grantee earns and therefore receives upon vesting. Unearned RSU and performance share compensation is amortized to expense, when probable, over the applicable vesting periods.

The following table shows a summary of RSU and performance share award activity for the year ended December 31, 2024:

	Number o	of Shares	Weighted-Average Grant Date Fa Value				
	Restricted Stock Units Performance Shares		Restricted Stock Units	Performance Shares			
Outstanding at December 31, 2023	3.6	0.1	\$ 28.24	\$ 43.78			
Granted	1.1	0.1	37.57	43.68			
Vested	(1.1)	(0.1)	33.17	48.89			
Forfeited	(0.4)		33.07	_			
Outstanding at December 31, 2024	3.2	0.1	\$ 29.10	\$ 41.55			

As of December 31, 2024, there was \$67.7 of total unrecognized compensation cost related to non-vested restricted stock, restricted stock unit and performance share-based compensation arrangements granted under the Plans. That cost is expected to be recognized over a weighted average period of 1.3 years and will be included in direct costs and selling, general and administrative expenses.

(in millions, except per share data)

All Stock Awards

Total stock-based compensation expense and the associated income tax benefits recognized by the Company in the consolidated and combined statements of operations was as follows:

	Years Ended December 31,							
		2024		2023		2022		
Direct costs	\$	43.8	\$	24.4	\$	13.8		
Selling, general and administrative		13.4		15.9		10.2		
Stock compensation expense	\$	57.2	\$	40.3	\$	24.0		
Income tax benefits	\$	9.1	\$	7.1	\$	5.7		

Of the total stock-based compensation expense recognized by the Company for the years ended December 31, 2024, 2023 and 2022, \$57.2, \$37.8 and \$18.9, respectively, related directly to Company employees and \$0.0, \$2.5 and \$5.1, respectively, related to allocations of Labcorp's corporate and shared employee stock compensation expenses.

16. COMMITMENTS AND CONTINGENT LIABILITIES

The Company is involved from time to time in various claims and legal actions arising in the ordinary course of business. These matters may include commercial and contract disputes, employee-related matters, and professional liability claims. In accordance with FASB ASC 450, *Contingencies*, the Company establishes reserves for claims and legal actions when those matters present loss contingencies that are both probable and estimable. When loss contingencies are not both probable and estimable, the Company does not establish reserves. The outcomes of such proceedings are inherently unpredictable and subject to significant uncertainties. When the Company determines that it has a meritorious defense to any claims asserted, the Company defends itself vigorously; however the Company also considers and enters into discussions regarding settlement of disputes, and may enter into settlement agreements, if in management's judgment, it is in the best interest of the Company to do so. For the year ended December 31, 2024, the Company recorded legal expenses of \$2.2 related to the settlement of legal matters initiated prior to the spin. The Company does not believe that any liabilities resulting from claims and legal actions will have a material effect on its financial condition, results of operations or cash flows.

It was previously disclosed that there was an issue in a customer's trial caused by a third-party vendor not affiliated with the Company. As part of working with this customer, the Company made concessions and provided discounts and other consideration to the customer in the amount of \$12.5 as part of a multi-party solution to facilitate the trials, of which \$3.8 and \$8.7 was recorded as a reduction of revenue for the years ended December 31, 2024 and 2023, respectively.

The Company believes that it is in compliance in all material respects with all statutes, regulations, and other requirements applicable to its drug development support services. The drug development industry is, however, subject to extensive regulation, and the courts have not interpreted many of the applicable statutes and regulations. Therefore, the applicable statutes and regulations could be interpreted or applied by a prosecutorial, regulatory, or judicial authority in a manner that would adversely affect the Company. Potential sanctions for violation of these statutes and regulations include significant civil and criminal penalties, fines, the loss of various licenses, certificates and authorizations, and/or additional liabilities from third-party claims.

(in millions, except per share data)

Fortrea obtains insurance coverage for certain catastrophic exposures as well as those risks required to be insured by law or contract. The Company is covered by those policies but is responsible for the uninsured portion of losses related primarily to general, professional and vehicle liability, certain medical costs and workers' compensation. The self-insured retentions are on a per-occurrence basis without any aggregate annual limit. Provisions for losses expected under these programs are recorded based upon the Company's estimates of the aggregated liability of claims incurred.

17. PREFERRED STOCK AND COMMON SHAREHOLDERS' EQUITY

The Company is authorized to issue up to 265.0 shares of common stock, par value \$0.001 per share. The Company is authorized to issue up to 30.0 shares of preferred stock, par value \$0.001 per share. There were no preferred shares outstanding as of December 31, 2024 and December 31, 2023.

Accumulated Other Comprehensive Loss

The components of accumulated other comprehensive loss are as follows:

	Foreign Currency Translation Adjustments Net Benefit Plan Adjustments			1	realized Gain (Loss) on Derivative nstruments	Accumulated Other Comprehensiv Loss		
Balance at December 31, 2022	\$	(266.0)	\$	(8.8)	\$	_	\$	(274.8)
Current year foreign exchange adjustments		59.3		_		_		59.3
Current year benefit plan adjustments		_		(0.9)		_		(0.9)
Unrealized loss on derivative instruments		_				(1.5)		(1.5)
Amounts reclassified from accumulated other comprehensive loss		_		_		(0.4)		(0.4)
Tax effect of adjustments		_		0.2		0.5		0.7
Transfers from Former Parent		_		2.1		_		2.1
Balance at December 31, 2023	\$	(206.7)	\$	(7.4)	\$	(1.4)	\$	(215.5)
Current year foreign exchange adjustments		(69.3)		_		_		(69.3)
Current year benefit plan adjustments		_		1.1		_		1.1
Unrealized gain on derivative instruments		_		_		2.9		2.9
Amounts reclassified from accumulated other comprehensive loss		_		_		(1.5)		(1.5)
Tax effect of adjustments		_		(0.2)		(0.4)		(0.6)
Balance at December 31, 2024	\$	(276.0)	\$	(6.5)	\$	(0.4)	\$	(282.9)

NOTES TO CONSOLIDATED AND COMBINED FINANCIAL STATEMENTS

(in millions, except per share data)

18. PENSION AND POSTRETIREMENT PLANS

Defined Contribution Retirement Plans

The Company has various U.S. defined contribution retirement plans (401K Plans). Under these 401K Plans, employees can contribute a portion of their salary to the plan and the Company makes minimum non-elective contributions and matching contributions, depending on the terms of the specific plan. On January 1, 2021, all of the 401K Plans were modified to provide for 100% match of employee contributions up to 5% of their salary. In addition to the U.S. 401K plans, there are other defined contribution plans outside of the U.S., primarily in the UK, EU and Asia-Pacific regions. Total expense for all defined contribution plans for the years ended December 31, 2024, 2023 and 2022 was \$51.4, \$53.0 and \$50.5 respectively.

Defined Benefit Pension Plans

Company employees participate in a funded defined benefit pension plan in the United Kingdom (the "UK Plan"). The UK Plan provides benefits based on various criteria such as years of service and salary, and is closed to new entrants and the accrual of service credits is as of December 31, 2020.

Net Periodic Benefit Costs

The components of the net periodic benefit costs for the defined benefit pension plans are as follows:

	Years Ended December 31,					
		2024		2023		2022
Service cost for benefits earned	\$	0.2	\$	0.2	\$	0.2
Interest cost on benefit obligation		1.7		1.6		1.0
Expected return on plan assets		(1.8)		(1.7)		(2.2)
Net amortization and deferral		0.2		0.2		0.1
Defined-benefit plan costs	\$	0.3	\$	0.3	\$	(0.9)

Service costs are the only component of net periodic benefit costs recorded within operating income.

The amounts recognized in accumulated other comprehensive loss are as follows:

	 Yea	rs En	ded December	31,	
	 2024		2023		2022
Net actuarial gain (loss) in accumulated other comprehensive					
loss	\$ 0.9	\$	(1.0)	\$	(0.6)

(in millions, except per share data)

Change in Projected Benefit Obligation

The change in the accumulated benefit obligation as of December 31, 2024 and December 31, 2023, is as follows:

	2024	2023
Balance at beginning of the year	\$ 37.6	\$ 32.7
Service cost	0.2	0.2
Interest cost	1.7	1.6
Actuarial (gain) loss	(6.2)	1.9
Benefits and administrative expenses paid	(1.0)	(0.7)
Foreign currency exchange rate changes	 (0.5)	1.9
Balance at end of the year	\$ 31.8	\$ 37.6

Change in Fair Value of Plan Assets

The change in plan assets as of December 31, 2024 and December 31, 2023, is as follows:

	2024	2023
Balances at beginning of the year	\$ 36.	\$ 30.7
Business contributions	2.0	2.3
Actual return on plan assets	(3.5	9) 2.4
Benefits and administrative expenses paid	(1.	(0.7)
Foreign currency exchange rate changes	(0.	5) 1.7
Fair value of plan assets at end of year	\$ 32.	9 \$ 36.4

Change in Funded Status and Reconciliation of Amounts Recorded in the Balance Sheet

The change in the funded status of the plan and a reconciliation of such funded status to the amounts reported in the balance sheet as of December 31, 2024 and December 31, 2023, is as follows:

	 2024	2023
Funded status	\$ 1.1	\$ (1.2)
Recorded as:		
Other assets	\$ 1.1	\$ _
Other liabilities	_	(1.2)

(in millions, except per share data)

Assumptions

Weighted average assumptions used to determine net periodic benefit costs are as follows:

	Years	Years Ended December 31,				
	2024	2023	2022			
Discount rate	4.5%	4.9%	1.9%			
Salary increases	N/A	N/A	N/A			
Expected long term rate of return	4.8%	5.5%	4.0%			
Cash balance interest credit rate	N/A	N/A	N/A			

A one percentage point decrease or increase in the discount rate would have resulted in no respective increase or decrease in 2024 retirement plan expense.

Weighted average assumptions used to determine net periodic benefit obligations are as follows:

	Years Ended De	cember 31,
	2024	2023
Discount rate	5.5%	4.5%
Salary increases	N/A	N/A

The discount rate is determined using the weighted-average yields on high-quality fixed income securities that have maturities consistent with the timing of benefit payments. Lower discount rates increase the size of the benefit obligation and generally increase pension expense in the following year; higher discount rates reduce the size of the benefit obligation and generally reduce subsequent-year pension expense.

The expected return on plan assets is the estimated long-term rate of return that will be earned on the investments used to fund the pension obligations. To determine this rate, the Company considers the composition of plan investments, historical returns earned, and expectations about the future. Actual asset over or under performance compared to expected returns will respectively decrease or increase unrecognized loss. The change in the unrecognized loss will change amortization cost in upcoming periods. A one percentage point increase or decrease in the expected return on plan assets would have resulted in a corresponding change in pension expense of \$0.4 in 2024.

The Company evaluates other assumptions periodically, such as retirement age, mortality and turnover, and updates them as necessary to reflect the Company's actual experience and expectations for the future. Differences between actual results and assumptions utilized are recorded in accumulated other comprehensive loss each period. These differences are amortized into earnings over the remaining average future service of active participating employees or the expected life of inactive participants, as applicable.

(in millions, except per share data)

Plan Assets

The fair values of the assets at December 31, 2024 by asset category are as follows:

Asset Category	Level of Valuation Input	Fair Value	val	vestments lued using V per share	Total 2024
Cash and cash equivalents	Level 1	\$ 0.9	\$	_	\$ 0.9
Annuities	Level 3	9.1		_	9.1
Pooled investment funds		_		22.9	22.9
Total fair value		\$ 10.0	\$	22.9	\$ 32.9

The fair values of the assets at December 31, 2023, by asset category is as follows:

Asset Category	Level of Valuation Input	Fair Value	valu	estments ed using per share	Total 2023
Cash and cash equivalents	Level 1	\$ 0.3	\$	_	\$ 0.3
Annuities	Level 3	10.7		_	10.7
Pooled investment funds		_		25.4	25.4
Total fair value		\$ 11.0	\$	25.4	\$ 36.4

The fair market value of index funds and pooled investment funds are valued using the net asset value (NAV) unit price provided by the fund administrator. The NAV is based on the value of the underlying assets owned by the fund. The fair value of annuity investments is based on discounted cash flow techniques using unobservable valuation inputs such as discount rates and actuarial mortality tables.

Fair Value Measurement of Level 3 Pension Assets	An	nuities
Balance at December 31, 2022	\$	10.0
Actual return on plan assets		0.7
Balance at December 31, 2023	\$	10.7
Actual return on plan assets		(1.6)
Balance at December 31, 2024	\$	9.1

Investment Policies

Plan fiduciaries of various plans set investment policies and strategies, based on consultation with professional advisors, and oversee investment allocation, which includes selecting investment managers and setting long-term strategic targets. The primary strategic investment objectives are balancing investment risk and return and monitoring the plan's liquidity position in order to meet the near-term benefit payment and other cash needs. Target allocation percentages are established at an asset class level by plan fiduciaries. Target allocation ranges are guidelines, not limitations, and occasionally plan fiduciaries will approve allocations above or below a target range.

(in millions, except per share data)

The weighted average asset allocation of the plan assets by asset category is as follows:

	December 31, 2024
Equity securities	7.3%
Debt securities	62.2%
Annuities	27.8%
Real estate	_%
Other	2.7%

The weighted average target asset allocation of the plan assets is as follows:

	Dec	December 31, 2024			
Equity securities	5.0%	to	15.0%		
Debt securities	55.0%	to	65.0%		
Annuities	25.0%	to	35.0%		
Real estate	<u> </u>	to	10.0%		
Other	%	to	5.0%		

Pension Funding and Cash Flows

The Company expects to make approximately \$1.9 in required contributions to its defined benefit pension plans during 2025. The Company targets funding the minimum required contributions but may make additional contributions into the pension plans in 2025, depending upon factors such as how the funded status of those plans change or to reduce the administrative costs of the plan.

The estimated benefit payments, which were used in the calculation of projected benefit obligations, are expected to be paid as follows:

2025	\$ 1.2
2026	1.3
2027	1.7
2028	1.6
2029	1.6
Years 2030 to 2034	\$ 10.0

19. TRANSACTIONS WITH FORMER PARENT

Prior to the Separation on June 30, 2023, the consolidated and combined financial statements were prepared on a standalone basis and were derived from the consolidated financial statements and accounting records of Labcorp. The following discussion summarizes activity between the Company and Labcorp. This activity, which occurred prior to the Separation, is included in the combined financial statements in 2023 and 2022.

(in millions, except per share data)

Allocation of General Corporate and Other Expenses

Prior to the Separation, the Company's combined statements of operations included expenses for certain centralized functions and other programs provided and administered by Labcorp that were charged directly to the Company. In addition, for purposes of preparing these combined financial statements on a carve-out basis, a portion of Labcorp's total corporate expenses were allocated to the Company. See Note 2, "Summary of Significant Accounting Policies" for a discussion of the methodology used to allocate corporate-related costs for purposes of preparing these financial statements on a carve-out basis. Some of these services continue to be provided by Labcorp to the Company on a temporary basis under the Transition Services Agreement with Labcorp.

The following table is a summary of corporate and other allocations:

	Years Ended December 31,				
		2023		2022	
Direct costs	\$	86.6	\$	166.6	
Selling, general and administrative expenses		105.0		207.9	
Restructuring and other charges		0.2		0.7	
Foreign exchange gain (loss)		2.2		6.8	
Total corporate and other allocations	\$	194.0	382.0		

Included in the aforementioned amounts are \$147.6 and \$286.8 related to costs for certain centralized functions and programs provided and administered by Labcorp that were charged directly to the Company for the years ended December 31, 2023 and 2022, respectively. In addition, a portion of Labcorp's total corporate expenses were allocated to the Company for services from Labcorp. These costs were \$46.4 and \$95.2 for the years ended December 31, 2023 and 2022, respectively. The allocations of foreign exchange gain (loss) represent the allocation of the results of hedging activities performed by Labcorp on behalf of the Company prior to the Separation.

The Company had arrangements with third parties where the services are subcontracted to Labcorp (and its affiliates that were not part of the transaction). The Company's direct costs include services purchased from Labcorp for commercial contracts totaling \$48.8 and \$87.1 in 2023 and 2022, respectively.

Hedging Activities

Prior to the Separation, the Company did not enter into any derivative contracts with external counterparties. However, Labcorp entered into foreign currency forward contracts with external counterparties to hedge certain foreign currency transactions with exposure predominantly to the Euro and British Pound. These contracts did not qualify for hedge accounting and the changes in fair value are recorded directly to earnings. Earnings related to these contracts were included in the combined statements of operations as part of corporate allocations. Refer to Note 12, "Derivative Instruments and Hedging Activities" for information regarding derivative contracts entered into after Separation.

(in millions, except per share data)

Net Transfers To and From Labcorp

Net transfers to and from Labcorp are included within Former Parent company investment on the consolidated and combined statements of changes in equity. The components of the transfers to and from Labcorp were as follows:

	Years Ended December 31,						
			2022				
Special Payment to Former Parent	\$	(1,595.0)	\$	_			
General financing activities		(286.8)		(362.9)			
Corporate allocations		184.9		356.6			
Stock compensation expense		10.2		25.4			
Total net transfers (to) from Former Parent	\$	(1,686.7)	\$	19.1			

20. SUPPLEMENTAL CASH FLOW INFORMATION

	 Years I	Ended December 31	1,
	2024	2023	2022
Supplemental schedule of cash flow information:			
Cash paid during period for:			
Interest	\$ 109.6 \$	45.1 \$	0.4
Income taxes, net of refunds	53.7	18.0	27.0
Disclosure of non-cash investing activities:			
Change in accrued property, plant and equipment	(0.5)	(1.3)	1.8
Fair value of contingent consideration related to the sale of assets	39.6	_	_
Disclosure of non-cash transfers to (from) Former Parent:			
Change in right-of-use lease assets	_	13.9	_
Change in property, plant and equipment net	_	(27.7)	_

21. BUSINESS SEGMENT INFORMATION

The following table is a summary of segment information for the years ended December 31, 2024, 2023 and 2022. The segment information is based upon the way the management of the Company organizes segments within an enterprise for making operating decisions and assessing performance. Financial information is reported on the basis that it is used internally by the chief operating decision maker ("CODM") for evaluating segment performance and deciding how to allocate resources to segments. The Fortrea Chief Executive Officer has been identified as the CODM.

The CODM allocates resources and assesses performance based on the underlying businesses which determines the Company's operating segments. When determining the reportable segments, the Company aggregated operating segments based on their similar economic and operating characteristics. Subsequent to the sale of the Enabling Services Segment in 2024, the Company reports its business in one reportable segment: Clinical Services, which provides phase I-IV clinical trials, including clinical pharmacology and comprehensive clinical development capabilities. The measure of segment profit or loss that the CODM uses to evaluates performance and allocate

(in millions, except per share data)

resources is segment operating income. The CODM uses segment operating income to monitor budget versus actual results and to make decisions about resources to be allocated to the segment and assess its performance.

In accordance with ASU 2023-07, Improvements to Reportable Segment Disclosures, significant expenses included within segment operating income have been assessed and disclosed in the table below. Segment asset information is not presented because it is not used by the CODM at the segment level.

Through the Spin, the combined statements of operations included costs for certain centralized functions and programs provided and administered by Labcorp that were charged directly to the Company. These centralized functions and programs included, but were not limited to legal, tax, treasury, risk management, sales expenses, information technology, human resources, finance, supply chain, executive leadership and stock-based compensation. These additional allocations are reported as "Corporate costs not included in segment operating income" in the table below. After the Separation, corporate costs not included in the segment operating income measure provided to the CODM are included within "Corporate costs not included in segment operating income."

Segment operating income for the years ended December 31, 2024, 2023 and 2022 is reconciled to income (loss) from continuing operations before income taxes as follows:

	Yea	rs En	ded December	31,	
	2024		2023		2022
Revenues	\$ 2,696.4	\$	2,842.5	\$	2,837.0
Less:					
Pass through costs	939.4		976.4		745.3
Direct costs	1,221.7		1,275.4		1,344.8
Selling, general and administrative expenses	415.8		392.3		342.0
Depreciation	24.5		28.6		23.0
Segment operating income	95.0		169.8		381.9
Corporate costs not included in segment operating income	146.0		55.9		96.6
Amortization	60.8		60.7		62.5
Goodwill and other asset impairments	_		_		9.8
Restructuring and other charges	 50.1		21.2		25.9
Operating income (loss)	(161.9)		32.0		187.1
Interest expense	(123.8)		(69.7)		(0.2)
Foreign exchange gain (loss)	(10.6)		0.3		(2.0)
Other, net	21.3		6.9		2.1
Income (loss) from continuing operations before income taxes	\$ (275.0)	\$	(30.5)	\$	187.0

22. IMMATERIAL FINANCIAL RESTATEMENT AND RECLASSIFICATIONS TO PRIOR PERIOD FINANCIAL STATEMENTS

(in millions, except per share data)

As discussed in Note 2, "Summary of Significant Accounting Policies" the Company identified errors in the consolidated and combined financial statements of prior periods during the first quarter of 2024. A summary of the corrections to the impacted financial statement line items in the previously issued Consolidated Balance Sheet as of December 31, 2023, and the Consolidated and Combined Statements of Operations, Comprehensive Income, Changes in Stockholders' Equity, and Cash Flows as of and for the years ended December 31, 2023 and 2022, included in the previously filed Annual Report on Form 10-K, are provided below.

NOTES TO CONSOLIDATED AND COMBINED FINANCIAL STATEMENTS

(in millions, except per share data)

CONSOLIDATED BALANCE SHEET

			As o	of E	December :	31, 2	2023	
	As reviously Reported	Adjustments		A	s Restated		Discontinued Operations eclassifications	s Restated and eclassified
ASSETS								
Current assets:								
Cash and cash equivalents	\$ 108.6	\$	_	\$	108.6	\$	_	\$ 108.6
Accounts receivable and unbilled services, net	1,052.1		(3.2)		1,048.9		(60.4)	988.5
Prepaid expenses and other	92.4		0.9		93.3		(8.7)	84.6
Current assets held for sale from discontinued operations	_		_		_		69.1	69.1
Total current assets	1,253.1		(2.3)		1,250.8		_	1,250.8
Property, plant and equipment, net	220.9		(7.7)		213.2		(40.6)	172.6
Goodwill, net	2,029.3		(13.4)		2,015.9		(276.5)	1,739.4
Intangible assets, net	771.2		_		771.2		(43.1)	728.1
Deferred income taxes	3.2		_		3.2		_	3.2
Other assets, net	79.5		(1.2)		78.3		(8.6)	69.7
Long-term assets held for sale from discontinued operations	_		_		_		368.8	368.8
Total assets	\$ 4,357.2	\$	(24.6)	\$	4,332.6	\$	_	\$ 4,332.6
LIABILITIES AND EQUITY								
Current liabilities:								
Accounts payable	\$ 132.8	\$	4.6	\$	137.4	\$	(4.5)	\$ 132.9
Accrued expenses and other current liabilities	356.1		(3.3)		352.8		(17.3)	335.5
Unearned revenue	241.4		1.2		242.6		(28.4)	214.2
Current portion of long-term debt	26.1		_		26.1		_	26.1
Short-term operating lease liabilities	19.5		_		19.5		(2.3)	17.2
Current liabilities held for sale from discontinued operations	_		_		_		52.5	52.5
Total current liabilities	775.9		2.5		778.4		_	778.4
Long-term debt, less current portion	1,565.9		_		1,565.9		_	1,565.9
Operating lease liabilities	66.5		_		66.5		(3.7)	62.8
Deferred income taxes and other tax liabilities	148.8		(1.1)		147.7		_	147.7
Other liabilities	61.3		(1.3)		60.0		(27.9)	32.1
Long-term liabilities held for sale from discontinued operations							31.6	31.6
Total liabilities	2,618.4		0.1		2,618.5		_	2,618.5
Commitments and contingent liabilities Equity								
Former parent investment								_
1								

0.1

(49.1)

(218.4)

1,738.8

4,357.2

2,006.2

0.1

(68.5)

4,332.6 \$

(215.5)

1,714.1

1,998.0

(8.2)

(19.4)

2.9

(24.7)

(24.6) \$

0.1

1,998.0

(68.5)

(215.5)

1,714.1

4,332.6

Common stock

Total equity

Additional paid-in capital

Accumulated other comprehensive loss

Accumulated deficit

Total liabilities and equity

NOTES TO CONSOLIDATED AND COMBINED FINANCIAL STATEMENTS

(in millions, except per share data)

CONSOLIDATED AND COMBINED STATEMENT OF OPERATIONS

	December	

				_	car Enaca	Dece	111001 01, 202					
	Previously Reported	A	djustments	A	s Restated	0	scontinued perations lassification		nge in Basis of resentation		Restated and eclassified	
Revenues	\$ 3,109.0	\$	(3.2)	\$	3,105.8	\$	(263.3)	\$	_	\$	2,842.5	
Costs and expenses:										\$	_	
Direct costs, exclusive of depreciation and amortization	2,588.6		0.9		2,589.5		(176.8)		(160.8)		2,251.9	
Selling, general and administrative expenses, exclusive of depreciation and amortization	336.6		3.6		340.2		(52.9)		160.8		448.1	
Depreciation and amortization	96.4		1.6		98.0		(8.7)		_		89.3	
Goodwill and other asset impairments	_		13.4		13.4		(13.4)		_		_	
Restructuring and other charges	24.3		_		24.3		(3.1)		_		21.2	
Total costs and expenses	3,045.9		19.5		3,065.4		(254.9)				2,810.5	
Operating income	63.1		(22.7)		40.4		(8.4)				32.0	
Other income (expense):											_	
Interest expense	(69.8)		_		(69.8)		_		0.1		(69.7)	
Foreign exchange gain (loss)	0.9		(0.8)		0.1		0.2		_		0.3	
Other, net	6.9				6.9		0.1		(0.1)		6.9	
Income (loss) from continuing operations before income taxes	1.1		(23.5)		(22.4)		(8.1)		_		(30.5)	
Provision for income taxes	4.5		(1.7)		2.8		(1.6)				1.2	
Loss from continuing operations	\$ (3.4)	\$	(21.8)	\$	(25.2)	\$	(6.5)	\$	_	\$	(31.7)	
Earnings per common share												
Basic - continuing operations	\$ (0.04)			\$	(0.29)					\$	(0.36)	
Basic - discontinuing operations	\$ 			\$						\$	0.07	
Basic	\$ (0.04)			\$	(0.29)					\$	(0.29)	
Diluted - continuing operations	\$ (0.04)			\$	(0.29)					\$	(0.36)	
Diluted - discontinuing operations	\$ _			\$						\$	0.07	
Diluted	\$ (0.04)			\$	(0.29)					\$	(0.29)	

NOTES TO CONSOLIDATED AND COMBINED FINANCIAL STATEMENTS

(in millions, except per share data)

COMBINED STATEMENT OF OPERATIONS

Year-End		

		Previously Reported	Ad	ljustments	As	s Restated	Discontinued Operations Reclassification		Change in Basis of Presentation	As Restated and Reclassified
Revenues	\$	3,096.1	\$	_	\$	3,096.1	\$	(259.1)	\$	\$ 2,837.0
Costs and expenses:										
Direct costs, exclusive of depreciation and amortization		2,447.4		5.0		2,452.4		(155.5)	(184.3)	2,112.6
Selling, general and administrative expenses, exclusive of depreciation and amortization		279.8		2.2		282.0		(50.2)	184.3	416.1
Depreciation and amortization		92.7		0.9		93.6		(8.1)	_	85.5
Goodwill and other asset impairments		9.8		_		9.8		_	_	9.8
Restructuring and other charges		30.5		_		30.5		(4.6)	_	25.9
Total costs and expenses		2,860.2		8.1		2,868.3		(218.4)	_	2,649.9
Operating income		235.9		(8.1)		227.8		(40.7)	_	187.1
Other income (expense):										0.0
Interest expense		(0.2)		_		(0.2)		_	_	(0.2)
Foreign exchange gain (loss)		(0.9)		(0.7)		(1.6)		(0.4)	_	(2.0)
Other, net		2.2		_		2.2		(0.1)	_	2.1
Income (loss) from continuing operations before income taxes		237.0		(8.8)		228.2		(41.2)	_	187.0
Provision for income taxes		44.1		(2.1)		42.0		(0.9)		41.1
Income from continuing operations	\$	192.9	\$	(6.7)	\$	186.2	\$	(40.3)	\$	\$ 145.9
Earnings per common share										
Basic - continuing operations	\$	2.17			\$	2.09				\$ 1.64
Basic - discontinued operations	\$				\$					\$ 0.45
Basic	\$	2.17			\$	2.09				\$ 2.09
Diluted - continuing operations	\$	2.17			\$	2.09				\$ 1.64
Diluted - discontinued operations	*	,			•					
Diluted - discontinued operations Diluted	Ψ	2 17			\$	2.00				\$ 0.45
Diated	\$	2.17			\$	2.09				\$ 2.09

NOTES TO CONSOLIDATED AND COMBINED FINANCIAL STATEMENTS

(in millions, except per share data)

CONSOLIDATED AND COMBINED STATEMENT OF COMPREHENSIVE INCOME (LOSS)

Year Ended December 31, 2023 As Previously Adjustments As Restated Reported Net loss \$ (3.4) \$ (21.8) \$ (25.2)Foreign currency translation adjustments 57.6 1.7 59.3 Net benefit plan adjustments 1.2 1.2 (1.9)(1.9)Unrealized gain (loss) on derivative instruments 58.6 Other comprehensive earnings (loss) before tax 56.9 1.7 Provision (benefit) for income tax related to items of comprehensive Income 0.7 0.7 59.3 57.6 1.7 Other comprehensive income (loss), net of tax Comprehensive income 54.2 (20.1) \$ 34.1

COMBINED STATEMENT OF COMPREHENSIVE INCOME (LOSS)

	Year En	ded December 3	1, 2022
	Previously eported	Adjustments	As Restated
Net income	\$ 192.9	\$ (6.7)	\$ 186.2
Foreign currency translation adjustments	(127.0)	0.9	(126.1)
Net benefit plan adjustments	 (0.6)		(0.6)
Other comprehensive earnings (loss) before tax	(127.6)	0.9	(126.7)
Provision (benefit) for income tax related to items of comprehensive Income	 		
Other comprehensive income (loss), net of tax	 (127.6)	0.9	(126.7)
Comprehensive income	\$ 65.3	(5.8)	59.5

NOTES TO CONSOLIDATED AND COMBINED FINANCIAL STATEMENTS

(in millions, except per share data)

CONSOLIDATED AND COMBINED STATEMENT OF CHANGES IN EQUITY

	Comm	on Stock							
	Shares	Amounts]	lditional Paid-in Capital	Former Parent evestment	A	ccumulated Deficit	Other Omprehensive	Total Equity
Previously reported									
Balance at December 31, 2022	_	\$ —	\$	_	\$ 3,618.6	\$	_	\$ (276.0)	\$ 3,342.6
Net income (loss)	_	_		_	45.7		(49.1)	_	(3.4)
Other comprehensive income, net of	_	_		_	_		_	57.6	57.6
tax								37.0	
Special payment to Former Parent	_	_		_	(1,595.0)		_	_	(1,595.0)
Net transfers to Former Parent					(89.7)		_		(89.7)
Reclassification of Former Parent investment to additional paid-in capital	_	_		1,979.6	(1,979.6)		_	_	_
Issuance of common stock	88.8	0.1		_	_		_	_	0.1
Stock compensation	_	_		26.6	_		_	_	26.6
Balance at December 31, 2023	88.8	\$ 0.1	\$	2,006.2	\$	\$	(49.1)	\$ (218.4)	\$ 1,738.8
Adjustments)					<u> </u>	
Balance at December 31, 2022	_	_		_	(3.8)		_	1.2	(2.6)
Net income (loss)	_	_		_	(2.4)		(19.4)	_	(21.8)
Other comprehensive income, net of					. ,		, ,	1.7	1.7
tax		_			_		_	1.7	1.7
Net transfers to Former Parent	_	_		_	(2.0)		_	_	(2.0)
Reclassification of Former Parent investment to additional paid-in capital	_	_		(8.2)	8.2		_	_	_
Balance at December 31, 2023	_	\$ —	\$	(8.2)	\$ _	\$	(19.4)	\$ 2.9	\$ (24.7)
As Restated									
Balance at December 31, 2022	_	_		_	3,614.8		_	(274.8)	3,340.0
Net income (loss)	_	_		_	43.3		(68.5)	_	(25.2)
Other comprehensive income, net of tax	_	_		_	_		_	59.3	59.3
Special payment to Former Parent	_	_		_	(1,595.0)		_	_	(1,595.0)
Net transfers to Former Parent	_	_		_	(91.7)		_	_	(91.7)
Reclassification of Former Parent investment to additional paid-in	_	_		1,971.4	(1,971.4)		_	_	_
capital Issuance of common stock	88.8	0.1		_	_		_	_	0.1
Stock compensation	_	_		26.6					26.6
Balance at December 31, 2023	88.8	\$ 0.1	\$	1,998.0	\$ _	\$	(68.5)	\$ (215.5)	\$ 1,714.1

NOTES TO CONSOLIDATED AND COMBINED FINANCIAL STATEMENTS

(in millions, except per share data)

COMBINED STATEMENT OF CHANGES IN EQUITY

	Commo	on Stock					
	Shares	Amounts	Additiona l Paid-in Capital	Former Parent Investment	Accumulated Deficit	Accumulated Other Comprehensive	Total Equity
Previously reported							
Balance at December 31, 2021	_	\$	\$	\$ 3,409.0	\$ —	\$ (148.4)	\$ 3,260.6
Net income	_	_	_	192.9	_	_	192.9
Other comprehensive loss, net of tax	_	_	_	_	_	(127.6)	(127.6)
Net transfers from Former Parent	_	_	_	16.7	_	_	16.7
Balance at December 31, 2022	_	_	_	3,618.6		(276.0)	3,342.6
Adjustments							
Balance at December 31, 2021	_	_	_	0.5	_	0.3	0.8
Net income	_	_	_	(6.7)	_	_	(6.7)
Other comprehensive loss, net of tax	_	_	_	_	_	0.9	0.9
Net transfers from Former Parent	_	_	_	2.4	_	_	2.4
Balance at December 31, 2022	_	_	_	(3.8)		1.2	(2.6)
As Restated							
Balance at December 31, 2021	_	_	_	3,409.5	_	(148.1)	3,261.4
Net income	_	_	_	186.2	_	_	186.2
Other comprehensive loss, net of tax	_	_	_	_	_	(126.7)	(126.7)
Net transfers from Former Parent	_	_	_	19.1	_	_	19.1
Balance at December 31, 2022	_	\$	\$	\$ 3,614.8	\$	\$ (274.8)	\$ 3,340.0

NOTES TO CONSOLIDATED AND COMBINED FINANCIAL STATEMENTS

(in millions, except per share data)

CONSOLIDATED AND COMBINED STATEMENT OF CASH FLOWS

	Year Ended December 31, 2023			
	As Previously Reported	Adjustments	As Restated	
CASH FLOWS FROM OPERATING ACTIVITIES:				
Net loss	\$ (3.4)	\$ (21.8)	\$ (25.2)	
Adjustments to reconcile net earnings to net cash provided by operating activities:				
Depreciation and amortization	96.4	1.6	98.0	
Stock compensation	42.7	_	42.7	
Operating lease right-of-use asset expense	27.4	_	27.4	
Goodwill and other asset impairments	_	13.4	13.4	
Deferred income taxes	(40.5)	(1.1)	(41.6)	
Other, net	(1.0)	_	(1.0)	
Change in assets and liabilities (net of effects of acquisitions):				
Increase in accounts receivable and unbilled services, net	(28.8)	3.2	(25.6)	
Increase in prepaid expenses and other	(2.0)	(1.4)	(3.4)	
Increase in accounts payable	51.1	4.2	55.3	
Decrease in deferred revenue	(3.4)	1.2	(2.2)	
Increase in accrued expenses and other	28.9	1.7	30.6	
Net cash provided by operating activities	167.4	1.0	168.4	
CASH FLOWS FROM INVESTING ACTIVITIES:				
Capital expenditures	(40.3)	_	(40.3)	
Proceeds from sale of assets	8.5		8.5	
Net cash used for investing activities	(31.8)		(31.8)	
CASH FLOWS FROM FINANCING ACTIVITIES:				
Proceeds from revolving credit facilities	164.0	_	164.0	
Payments on revolving credit facilities	(164.0)	_	(164.0)	
Proceeds from term loans	1,061.4	_	1,061.4	
Proceeds from issuance of senior notes	570.0	_	570.0	
Debt issuance costs	(26.4)	_	(26.4)	
Principal payments of long-term debt	(15.4)	_	(15.4)	
Special payment to Former Parent	(1,595.0)	_	(1,595.0)	
Net transfers to Former Parent	(133.6)	(1.8)	(135.4)	
Net cash provided by financing activities	(139.0)	(1.8)	(140.8)	
Effect of exchange rate changes on cash and cash equivalents		2.4	2.4	
Net change in cash and cash equivalents	(3.4)	1.6	(1.8)	
Cash and cash equivalents at beginning of period	112.0	(1.6)	110.4	
Cash and cash equivalents at end of period	\$ 108.6	<u> </u>	\$ 108.6	

The cash flows related to discontinued operations have not been segregated and are included in the adjusted and restated statements of cash flows included above.

Voor Ended December 21, 2022

NOTES TO CONSOLIDATED AND COMBINED FINANCIAL STATEMENTS

(in millions, except per share data)

COMBINED STATEMENT OF CASH FLOWS

	Year Ended December 31, 2022			
		Previously eported	Adjustments	As Restated
CASH FLOWS FROM OPERATING ACTIVITIES:				
Net income	\$	192.9	\$ (6.7)	\$ 186.2
Adjustments to reconcile net earnings to net cash provided by operating activities:				
Depreciation and amortization		92.7	0.9	93.6
Stock compensation		25.4	_	25.4
Operating lease right-of-use asset expense		24.9	_	24.9
Goodwill and other asset impairments		9.8	_	9.8
Deferred income taxes		(16.5)	_	(16.5)
Other, net		4.1	_	4.1
Change in assets and liabilities (net of effects of acquisitions):				
Increase in accounts receivable and unbilled services, net		(105.0)	_	(105.0)
(Increase) decrease in prepaid expenses and other		(12.2)	3.1	(9.1)
Increase (decrease) in accounts payable		22.4	2.4	24.8
Increase (decrease) in deferred revenue		(32.5)	2.4	(30.1)
Increase (decrease) in accrued expenses and other		(118.5)	(6.9)	(125.4)
Net cash (used for) provided by operating activities		87.5	(4.8)	82.7
CASH FLOWS FROM INVESTING ACTIVITIES:				
Capital expenditures		(54.4)	_	(54.4)
Proceeds from sale of assets		0.4		0.4
Net cash used for investing activities		(54.0)		(54.0)
CASH FLOWS FROM FINANCING ACTIVITIES:				
Net transfers to Former Parent		(8.7)	2.4	(6.3)
Net cash used for financing activities		(8.7)	2.4	(6.3)
Effect of exchange rate changes on cash and cash equivalents		(7.4)	0.8	(6.6)
Net change in cash and cash equivalents		17.4	(1.6)	15.8
Cash and cash equivalents at beginning of period		94.6		94.6
Cash and cash equivalents at end of period	\$	112.0	\$ (1.6)	\$ 110.4

The cash flows related to discontinued operations have not been segregated and are included in the adjusted and restated statements of cash flows included above.

23. SUBSEQUENT EVENTS

Credit Agreement Amendment

On February 28, 2025, the Company entered into an amendment (the ",Second Credit Amendment") to modify a financial covenant to provide the Company with additional flexibility under the Company's credit agreement dated as of June 30, 2023 and as amended on May 3, 2024 (the "Existing Credit Agreement"), by and among the Company, certain subsidiaries of the Company and Goldman Sachs Bank USA (as administrative agent and collateral agent), governing the Company's existing senior credit facility.

The Second Credit Amendment increased the Company's maximum quarterly Total Leverage Ratio (as defined in the Existing Credit Agreement) from 5.30:1.00 to 6.00:1.00 for the fiscal quarters ending on September 30, 2025 through June 30, 2026, decreasing to 5.75:1.00 for the fiscal quarter ending on September 30, 2026, further decreasing to 5.50:1.00 for the fiscal quarter ending on December 31, 2026, and reverting to 5.30:1.00 thereafter.

(in millions, except per share data)

In consideration of this adjustment, the Company paid a fee to consenting lenders and has agreed during the covenant adjustment period to certain additional limitations with respect to investments, restricted payments and liens.

ITEM 9. CHANGES IN AND DISAGREEMENTS WITH ACCOUNTANTS ON ACCOUNTING AND FINANCIAL DISCLOSURES

None.

ITEM 9A. CONTROLS AND PROCEDURES

Conclusion Regarding the Effectiveness of Disclosure Controls and Procedures

Disclosure controls and procedures (as that term is defined in Rules 13a-15(e) and 15d-15(e) under the Securities Exchange Act of 1934, as amended (the "Exchange Act")), are our controls and other procedures that are designed to ensure that information required to be disclosed by us in our reports that we file or submit under the Exchange Act is recorded, processed, summarized and reported within the time periods specified in the SEC's rules and forms, and that such information is accumulated and communicated to our management, including our principal executive officer and principal financial officer, as appropriate to allow timely decisions regarding required disclosure. Internal controls over financial reporting, no matter how well designed, have inherent limitations, including the possibility of human error and the override of controls. Therefore, even those systems determined to be effective can provide only "reasonable assurance" with respect to the reliability of financial reporting and financial statement preparation and presentation. Further, because of changes in conditions, the effectiveness of our internal controls may vary over time.

Our management, with the participation of our chief executive officer and chief financial officer, evaluated the effectiveness of our disclosure controls and procedures as of the end of the period covered by this report. Based on that evaluation, our chief executive officer and chief financial officer concluded that our disclosure controls and procedures as of December 31, 2024, the end of the period covered by this report, were effective to accomplish their objectives at the reasonable assurance level.

Management's Report on Internal Control Over Financial Reporting and Report of Independent Registered Public Accounting Firm

Management is responsible for establishing and maintaining adequate internal control over financial reporting, as defined in Rule 13a-15(f) under the Securities Act of 1934, as amended. Internal control over financial reporting is a process designed to provide reasonable assurance regarding the reliability of financial reporting and the preparation of financial statements for external purposes in accordance with generally accepted accounting principles. A company's internal control over financial reporting includes those policies and procedures that pertain to the maintenance of records that, in reasonable detail, accurately and fairly reflect the transactions and dispositions of the assets of the company; provide reasonable assurance that transactions are recorded as necessary to permit preparation of financial statements in accordance with generally accepted accounting principles, and that receipts and expenditures of the company are being made only in accordance with authorizations of management and directors of the company; and provide reasonable assurance regarding prevention or timely detection of unauthorized acquisition, use, or disposition of the company's assets that could have a material effect on the financial statements.

Because of its inherent limitations, internal control over financial reporting may not prevent or detect misstatements. Also, projections of any evaluation of effectiveness to future periods are subject to the risk that controls may become inadequate because of changes in conditions, or that the degree of compliance with the policies or procedures may deteriorate.

In connection with the preparation and filing of this Annual Report on Form 10-K, our management, including our chief executive officer and our chief financial officer, conducted an evaluation of the effectiveness of our

internal control over financial reporting as of December 31, 2024. Management conducted this assessment of the effectiveness of internal control over financial reporting based on the criteria established in Internal Control-Integrated Framework issued by the Committee of Sponsoring Organizations of the Treadway Commission (2013 framework). Based on this evaluation, management concluded that our internal control over financial reporting was effective as of December 31, 2024, based on the specified criteria.

Deloitte and Touche LLP, an independent registered public accounting firm, who audited and reported on the consolidated and combined financial statements of the Company included in this Annual Report, also audited the effectiveness of the Company's internal control over financial reporting as of December 31, 2024, as stated in its report, which is included herein immediately preceding the Company's audited consolidated and combined financial statements. See "Report of Independent Registered Public Accounting Firm" which is included in Part II, Item 8 of this Annual Report on Form 10-K.

Changes in Internal Control Over Financial Reporting

There have been no changes in our internal control over financial reporting that occurred during the quarter ended December 31, 2024 that have materially affected, or are reasonably likely to materially affect, our internal control over financial reporting, except as noted below regarding the remediation of previously reported material weaknesses.

Remediation of Previously Reported Material Weaknesses in Internal Control over Financial Reporting

A material weakness is a deficiency, or combination of deficiencies, in internal control over financial reporting, such that there is a reasonable possibility that a material misstatement of the annual or interim financial statements will not be prevented or detected on a timely basis.

As initially reported in our Form 10-Q for the quarter ended March 31, 2024, as filed with the SEC on May 24, 2024, management identified material weaknesses in our internal controls over financial reporting as of March 31, 2024, related to not having sufficient resources which in turn led to an inability to effectively perform certain control activities and fulfill internal control and accounting responsibilities. Management has devoted substantial resources to the implementation of remediation efforts, as described most recently in the Company's Quarterly Report on Form 10-Q for the quarter ended September 30, 2024, including enhancing existing controls. During the fourth quarter of 2024, the Company successfully completed the testing and evaluation necessary for our chief executive officer and chief financial officer to conclude that, as of December 31, 2024, the previously identified material weaknesses have been remediated and that our controls and procedures were effective.

ITEM 9B. OTHER INFORMATION

Credit Agreement Amendment

On February 28, 2025, the Company entered into an amendment (the "Second Credit Amendment") to modify a financial covenant to provide the Company with additional flexibility under the Company's credit agreement dated as of June 30, 2023 and as amended on May 3, 2024 (the "Existing Credit Agreement"), by and among the Company, certain subsidiaries of the Company and Goldman Sachs Bank USA (as administrative agent and collateral agent), governing the Company's existing senior credit facility. A copy of the Existing Credit Agreement was filed as an exhibit to our Current Report on Form 8-K filed with the SEC on June 30, 2023, and a copy of the first amendment to the Existing Credit Amendment was filed as an exhibit to our Current Report on Form 8-K filed with the SEC on May 9, 2024.

The Second Credit Amendment increased the Company's maximum quarterly Total Leverage Ratio (as defined in the Existing Credit Agreement) from 5.30:1.00 to 6.00:1.00 for the fiscal quarters ending on September 30, 2025 through June 30, 2026, decreasing to 5.75:1.00 for the fiscal quarter ending on September 30, 2026, further decreasing to 5.50:1.00 for the fiscal quarter ending on December 31, 2026, and reverting to 5.30:1.00 thereafter.

In consideration of this adjustment, the Company paid a fee to consenting lenders and has agreed during the covenant adjustment period to certain additional limitations with respect to investments, restricted payments and liens.

The foregoing description of the Second Credit Amendment does not purport to be complete and is qualified in its entirety by reference to the full text of such agreement, which is filed as an exhibit to this Annual Report on Form 10-K.

Bonus Plan

The Management Development and Compensation Committee ("MDCC") of the Board determined that to the extent Restricted Stock Units ("RSUs") are granted in lieu of cash incentive compensation achieved pursuant to the terms of the Fortrea Bonus Plan, then such RSUs shall have a vesting schedule whereby half of the RSUs will vest on the six-month anniversary and the other half on the eighteen-month anniversary of the grant date.

ITEM 9C. DISCLOSURE REGARDING FOREIGN JURISDICTION THAT PREVENT INSPECTIONS None.

PART III

ITEM 10. DIRECTORS, EXECUTIVE OFFICERS AND CORPORATE GOVERNANCE

The information required by this item will be included in the definitive proxy statement of Fortrea related to its 2025 annual meeting of stockholders to be filed no later than 120 days after December 31, 2024 (the "Proxy Statement").

ITEM 11. EXECUTIVE COMPENSATION

The information required by this Item will be included in the 2025 Proxy Statement under the sections captioned "2024 Director Compensation," "Compensation Discussion and Analysis," "Executive Compensation," "Compensation Committee Interlocks and Insider Participation" and "Report of Compensation Committee," and is incorporated herein by reference thereto.

ITEM 12. SECURITY OWNERSHIP OF CERTAIN BENEFICIAL OWNERS AND MANAGEMENT

The information required by this Item will be included in the 2025 Proxy Statement under the sections captioned "Security Ownership of Certain Beneficial Owners and Management" and "Equity Compensation Plan Information" and is incorporated herein by reference thereto.

ITEM 13. CERTAIN RELATIONSHIPS AND RELATED TRANSACTIONS

The information required by this Item will be included in the 2025 Proxy Statement under the sections captioned "Certain Relationships and "Director Independence" and is incorporated herein by reference thereto.

ITEM 14. PRINCIPAL ACCOUNTING FEES AND SERVICES

The information required by this item will be included in the 2025 Proxy Statement under the sections captioned "Independent Registered Public Accounting Firm Fees and Other Matters" and "Audit Committee Pre-Approval Policy and Procedures" and is incorporated herein by reference thereto.

PART IV

ITEM 15. EXHIBITS, FINANCIAL STATEMENT SCHEDULES

Item 15(a)(1) and (2) Financial Statements and Schedules

See "Index to Consolidated Financial Statements and Financial Statements Schedules" at Pat II, Item 8 to this Annual Report on Form 10-K. Other financial statement schedules have not been included because they are not applicable or the information is included in the financial statements or notes thereto.

Item 15(a)(3) and Item 15(b) Exhibits

			INCORPORATED BY REFERENCE			
EXHIBIT NO.	DESCRIPTION	Filed Herewith	FORM	File No.	Exhibit	Filing Date
2.1	Separation and Distribution Agreement, dated June 29, 2023, by and between Laboratory Corporation of America		8-K	001- 41704	2.1	3-Jul-23
<u>3.1</u>	Amended and Restated Certificate of Incorporation of Fortrea Holdings Inc.		8-K	001- 41704	3.1	3-Jul-23
<u>3.2</u>	Amended and Restated By-Laws of Fortrea Holdings Inc.		8-K	001- 41704	3.2	3-Jul-23
4.1	Indenture, dated June 27, 2023, among Fortrea Holdings Inc., as issuer, U.S. Bank Trust Company, National Association, as trustee and U.S. Bank Trust Company, National Association, as collateral agent, relating to Fortrea Holding Inc.'s 7.500% Senior Secured		8-K	001- 41704	4.1	30-Jun-23
4.2	Form of 7.500% Senior Secured Notes due 2030 (included in Exhibit 4.1).		8-K	001- 41704	4.2	30-Jun-23
4.3	Supplemental Indenture, dated June 30, 2023, among Fortrea Holdings Inc., as issuer, the Initial Subsidiary Guarantors (as defined in the Indenture), as guarantors, U.S. Bank Trust Company, National Association, as trustee and U.S. Bank Trust Company, National Association, as collateral agent, relating to Fortrea Holding Inc.'s 7.500% Senior		8-K	001- 41704	4.1	3-Jul-23
4.4	Description of securities.		10-K	001-	4.4	13-Mar-24

<u>10.1</u>	Credit Agreement, dated June 30, 2023, among Fortrea Holdings Inc., as the Parent Borrower, Fortrea UK Holdings Limited, as the Initial English Borrower, certain Subsidiaries (as defined in the Credit Agreement) of the Parent Borrower party thereto pursuant to Section 1.15 of the Credit Agreement, Goldman Sachs Bank USA, as Agent for the several financial institutions from time to time party thereto (collectively, the "Lenders" and individually each a "Lender") and other Secured Parties (as defined in the Credit Agreement) and for itself as a Lender (including as Swingline Lender (as defined in the Credit Agreement)) and as an L/C Issuer (as defined in the Credit Agreement))	8-K	001- 41704	10.1	30-Jun-23
10.2	Amendment No. 1 to Credit Agreement, dated as of May 3, 2024, among Fortrea Holdings Inc., as the Parent Borrower, Fortrea UK Holdings Limited, as the Initial English Borrower, certain Subsidiaries (as defined in the Credit Agreement) of the Parent Borrower party thereto pursuant to Section 1.15 of the Credit Agreement, Goldman Sachs Bank USA, as Agent for the several financial institutions from time to time party thereto (collectively, the "Lenders" and individually each a "Lender") and other Secured Parties (as defined in the Credit Agreement) and for itself as a Lender (as defined in the	10-Q	001- 41704	10.3	12-Aug-24
10.3	Receivables Purchase Agreement, dated as of May 6, 2024, among Fortrea Receivables LLC, Fortrea Inc., PNC Bank, National Association, PNC Capital Markets LLC and the purchasers	10-Q	001- 41704	10.1	12-Aug-24
10.4	Sale and Contribution Agreement, dated as of May 6, 2024, among Fortrea Inc., as Originator and Servicer, and Fortrea Receivables LLC as Ruyer	10-Q	001- 41704	10.2	12-Aug-24
10.5	Tax Matters Agreement, dated June 29, 2023, by and between Laboratory Corporation of America Holdings and Fortrea Holdings Inc.	8-K	001- 41704	10.1	3-Jul-23
10.6	Employee Matters Agreement, dated June 29, 2023, by and between Laboratory Corporation of America Holdings and Fortrea Holdings Inc.	8-K	001- 41704	10.2	3-Jul-23
<u>10.7</u>	Transition Services Agreement, dated June 29, 2023, by and between Laboratory Corporation of America Holdings and Fortrea Holdings Inc	8-K	001- 41704	10.3	3-Jul-23

10.8	Clinical Development and Laboratory Services Agreement, dated May 1, 2023, by and between Laboratory Corporation of America Holdings and Fortrea	10-12B/A	001- 41704	10.4	2-Jun-23
10.9	Fortrea Holdings Inc. 2023 Omnibus Incentive Plan.*	8-K	001- 41704	10.4	3-Jul-23
10.10	Fortrea Holdings Inc. Employee Stock Purchase Plan.*	8-K	001- 41704	10.5	3-Jul-23
10.11	Form of Option Agreement.*	8-K	001-	10.6	3-Jul-23
10.12	Executive Employment Agreement by and between Thomas H. Pike and Laboratory Corporation of America dated January 4, 2023 *	10-12B/A	001- 41704	10.5	2-Jun-23
10.13	Restricted Stock Unit Award Agreement dated August 17, 2023 between Fortrea Holdings Inc. and Thomas Pike.*	8-K	001- 41704	10.1	21-Aug-23
10.14	First Amendment dated September 13, 2024 to the Restricted Stock Unit Award Agreement dated August 17, 2023 between Fortrea Holdings Inc. and Thomas Piles *	10-Q	001- 41704	10.3	8-Nov-24
<u>10.15</u>	Non-Qualified Option Agreement dated August 17, 2023 between Fortrea Holdings Inc. and Thomas Pike*	8-K	001- 41704	10.2	21-Aug-23
<u>10.16</u>	Master Senior Executive Severance Plan.*	10-12B	001- 41704	10.6	15-May-23
10.17	Fortrea Inc. Nonqualified Deferred Compensation Plan.*	10-12B/A	001- 41704	10.9	2-Jun-23
10.18	Letter Agreement, dated May 21, 2023, by and between Laboratory Corporation of America Holdings and Jill McConnell *	10-K	001- 41704	10.16	13-Mar-24
10.19	Letter Agreement, dated May 21, 2023, by and between Laboratory Corporation of America Holdings and Mark Morais.*	10-K	001- 41704	10.17	13-Mar-24
10.20	Retention Bonus Agreement, dated May 21, 2023 by and between Laboratory Corporation of America Holdings and Lill McConnell *	10-K	001- 41704	10.18	13-Mar-24
10.21	Retention Bonus Agreement, dated May 21, 2023, by and between Laboratory Corporation of America Holdings and Mark Morais *	10-K	001- 41704	10.19	13-Mar-24
10.22	Non-Employee Director Compensation Policy.*	10-K	001- 41704	10.20	13-Mar-24
10.23	Form of Non-Employee Director Restricted Stock Unit Agreement.*	10-K	001- 41704	10.21	13-Mar-24
10.24	Form of Performance Share Award Agreement.*	10-Q	001- 41704	10.2	8-Nov-24
10.25	Form of Restricted Stock Unit Award.*	10-Q	001-	10.1	8-Nov-24

10.26	Amendment No. 2 to Credit Agreement, dated as of February 28, 2025, among Fortrea Holdings Inc., as the Parent Borrower, Fortrea UK Holdings Limited, as the Initial English Borrower, certain Subsidiaries (as defined in the Credit Agreement) of the Parent Borrower party thereto pursuant to Section 1.15 of the Credit Agreement, Goldman Sachs Bank USA, as Agent for the several financial institutions from time to time party thereto (collectively, the "Lenders" and individually each a "Lender") and other Secured Parties (as defined in the Credit Agreement) and for itself as a Lender (including as Swingline Lender (as defined in the	X				
10.27	Agreement dated as of February 21, 2025 by and among Fortrea Holdings Inc. and Starboard Value LP and certain of its affiliated entities and natural persons named therein		8-K	001- 41704	10.1	21-Feb-25
<u>19</u>	Fortrea Insider Trading Policy.		10-K	001-	19	13-Mar-24
<u>21</u>	List of Subsidiaries of the Company.	X				
23.1	Consent of Deloitte & Touche, an	X				
	independent registered accounting firm					
31.1	Certification of Chief Executive Officer pursuant to Exchange Act Rules 13a- 14(a) and 15d-14(a), as adopted pursuant to Section 302 of the Sarbanes-	X				
31.2	Certification of Chief Financial Officer pursuant to Exchange Act Rules 13a- 14(a) and 15d-14(a), as adopted pursuant to Section 302 of the Sarbanes-	X				
32.1	Certification of Chief Executive Officer pursuant to 18 U.S.C. Section 1350, as adopted pursuant to Section 906 of the Sarbanes-Oyley Act of 2002	X				
32.2	Certification of Chief Financial Officer pursuant to 18 U.S.C. Section 1350, as adopted pursuant to Section 906 of the Sarbanes-Oxley Act of 2002	X				
<u>97</u>	Policy Relating to Recovery of Erroneously Awarded Compensation.		10-K	001- 41704	97	13-Mar-24
101.INS	Inline XBRL Instance Document - the instance document does not appear in the Interactive Data File because its XBRL tags are embedded within the	X				
101.SCH	Inline XBRL Taxonomy Extension Schema Document.	X				
101.CAL	Inline XBRL Taxonomy Extension Calculation Linkbase Document.	X				

101.DEF	Inline XBRL Taxonomy Extension	X
	Definition Document.	
101.LAB	Inline XBRL Taxonomy Extension	X
	Label Linkbase Document.	
101.PRE	Inline XBRL Taxonomy Extension	X
	Presentation Linkbase Document.	
104	Cover Page Interactive Data File - the	X
	cover page XBRL tags are embedded	
	within the Inline XBRL Instance	
ψ T 1° ,	document included in Exhibit 101	
* Indicates i	nanagement contract or compensatory plan.	

ITEM 16. FORM 10-K SUMMARY

None.

SIGNATURES

Pursuant to the requirements of Section 13 or 15(d) of the Securities Exchange Act of 1934, the registrant has duly caused this report to be signed on its behalf by the undersigned, thereunto duly authorized.

FORTREA HOLDINGS INC.

(Registrant)

By: /s/JILL McCONNELL

Name: Jill McConnell Chief Financial Officer

(On behalf of the Registrant and as Chief

Financial Officer)

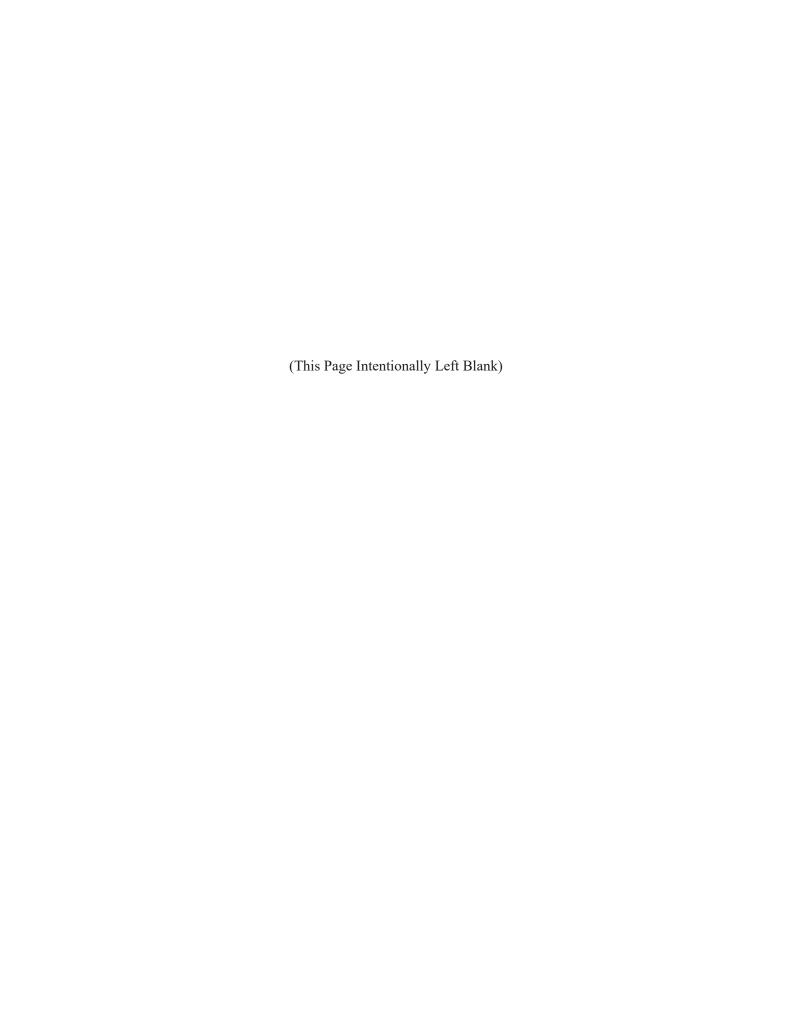
Date: March 3, 2025

POWER OF ATTORNEY

KNOW ALL PERSONS BY THESE PRESENT that the undersigned officers and directors of Fortrea Holdings Inc. do hereby constitute and appoint Thomas Pike and Jill McConnell, and each of them, as his or her true and lawful attorneys-in-fact and agents, with full power of substitution and resubstitution, for him or her and in his or her name, place and stead, in any and all capacities, to sign any and all amendments to this Annual Report on Form 10-K, and to file the same, with all exhibits thereto, and other documents in connection therewith, with the Securities and Exchange Commission, granting unto said attorneys-in-fact and agents, and each of them, full power and authority to do and perform each and every act and thing requisite and necessary to be done in connection therewith, as fully to all intents and purposes as he or she might or could do in person, hereby ratifying and confirming that all said attorneys-in-fact and agents, or any of them or their or his or her substitute or substitutes, may lawfully do or cause to be done by virtue hereof.

Pursuant to the requirements of the Securities Exchange Act of 1934, as amended, this report has been signed below by the following persons on behalf of the registrant in the capacities and on the dates indicated.

Signature	Capacity	Date		
/s/ THOMAS PIKE	President, Chief Executive Officer,	March 3, 2025		
Thomas Pike	Chairman of the Board and Director (Principal Executive Officer)			
/s/ JILL McCONNELL	Chief Financial Officer	March 3, 2025		
Jill McConnell	(Principal Financial Officer)			
/s/ ROBERT PARKS	Chief Accounting Officer	March 3, 2025		
Robert Parks	(Principal Accounting Officer)			
/s/ PETER M. NEUPERT	Director	March 3, 2025		
Peter M. Neupert				
/s/ EDWARD PESICKA	Director	March 3, 2025		
Edward Pesicka				
/s/ AMRIT RAY, M.D.	Director	March 3, 2025		
Amrit Ray, M.D.				
/s/ MACHELLE SANDERS	Director	March 3, 2025		
Machelle Sanders	_			
/s/ DAVID SMITH	Director	March 3, 2025		
David Smith	_			



CERTIFICATION OF PERIODIC REPORT UNDER SECTION 302 OF THE SARBANES-OXLEY ACT OF 2002

I, Thomas Pike, certify that:

Date: March 3, 2025

- 1. I have reviewed this Annual Report on Form 10-K of Fortrea Holdings Inc. (the "registrant");
- 2. Based on my knowledge, this report does not contain any untrue statement of a material fact or omit to state a material fact necessary to make the statements made, in light of the circumstances under which such statements were made, not misleading with respect to the period covered by this report;
- 3. Based on my knowledge, the financial statements, and other financial information included in this report, fairly present in all material respects the financial condition, results of operations and cash flows of the registrant as of, and for, the periods presented in this report;
- 4. The registrant's other certifying officer and I are responsible for establishing and maintaining disclosure controls and procedures (as defined in Exchange Act Rules 13a-15(e) and 15d-15(e)) and internal control over financial reporting (as defined in Exchange Act Rules 13a-15(f) and 15d-15(f)) for the registrant and have:
 - (a) Designed such disclosure controls and procedures, or caused such disclosure controls and procedures to be designed under our supervision, to ensure that material information relating to the registrant, including its consolidated subsidiaries, is made known to us by others within those entities, particularly during the period in which this report is being prepared;
 - (b) Designed such internal control over financial reporting, or caused such internal control over financial reporting to be designed under our supervision, to provide reasonable assurance regarding the reliability of financial reporting and the preparation of financial statements for external purposes in accordance with generally accepted accounting principles;
 - (c) Evaluated the effectiveness of the registrant's disclosure controls and procedures and presented in this report our conclusions about the effectiveness of the disclosure controls and procedures, as of the end of the period covered by this report based on such evaluation; and
 - (d) Disclosed in this report any change in the registrant's internal control over financial reporting that occurred during the registrant's most recent fiscal quarter (the registrant's fourth fiscal quarter in the case of an annual report) that has materially affected, or is reasonably likely to materially affect, the registrant's internal control over financial reporting; and
- 5. The registrant's other certifying officer and I have disclosed, based on our most recent evaluation of internal control over financial reporting, to the registrant's auditors and the audit committee of the registrant's board of directors (or persons performing the equivalent functions):
 - (a) All significant deficiencies and material weaknesses in the design or operation of internal control over financial reporting which are reasonably likely to adversely affect the registrant's ability to record, process, summarize and report financial information; and
 - (b) Any fraud, whether or not material, that involves management or other employees who have a significant role in the registrant's internal control over financial reporting.

/s/ Thomas Pike

Thomas Pike

President and Chief Executive Officer (Principal Executive Officer)

CERTIFICATION OF PERIODIC REPORT UNDER SECTION 302 OF THE SARBANES-OXLEY ACT OF 2002

I, Jill McConnell, certify that:

Date: March 3, 2025

- 1. I have reviewed this Annual Report on Form 10-K of Fortrea Holdings Inc. (the "registrant");
- 2. Based on my knowledge, this report does not contain any untrue statement of a material fact or omit to state a material fact necessary to make the statements made, in light of the circumstances under which such statements were made, not misleading with respect to the period covered by this report;
- 3. Based on my knowledge, the financial statements, and other financial information included in this report, fairly present in all material respects the financial condition, results of operations and cash flows of the registrant as of, and for, the periods presented in this report;
- 4. The registrant's other certifying officer and I are responsible for establishing and maintaining disclosure controls and procedures (as defined in Exchange Act Rules 13a-15(e) and 15d-15(e)) and internal control over financial reporting (as defined in Exchange Act Rules 13a-15(f) and 15d-15(f)) for the registrant and have:
 - (a) Designed such disclosure controls and procedures, or caused such disclosure controls and procedures to be designed under our supervision, to ensure that material information relating to the registrant, including its consolidated subsidiaries, is made known to us by others within those entities, particularly during the period in which this report is being prepared;
 - (b) Designed such internal control over financial reporting, or caused such internal control over financial reporting to be designed under our supervision, to provide reasonable assurance regarding the reliability of financial reporting and the preparation of financial statements for external purposes in accordance with generally accepted accounting principles;
 - (c) Evaluated the effectiveness of the registrant's disclosure controls and procedures and presented in this report our conclusions about the effectiveness of the disclosure controls and procedures, as of the end of the period covered by this report based on such evaluation; and
 - (d) Disclosed in this report any change in the registrant's internal control over financial reporting that occurred during the registrant's most recent fiscal quarter (the registrant's fourth fiscal quarter in the case of an annual report) that has materially affected, or is reasonably likely to materially affect, the registrant's internal control over financial reporting; and
- 5. The registrant's other certifying officer and I have disclosed, based on our most recent evaluation of internal control over financial reporting, to the registrant's auditors and the audit committee of the registrant's board of directors (or persons performing the equivalent functions):
 - (a) All significant deficiencies and material weaknesses in the design or operation of internal control over financial reporting which are reasonably likely to adversely affect the registrant's ability to record, process, summarize and report financial information; and
 - (b) Any fraud, whether or not material, that involves management or other employees who have a significant role in the registrant's internal control over financial reporting.

/s/ Jill McConnell

Jill McConnell

Chief Financial Officer

(Principal Financial Officer)

CERTIFICATION PURSUANT TO 18 U.S.C. SECTION 1350 AS ADOPTED PURSUANT TO SECTION 906 OF THE SARBANES-OXLEY ACT OF 2002

I, Thomas Pike, Chief Executive Officer of Fortrea Holdings Inc. (the "Company"), do hereby certify, pursuant to 18 U.S.C. Section 1350, as adopted pursuant to Section 906 of the Sarbanes-Oxley Act of 2002, that to the best of my knowledge:

- (1) the Annual Report on Form 10-K of the Company for the year ended December 31, 2024 (the "Report") fully complies with the requirements of Section 13(a) or 15(d) of the Securities Exchange Act of 1934; and
- (2) the information contained in the Report fairly presents, in all material respects, the financial condition and results of operations of the Company for the periods presented therein.

Date: March 3, 2025

/s/ Thomas Pike

Thomas Pike

President and Chief Executive Officer (Principal Executive Officer)

CERTIFICATION PURSUANT TO 18 U.S.C. SECTION 1350 AS ADOPTED PURSUANT TO SECTION 906 OF THE SARBANES-OXLEY ACT OF 2002

I, Jill McConnell, Chief Financial Officer of Fortrea Holdings Inc. (the "Company"), do hereby certify, pursuant to 18 U.S.C. Section 1350, as adopted pursuant to Section 906 of the Sarbanes-Oxley Act of 2002, that to the best of my knowledge:

- (1) the Annual Report on Form 10-K of the Company for the year ended December 31, 2024 (the "Report") fully complies with the requirements of Section 13(a) or 15(d) of the Securities Exchange Act of 1934; and
- (2) the information contained in the Report fairly presents, in all material respects, the financial condition and results of operations of the Company for the periods presented therein.


Date: March 3, 2025


/s/ Jill McConnell

Jill McConnell

Chief Financial Officer

(Principal Financial Officer)





Board of Directors

Thomas Pike, Chairman, President, Chief Executive Officer of Fortrea Peter M. Neupert, Lead Independent Director of Fortrea Edward Pesicka, President and Chief Executive Officer of Owens & Minor, Inc. Dr. Amrit Ray, Physician Researcher and Advisor to Life Sciences Companies

Erin L. Russell, Board Member

Machelle Sanders, Former North Carolina Secretary of Commerce, Board Member

David Smith, Retired, formerly EVP and Chief Financial Officer for Charles River Laboratories International, Inc.

Executive Officers

Thomas Pike, President, Chief Executive Officer
Jill McConnell, Chief Financial Officer
Mark Morais, Chief Operating Officer, President of Clinical Services

CORPORATE INFORMATION

Headquarters:

8 Moore Drive Durham, North Carolina 27709 T: (877) 495-0816 www.fortrea.com

Stock Exchange:

The Nasdaq Stock Market LLC Ticker symbol: FTRE

Transfer Agent:

Equiniti Trust Company, LLC (formerly American Stock Transfer & Trust Company, LLC) www.equiniti.com

Independent Registered Public Accounting Firm:

Deloitte & Touche LLP 150 Fayetteville Street Suite 1000 Raleigh, North Carolina 27601

Investor Relations & Media:

Hima Inguva (Investors) (877) 495-0816 Investors@fortrea.com

Sue Zaranek (Media) Kate Dillon (Media) Media@fortrea.com https://ir.fortrea.com/

INFORMATION REQUEST

A copy of Fortrea's Annual Report on Form 10-K for the fiscal year ended December 31, 2024, including financial statements and schedules thereto but not including exhibits, as filed with the SEC, will be sent to any stockholder of record on April 17, 2025 without charge upon written request addressed to:

Fortrea Holdings Inc. Attention: Corporate Secretary 8 Moore Drive Durham, North Carolina 27709

A reasonable fee will be charged for copies of exhibits. You also may access our Annual Report on Form 10-K for the year ended December 31, 2024 at www.fortrea.com.



8 Moore Drive Durham, North Carolina 27709

©2024 Fortrea Inc. All rights reserved. Fortrea.com